



First documentation on herpetofauna diversity in Gunung Belumut Amenity Forest, Peninsular Malaysia: Implications for conservation in an Environmentally Sensitive Area (ESA)

Farah Farhana Ramli[‡], Kaviarasu Munian^{§,‡}, Nur Aina Amira Mahyudin[§], Nursyuhada Othman[‡], Hidayah Haris[‡], Nurfatiha Akmal Fawwazah Abdullah-Fauzi[‡], Nur Hartini Sariyati[‡], Mohd Lokman Ilham-Norhakim^{‡,|,¶}, Muhammad Abu Bakar Abdul-Latiff[‡]

‡ Environmental Management and Conservation Research Unit (eNCORe), Faculty of Applied Sciences and Technology, Universiti Tun Hussein Onn Malaysia (Pagoh Campus), 84600, Pagoh, Johor, Malaysia

§ Zoology Branch, Forest Biodiversity Division, Forest Research Institute Malaysia (FRIM), 52109, Kepong, Selangor, Malaysia

Kim Ichthyologist Centre, Kg Parit Samsu, Jalan Temenggong Ahmad, 84150, Parit Jawa, Muar, Johor, Malaysia

¶ Akim Fishes Enterprise, 81P Pesta 2, Kg Kenangan Tun Dr Ismail, 84000, Muar, Johor, Malaysia

Corresponding author: Kaviarasu Munian (<u>kaviarasu@frim.gov.my</u>), Muhammad Abu Bakar Abdul-Latiff (latiff@uthm.edu.my)

Academic editor: Chelmala Srinivasulu

Received: 22 Jun 2023 | Accepted: 07 Nov 2023 | Published: 09 Jan 2024

Citation: Ramli FF, Munian K, Mahyudin NAA, Othman N, Haris H, Abdullah-Fauzi NAF, Sariyati NH, Ilham-Norhakim ML, Abdul-Latiff MAB (2024) First documentation on herpetofauna diversity in Gunung Belumut Amenity Forest, Peninsular Malaysia: Implications for conservation in an Environmentally Sensitive Area (ESA). Biodiversity Data Journal 12: e108476. https://doi.org/10.3897/BDJ.12.e108476

Abstract

Malaysia is blessed with lush tropical rainforests that harbour an exceptional diversity of amphibians and reptiles. However, compared to other animal groups, amphibians and reptiles have received limited attention in research, despite their ecological significance. With amphibians and reptile species having been declining rapidly due to anthropogenic activities, there is a pressing need to conserve these species and their habitats. Environmentally Sensitive Areas (ESAs) are designated regions that are beneficial due to their critical role in providing essential ecosystem services and serving as repositories of biodiversity. Nonetheless, the classification of ESAs in Malaysia lacks biological elements

[©] Ramli F et al. This is an open access article distributed under the terms of the Creative Commons Attribution License (CC BY 4.0), which permits unrestricted use, distribution, and reproduction in any medium, provided the original author and source are credited.

and only focuses on physical attributes. To enhance the current ESA classification framework by integrating biological components, there is an urgent need to obtain information on diversity and habitat in Malaysia. Therefore, the objectives of this study were twofold: to determine the diversity of amphibians and reptiles in Gunung Belumut Amenity Forest and to conduct a comparative analysis between the herpetofauna assemblages in Gunung Belumut with other forest reserves in Peninsular Malaysia. The survey was carried out between March and June 2022, with additional sampling conducted in February 2023. The Visual Encounter Survey (VES) and pitfall trap methods were employed to survey the herpetofauna species, focusing on both aquatic and terrestrial habitats within the study area. A total of 210 individuals representing 38 species of herpetofauna were recorded, comprising 18 amphibian and 20 reptile species. Amongst the observed species, Limnonectes blythii was the most frequently encountered amphibian, with 59 individuals observed, while the dominant reptile species was Cyrtodactylus consobrinus, represented by eight individuals. This pioneering study serves as a vital baseline documentation of the amphibian and reptile assemblages in Gunung Belumut Amenity Forest. It provides valuable information for identifying extant herpetofauna species, including those of potential conservation concern or rarity. These findings contribute to ongoing conservation efforts dedicated to the preservation of herpetofauna within the region. By understanding the diversity and distribution patterns of amphibians and reptiles in Gunung Belumut, effective conservation strategies can be developed to protect these species and their habitats.

Keywords

Amphibia, reptile, protected area, species richness, biodiversity

Introduction

The tropical rainforest of Malavsia is one of the most complex and diverse forests in the world, not only in terms of species diversity, but also in terms of habitat and ecosystem diversity. Located nearest to the Equator, Malaysia is blessed with optimum sunlight and precipitation levels that can support its tropical rainforest (Zakaria et al. 2022). These warm and humid conditions provide an excellent environment for animals to flourish resulting in high species diversity. As one of the most biologically diverse nations in the world, the tropical forests in Malaysia are home to large populations of year-round active herpetofauna species (Nazir-Khan and Mohd 2007). Herpetofauna is a group of animals that includes amphibians and reptile species that play an effective role as a biological indicator and component in an ecosystem (Hammond et al. 2016). To date, there are approximately 242 species of amphibians and 567 species of reptiles documented throughout Malaysia including Peninsular Malaysia, Sabah and Sarawak (Convention Biological Diversity 2019). Between 2000 and 2021, findings on new species of herpetofauna within Malaysia have been rising, with at least 70 species being newly discovered (Chan et al. 2014, Matsui 2019, Quah et al. 2020, Chan et al. 2022, Grismer et al. 2022, Zijia et al. 2023). Such a scenario indicates that the diversity of herpetofauna in

Malaysia is still far from completion and emphasises the imperative future research on its biodiversity within the region.

Herpetofauna is an effective biological indicator that plays a vital role in the environment (Hammond et al. 2016). They also significantly contribute to the preservation of biodiversity at the intermediate level of the ecosystem food chain, acting as both predators of terrestrial and aquatic insects, as well as prey for fish, birds and mammals (Valencia et al. 2013, Cortés-Gomez AM et al. 2015). Furthermore, because of their short migration distance and limited ability to disperse due to their limited range of motion in comparison to other vertebrates, herpetofauna species are known to be vulnerable to habitat destruction and climate change (Hoffman and Sgro 2011).

According to Omran and Schwarz-Herion (2020), Malaysia has some of the highest deforestation rates in the world with logging concessions covering most of the country's remaining forest. A previous study conducted by Izam et al. (2019) showed that amphibian species richness and abundance began to decline, particularly when the logging activities were carried out to clear the forested area to make way for a reservoir area. Moreover, as a consequence of the rapid economic growth witnessed in recent decades, the forest cover in Peninsular Malaysia has experienced a significant decline. From its peak of 80% in 1940, the forest cover diminished to 60% in 1971 and, by the end of 2019, only 54.9% of the total land area of Malaysia was under forest cover (Aiken 1994, Ministry of Natural Resources, Environment, and Climate Change 2022). To protect its natural and cultural resources, Malaysia has employed an approach similar to the land-use-based strategies adopted globally, known as Environmentally Sensitive Areas (ESA).

ESA is an area that needs specialised management to protect habitats, wildlife, ecosystems, natural processes and scenic landscapes, as well as historical and cultural interests (Chen and O'Yang 2006). The implementation of ESAs is crucial for achieving a balance between biodiversity conservation and land-use planning, guided by the principles of sustainable development. However, the current classification of ESAs in Malaysia primarily focuses on physical attributes, such as slope gradients, elevations and risk levels, thereby potentially neglecting the biological aspects of the environment (Shahfiz et al. 2021). This evidence highlights the need for improvements to effectively fulfil the intended objectives of ESA classification. Enhancing the inclusion of biological and ecological components within the ESA classification requires the availability of essential data about species diversity, abundance, distribution patterns, species composition or assemblages and threat statuses (Munian et al. 2023). Unfortunately, such comprehensive biological information in Malaysia remains insufficient and it is crucial to acknowledge the pressing need for continuous documentation across various dimensions of the biological components. Therefore, the assessment of the current status of biological components including the herpetofauna diversity and also the level of information available, especially in Peninsular Malaysia, is vital in developing effective ESA classification to protect species and their habitats.

In order to initiate the inclusion of biological components into ESA, this study is aimed to document the diversity of the herpetofauna within the unexplored terrain of Gunung

Belumut Amenity Forest in Johor, making it the first documentation of herpetofauna diversity in this specific locale. Besides that, we intended to compare the herpetofauna assemblage found in Gunung Belumut with other forest reserves representing different ecoregions in the east and west coasts (northern region and southern region) of Peninsular Malaysia. By acquiring valuable data through this study, relevant authorities and stakeholders can be equipped with essential information to come up with appropriate measures aimed at enhancing the habitat conditions necessary for conserving the diverse array of herpetofauna species in Gunung Belumut Amenity Forest and other similar habitats.

Material and methods

Study Area

Gunung Belumut situated at coordinates N 2°3'56.016", E 103°31'41.138" (Fig. 1). Gunung Belumut stands as an isolated mountain, characterised by an elevation of 1010 m above sea level and having the third highest peak in Johor (Fig. 1). Positioned approximately 30 km away from the closest town, Kluang, this mountain is encompassed within Kluang Forest Reserve, specifically representing a hill dipterocarp forest. The surrounding area of Gunung Belumut comprises the Felda Ulu Dengar region, which is primarily characterised by expansive oil palm plantations. Over the years, various studies focusing on biodiversity have been carried out within the realm of Gunung Belumut, encompassing studies of the diversity of beetles (Abdullah et al. 2012), freshwater fish (Chow et al. 2016), macroinvertebrates (Eh-Rak et al. 2010, Zakaria 2019) and butterflies (Rahman and Mohamed 2020).

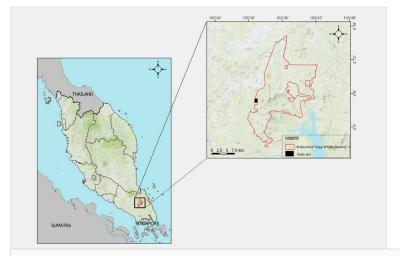


Figure 1. doi

The location of Gunung Belumut Forest Amenity, Peninsular Malaysia. The black square indicates the study plot.

Herpetofauna Sampling and Collection

The survey was carried out on six separate occasions spanning from March to June 2022 with additional sampling in February 2023. The survey focused on sampling along the stream and forest trails, using a combination of drift-fenced pitfall traps and opportunistic searches as the primary methodologies (Enge. 2001, Fisher et al. 2008, Rahman et al. 2022). In order to capture terrestrial confined herpetofauna, we deployed "Y" shaped driftfenced pitfall traps comprised of a plastic bucket sized 18 litres. We set out a total of three replicates, with nine plastic buckets for each replicate, buried securely into the ground. All the replicates were located in a 400 m x 200 m plot, where the collection of other taxa of vertebrates including small mammals and birds was carried out concurrently (Fig. 1). Each of the buckets was punctured at the bottom to allow proper drainage and subsequently buried flush with the ground surface. These traps were left open for consecutive periods of five days, with daily inspections. The visual encounter survey (VES) procedure entailed active searching of herpetofauna using wide-beam headlights to enhance visibility during night-time observations. This method involved systematically traversing restricted areas along the designated trails at a specific time at night. Additional techniques, such as the utilisation of sweep nets and snake tongs, facilitated the active search for herpetofauna across forest trails, arboreal habitats, beneath rock formations and within riverine environments or bodies of water. Each of the captured individuals was carefully placed in a separate plastic bag prior to examination.

After specimen capture, the animals were carefully brought back for measurement, identification and photographed. Morphological measurements were taken, encompassing snout-vent length (SVL) and total length (TL) using a caliper and all the data were recorded systematically. Identification of the specimens was done by referring to Berry (1975), Tweedie (1983), Lim and Das (1999), Chan et al. (2010a), Grismer (2008), Grismer (2011a), Grismer (2011b), and Das (2015). After completion of specimen examination, the majority of the specimens were released back into their original habitat. However, a few selected individuals representing each species were retained as voucher specimens. The collection of voucher specimens was particularly important in facilitating the identification of unknown taxa and obtaining tissue samples for taxonomic groups for further taxonomic classification. The taxonomic classification and nomenclature follows Frost (2023). A wildlife research permit was obtained from the Department of Wildlife and National Park. (PERHILITAN, Research Peninsular Malaysia Permit No: B-00298-15-22 & B-00381-15-22) to allow us to conduct a survey and voucher specimen collection.

A comprehensive compilation of the recorded herpetofauna species was generated, enabling a comparative analysis with similar studies conducted in other amenity forests and forest reserves. The available literature encompassed various locations, including Bukit Perangin Forest Reserve (BPFR) (Ibrahim et al. 2012), Bukit Panchor State Park (BPSP) (Nur-Hafizah 2011, Quah et al. 2013), Batu Hampar Recreational Forest (BHRF) (Zijia et al. 2021), Belum-Temenggor Forest Reserve (BTFR) (Kiew et al. 1995, Diong et al. 1995, Lim et al. 1995b, Norsham et al. 2000, Sukumaran 2002, Grismer et al. 2004, Hurzaid et al. 2013), Sg. Deka Tembat Forest Reserve (SDTFR) (Mohd-Izam et

al. 2021), Gunung Senyum Forest Reserve (GSFR) (Davis et al. 2018), Pasoh Forest Reserve (PFR) (Kiew et al. 1996, Lim and Norsham 2003, Norsham and Sukumaran 2006, Chan et al. 2009) and Gunung Panti Forest Reserve (GPFR) (Leong 2004, Yong 2006, Chan et al. 2010b).

Data Analysis

We constructed a species accumulation curve for herpetofauna species in the study site in order to determine the completeness of the sampling efficiency. Our decision to opt for an individual-based approach, rather than a sample-based approach, was driven by our main objective of estimating and comparing species richness (the total species count at a specific location), as opposed to species density (the number of species per unit area) (Colwell et al. 2012). The curve was constructed using the Hill number approach (q = 0) iNEXT package by Hsieh et al. (2016).

We calculated and compared species diversity for herpetofauna using several indices, such as species richness, Shannon-Wienner Index, Evenness Index and Dominance Index. Additionally, we estimated the species richness of herpetofauna in GBAF, based on the Chao 1 estimator. Lastly, to compare the assemblages of herpetofauna in GBAF with selected amenity forests and forest reserves in Peninsular Malaysia, the Bray-Curtis Similarity Index was calculated to show the similarity in the composition of amphibians and reptiles. All the analyses were done using the vegan package (Oksanen et al. 2021) in R Studio (RStudio Team 2021).

Results

A total of 210 individuals were documented during the study, comprising 172 individuals of amphibians and 38 individuals of reptiles, representing 18 distinct species of amphibians and 20 species of reptiles (Table 1). The relative abundances of amphibian species exhibited a range of 0.6% to 34.3%, with *Limnonectes blythii* emerging as the dominant species, accounting for a total of 59 recorded individuals. In the case of reptiles, relative abundances varied between 0.5% and 3.8%, with *Cyrtodactylus consobrinus* being the most dominant species, comprising a total of eight documented individuals.

Table 1. The checklist of herpetofauna species in Gunung Belumut Amenity Forest, Johor.							
Family	Species	No. of Individuals	Relative Abundance (%)	IUCN status			
Amphibia							
Bufonidae	Phrynoidis asper	12	7.0	Least Concern			
Dicroglossidae	Fejervarya limnocharis	4	2.3	Least Concern			
	Limnonectes blythii	59	34.3	Least Concern			
	Limnonectes deinodon	21	12.2	Least Concern			

Family	Species	No. of Individuals	Relative Abundance (%)	IUCN status
	Limnonectes plicatellus	3	1.7	Least Concern
	Occidozyga martensii	2	1.2	Least Concern
Microhylidae	Kalophrynus limbooliati	4	2.3	Least Concern
	Microhyla butleri	1	0.6	Least Concern
	Microhyla mukhlesuri	7	4.1	Least Concern
Ranidae	Hylarana labialis	26	15.1	Least Concern
	Hylarana miopus	3	1.7	Least Concern
	Hylarana sundabarat	1	0.6	Least Concern
	Hylarana baramica	1	0.6	Least Concern
	Odorrana hosii	18	10.5	Least Concern
Rhacophoridae	Polypedates discantus	2	1.2	Not Available
	Polypedates leucomystax	6	3.5	Least Concern
	Polypedates macrotis	1	0.6	Least Concern
	Rhacophorus norhayatiae	1	0.6	Least Concern
Reptiles				
Agamidae	Draco melanopogon	2	1.0	Least Concern
	Draco fimbriatus	1	0.5	Least Concern
	Gonocephalus grandis	5	2.4	Least Concern
	Aphaniotis fusca	2	1.0	Least Concern
Colubridae	Gonyosoma oxycephalum	1	0.5	Least Concern
	Dendrelaphis cyanochloris	1	0.5	Least Concern
	Ptyas fusca	1	0.5	Least Concern
Elapidae	Calliophis intestinalis	1	0.5	Least Concern
Gekkonidae	Cyrtodactylus consobrinus	8	3.8	Least Concern
	Cyrtodactylus sworderi	1	0.5	Endangered
	Hemidactylus craspedotus	2	1.0	Least Concern
	Gekko hulk	1	0.5	Least Concern
Pythonidae	Malayopython reticulatus	1	0.5	Least Concern
Scincidae	Eutropis macularia	1	0.5	Least Concerr
	Eutropis multifasciata	5	2.4	Least Concern
	Subdoluseps bowringii	1	0.5	Least Concern
Trionychidae	Dogania subplana	1	0.5	Least Concern
Varanidae	Varanus salvator	1	0.5	Least Concern
Viperidae	Trimeresurus hageni	1	0.5	Least Concern
	Tropidolaemus wagleri	1	0.5	Least Concern

Table 2 presents the calculated diversity indices for both amphibians and reptiles. In terms of amphibian species diversity, the Shannon Diversity Index recorded a value of 2.15, further supporting the presence of a diverse amphibian community. The Dominance Index was low, measuring 0.18, indicating a balanced distribution amongst species. Additionally, the species Evenness Index yielded a value of 0.48, further supporting the equitable distribution of amphibian species within the study area. The Chao 1 estimator recorded a value of 21.33.

Table 2.

The Diversity indices of amphibians and reptiles in Gunung Belumut Amenity Forest, Johor.

Diversity Index	Amphibians	Reptiles			
Species richness (S)	18	20			
Dominance (D)	0.18	0.10			
Shannon (H')	2.15	2.67			
Evenness (e^H/S)	0.48	0.72			
Chao 1 Estimator	21.33	42.75			

For reptiles, the Shannon Diversity Index yielded a value of 2.67, further supporting the presence of a diverse reptile assemblage. Similar to amphibians, the Dominance Index for reptiles was low at 0.10, indicating a balanced distribution of species. The species Evenness Index for reptiles recorded a value of 0.72, implying an equitable distribution of reptile species within the study area. The Chao 1 estimator recorded a value of 42.75.

Fig. 2 depicts the species accumulation curve, based on individual samples of herpetofauna collected from GBAF. The observed pattern in the curve suggests that the documented diversity of herpetofauna has not yet reached its asymptote, indicating that the conducted surveys have been insufficient. This result is further supported by the Chao I estimator, which indicates that the expected species richness for amphibians is almost 92% complete, while for reptiles, the study has only managed to document approximately 46% of the expected species richness.

Furthermore, to assess the diversity of herpetofauna in GBAF, comparative and similarity analyses were conducted with other forest reserves in Peninsular Malaysia (Suppl. material 1). By referring to published checklists of the herpetofauna from various forest reserves, the BTFR exhibits the highest species richness, documenting a total of 106 species. Then, PFR recorded 97 species of herpetofauna, while GPFR documented 76 species. Notably, BPSP accounted for 67 recorded species, GSFR reported 43 species and BPFR documented 30 species. Similarly, BHRF recorded 37 species and SDTFR documented 26 species (Fig. 3). A cluster dendogram, based on the Bray-Curtis Similarity Index (Fig. 4), indicated that herpetofauna assemblages in GBAF were almost similar to BHRF in the State of Kedah and BPSP in the State of Penang and clustered together with GSFR, BTFR, PFR and GPFR. In addition, Fig. 5 shows the voucher photos for amphibians and Fig. 6 shows the voucher photos for reptiles.

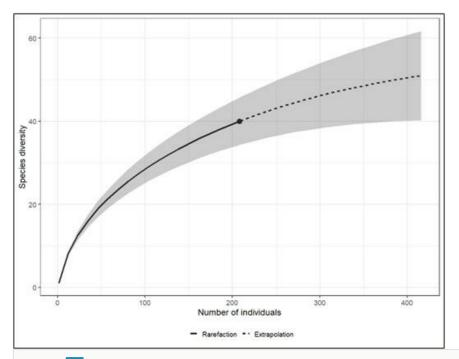


Figure 2. doi

Herpetofauna species sample-based rarefaction curve at Gunung Belumut Amenity Forest, Johor.

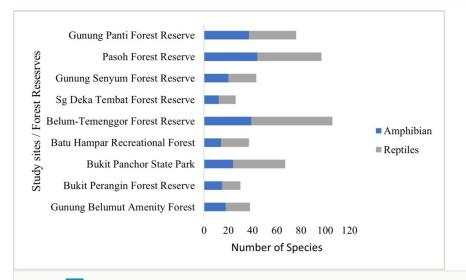


Figure 3. doi

Number of herpetofauna species recorded in GBAF, BPFR, BPSP, BHRF, BTFR, SDTFR, GSFR, PFR and GPFR.




Figure 4. doi

Cluster dendrogram for herpetofauna species assemblages in Gunung Belumut Amenity Forest and other related forest reserves in Peninsular Malaysia.



Figure 5. doi

Collection of amphibian species that were recorded in GBAF. A: Fejervarya limnocharis; B: Limnonectes deinodon; C: Hylarana sundabarat; D: Polypedates macrotis; E: Hylarana baramica; F: Odorrana hosii; G: Limnonectes plicatellus; H: Occidozyga martensii; I: Hylarana labialis; J: Kalophrynus limbooliati; K: Microhyla butleri; L: Phrynoidis asper; M: Hylarana miopus; N: Limnonectes blythii; O: Rhacophorus norhayatiae; P: Polypedates leucomystax.




Figure 6. doi

Collection of reptile species recorded in GBAF. A: *Cyrtodactylus consobrinus*; B: *Hemidactylus craspedotus*; C: *Varanus salvator*; D: *Gonocephalus grandis*; E: *Aphaniotis fusca*; F: *Trimeresurus hageni*; G: *Tropidolaemus wagleri*; H: *Malayopython reticulatus*.

Discussion

Herpetofauna diversity at Gunung Belumut Amenity Forest

The family Dicroglossidae shows the highest abundance of amphibian species in this study, with L. blythii being the most frequently recorded species (51 individuals). The distribution of L. blythii extends across Southeast Asia, including Vietnam, Thailand, Peninsular Malaysia and Sumatra and this species is commonly found within an elevation range from sea level to 1200 m above sea level (IUCN 2015). In Peninsular Malaysia, L. blythii is typically encountered along rivers and streams within primary and secondary forests (Berry 1975, Ibrahim et al. 2008b). It is also often observed on the forest floor, away from water sources (Grismer 2011). Previous studies by Chan et al. (2010b), Norhayati et al. (2011) and Chan et al. (2019) have reported a higher distribution of this species in lowland and hill dipterocarp forests. In addition, it is worth noting that certain species found in this habitat are human-commensal species. According to Inger (2005), the presence of these species is typically associated with disturbed habitat. The commensal species recorded in GBAF include Fejervarya limnocharis, Microhyla butleri and Polypedates leucomystax (Shahriza and Ibrahim 2014a). The presence of these species suggests that the habitat in GBAF has experienced slight disturbances, which is evident from the presence of oil palm plantations and other agricultural activities in the surrounding areas of GBAF.

The herpetofauna inventory also recorded various forest frog species, such as *Odorrana hosii*, *Phrynoidis asper* and several other species that are known to inhibit GBAF (Shahriza and Ibrahim 2014a). O. *hosii* and *P. asper* are species associated with clean water environments, particularly swift, clear rocky streams, which are one of the habitat types found within GBAF (Dijk et al. 2004, Ibrahim et al. 2012). During sampling, most of the individuals were observed perched on rocks, vegetation and the grounds along the trail

and the stream. Amongst the notable findings in GBAF was the presence of *Rhacophorus norhayatiae*, a rare species of tree frog widely distributed in Peninsular Malaysia. *R. norhayatiae* primarily inhabits lowland and hill forests, residing on trees up to 7 m above the forest floor, often near temporary water bodies, such as pools and puddles and occasionally in water-filled tyre tracks on logging roads (Chan and Grismer 2010). While *R. norhayatiae* is typically found at elevations up to 550 m above sea level, individuals have been observed as high as 1500 m above sea level in Tanah Rata, Cameron Highland, Pahang (Berry 1975). Its range extends beyond Peninsular Malaysia to the south and a small area of west-central Thailand, near the Myanmar border (Dring 1979, Chan-ard 2003).

For reptiles, this study documented a total of 20 species, with C. consobrinus being the most commonly observed reptile species. C. consobrinus, known as a forest gecko, is frequently encountered in lowland dipterocarp forests, characterised by mature trees (Anandarao 2011), which closely resemble the forest composition of Gunung Belumut. This species has also been recorded in other mountainous regions of Peninsular Malaysia including Gunung Panti (Chan et al. 2010b), Gunung Inas (Shahrudin et al. 2013), Gunung Tebu (Sumarli et al. 2015) and Gunung Korbu (Chan et al. 2019). Furthermore, five reptile species were recorded with only one individual each during the sampling activities. These species include Gonyosoma oxycephalum, Dendrelaphis cyanochloris, Subdoluseps bowringii, Trimesaurus hageni and Tropidolaemus wagleri. The limited occurrence of these species in the study area may be attributed to their elusive and secretive behaviour, for which the use of appropriate sampling techniques is crucial for detection. For instance, G. oxycephalum, D. cyanochloris and T. hageni are often spotted hanging from trees (Sumarli et al. 2015, Zijia et al. 2021) and T. wagleri is commonly found in bamboo stalks (Grismer 2011, Sumarli et al. 2015). Such behaviour and microhabitats can pose challenges during sampling sessions, potentially resulting in the under-representation of these species. Furthermore, the presence of various abiotic factors, including microclimate and microhabitat within the GBAF, influenced the diversity of reptile families. Many lizard species, for instance, exhibit a preference for occupying forested areas, where they often perch on tree trunks and navigate rock surfaces (Ibrahim et al. 2012) and certain species, such as turtles rely heavily on permanent water sources like streams and ponds (Ibrahim et al. 2012). These specific microhabitat requirements contribute to the observed variations in reptile family composition within GBAF.

Comparison of Herpetofauna assemblage

BTFR stands out with the highest reported species richness of herpetofauna, totalling 105 species. This notable richness could be attributed to the comprehensive and extensive sampling efforts carried out at BTFR over five years (1995, 2000, 2002, 2004 and 2012) (Kiew et al. 1995, Diong et al. 1995, Lim et al. 1995a, Lim et al. 1995b, Norsham et al. 2000 Sukumaran 2002, Grismer et al. 2004, Hurzaid et al. 2013). In contrast, the limited sampling period and frequency at GBAF resulted in a low number of species. Only five sampling trips were conducted within three months period at GBAF compared to the long sampling durations implemented in other study sites. The constrained timeframe made it

challenging to cover sufficiently large sampling areas, thereby reducing the chances of encountering a greater number of species (Ibrahim et al. 2012). Additionally, the relatively fewer microhabitats present within GBAF compared to other study sites could potentially contribute to the low number of species richness along with the limited accessibility of certain areas within GBAF which may have restricted the opportunity for species encounters compared to more expansive areas in other locations. For instance, BPSP (Nur-Hafizah 2011, Quah et al. 2013) encompasses a diverse range of habitats, including forests, streams, swamps and granite boulder caves which can support a greater assemblage of species compared to GBAF, primarily composed of forests and streams.

Notably, Leptobrachium hendricksoni, a member of the Megophyridae family, was observed at all sampling sites, except for GBAF and GSFR, despite both sites sharing similar habitat characteristics. Additionally, certain gecko species, Cyrtodactylus quadrivirgatus and Gehyra mutilata, were found in other study locations but were absent from GBAF. According to Egan et al. (2016), they predicted that nocturnal geckos would employ bands as a form of camouflage, as bands are expected to offer a particularly effective means of blending with the surrounding background in common sheltering environments, such as rocky crevices and leaf litter and these environments exhibit diverse depth profiles, resulting in pronounced shadows that generate stark contrasts. This might contribute to a low number of gecko species in GBAF. Moreover, several diurnal and arboreal snake species, such as Xenochrophis trianguligerus, were encountered at most sampling sites, excluding GBAF. Snakes have been known to exhibit a few types of reverse crypsis to hide their presence from potential predators and prey (Greene 1988, Greene 1997). Moreover, the colouration pattern exhibited by certain species enables effective camouflage, further reducing their visibility (Ibrahim et al. 2013, Shahriza and Ibrahim 2014b). Nonetheless, it is worth noting that GBAF recorded some species exclusively, which were not encountered in the other study sites. These unique findings include Polypedates discantus and R. norhayatiae amongst the amphibians and Cyrtodactylus sworderi, D. cyanochloris and Ptyas fusca amongst the reptiles.

The decline of amphibians and reptiles on a global scale can be attributed to a range of factors, including physical habitat destruction, direct human alterations, exposure to ultraviolet radiation, acidification, chemical pollutants, diseases and climate and weather changes (Gardner 2001). However, despite the significance of this issue, there remains a lack of information regarding the herpetofauna species, particularly in the context of Peninsular Malaysia. Sufficient knowledge about species is essential for effectively addressing conservation challenges. Consequently, there is an urgent need to assess the present status of herpetofauna diversity and the available information pertaining to amphibian and reptile species in Peninsular Malaysia. Population monitoring and biodiversity studies often face limitations in terms of resource availability and the extent of effort that can be invested (Gardner et al. 2007). Consequently, it is crucial to employ sampling techniques that maximise the effectiveness of these studies in achieving their objectives (Ribeiro-Júnior et al. 2008). However, several factors, including geographical location, sampled habitats, target taxa, study aims and duration, can influence the efficacy of sampling approaches (Doan 2003). According to Ryan et al. (2002), no universally

applicable sampling method can capture the entirety of herpetofauna species within a community, but certain approaches may provide more accurate estimations of abundance or diversity compared to others. In addition, traditional methods of sampling and identification, based on direct observation or voucher specimens, are now increasingly being complemented by DNA-based techniques. Considering the vulnerability of herpetofauna species to various threats and their relatively limited comprehensive study compared to other vertebrate groups, it is imperative to establish long-term monitoring programmes and gather baseline data. This will ensure the continuity of these species within the environmentally sensitive areas of Peninsular Malaysia.

Conclusions

The surveys in GBAF have yielded valuable insights into the herpetofauna diversity of the area, resulting in the documentation of 42 species. The compilation of checklists not only serves as an interesting finding, but also increases the exploration for rare or infrequently encountered species, providing valuable information on species' presence, abundance and distribution. Such comprehensive surveys hold the potential for discovering a greater number of previously unknown records. Preserving GBAF in its undisturbed state is of paramount importance due to its significant role as a habitat for a diverse array of herpetofauna species. Ensuring that any future development in the recreational area does not compromise or degrade the pristine ecosystem is crucial to the continued survival and existence of these herpetofauna populations. Given their recognised contributions to the ecological processes within the tropical forest ecosystem, safeguarding the integrity of this undisturbed habitat remains imperative.

Acknowledgements

This project is funded by the Ministry of Higher Education Malaysia (MOHE) under the Fundamental Research Grant Scheme FRGS/1/2020/WAB11/KATS//1(UTHM-K353) and UTHM-REGG-Q194 postgraduate grant by Universiti Tun Hussein Onn Malaysia. Most of the equipment used during the investigation was supported by project RMk-12 P23085100210003. The authors would like to thank Dato' Indera Mohd Ridza Bin Awang, Director General of Forestry Department of Peninsular Malaysia (JPSM) and Director of Johor State Forestry Department for the permit given to assess the sites within the permanent forest reserve of Kluang and we would like to thank Dato' Abdul Kadir Abu Hashim, Director General of Department of Wildlife and National Park (DWNP) Peninsular Malaysia for the research permit (B-00298-15-22 & B-00381-15-22). Special mention goes to Dr. Lillian Chua, Deputy Director General (Operation) of Forest Research Institute Malaysia (FRIM), for her kind guidance and advice. Thanks to the Head Branch of Zoology, Forest Research Institute Malaysia (FRIM) for the guide and the supporting staff of the branch during the survey. The authors acknowledge the Economic Planning Unit of Prime Minister Department (EPU), MOHE, FRIM and Universiti Tun Hussein Onn Malaysia (UTHM) for providing the necessary funding, facilities and assistance.

Author contributions

KM conceived the original idea and contributed to the design of the research. FFR, KM, NAAM, NO, HH, NAFAF and NHS gathered the data, performed the analysis and wrote the first draft of the manuscript. KM aided in the interpretation of the results and provided critical feedback to the manuscript. FFR, KM and MALAB discussed and agreed to the final draft of the manuscript.

Conflicts of interest

The authors have declared that no competing interests exist.

References

- Abdullah F, Shamsulaman K, Sina I (2012) Beetle fauna of Belumut Forest Reserve, Johore, Malaysia Hutan Simpan Gunung Belumut. In: Hj-Abd-Rahim A, Mahmood Y, Abu-Hassan M (Eds) Persekitaran Fizikal dan Kepelbagaian Biologi. Pengurusan Hutan, Persekitaran Fizikal dan Kepelbagaian Biologi. Kuala Lumpur. Jabatan Perhutanan Semenanjung Malaysia
- Aiken R (1994) Peninsular Malaysia's Protected Areas' Coverage, 1903–92: Creation, Rescission, Excision, and Intrusion. Environmental Conservation 21: 49-56. <u>https://doi.org/10.1017/S0376892900024073</u>
- Anandarao Y (2011) Taxonomic studies of bent-toed gecko of the genus *Cyrtodactylus* Gray, 1827 from Borneo. Universiti Malaysia Sarawak
- Berry PY (1975) The amphibian fauna of Peninsular Malaysia. Tropical Press, Kuala Lumpur
- Chan-ard T (2003) A Photographic Guide to Amphibian in Thailand. 30. Darnsutha Press Co., Ltd., Bangkok, Thailand, 176 pp.
- Chan KO, Azman M, Azlin N, Aun PK (2009) Additions to The Herpetofauna of Pasoh Forest Reserve, Negeri Sembilan, Peninsular Malaysia. Tropical Life Sciences Research 20 (1). https://doi.org/10.1007/978-4-431-67008-7_28
- Chan KO, Grismer LL (2010) Re-assessment of the Reinwardt's Gliding Frog, Rhacophorus reinwardtii (Schlegel 1840) (Anura: Rhacophoridae) in Southern Thailand and Peninsular Malaysia and its re-description as a new species. Zootaxa 2505 (1): 40-50. https://doi.org/10.11646/zootaxa.2505.1.2
- Chan KO, Daicus B, Norhayati A (2010a) A revised checklist of the amphibians of Peninsular Malaysia. Russian Journal of Herpetology 17 (3): 202-206.
- Chan KO, Grismer LL, Matsui M, Nishikawa K, Wood-Jr PL, Grismer JL, Daicus B, Ahmad N (2010b) Herpetofauna of Gunung Panti Forest Reserve, Johor, Peninsular Malaysia. Tropical Life Sciences Research 21 (1): 71-82.
- Chan KO, Brown RM, Lim KK, N A, Grismer LL (2014) A new species of frog (Amphibia: Anura: Ranidae)of the Hylarana signata complex from Peninsular Malaysia. CHerpetologica 70 (2): 228-240. <u>https://doi.org/10.1655/HERPETOLOGICA-D-13-00057</u>

- Chan KO, Muin MA, Anuar S, Andam J, Razak N, Aziz MA (2019) First checklist on the amphibians and reptiles of Mount Korbu, the second highest peak in Peninsular Malaysia. Check List 15 (6): 1055-1069. <u>https://doi.org/10.15560/15.6.1055</u>
- Chan KO, Ahmad N, Anuar S, Min PY, Das I (2022) Patterns and progress of Malaysia's amphibian research in the 21st century. Raffles Bulletin of Zoology 70: 80-93. <u>https:// doi.org/10.26107/RBZ-2022-0006</u>
- Chen YC, O'Yang LJ (2006) The application of ESI maps with the GIS technique to coastal oil-spill cleanups in Taiwan. WIT Transactions on Ecology and the Environment 88: 33-43. <u>https://doi.org/10.2495/CENV060041</u>
- Chow VK, Said MI, Mohamed M, Sabri S (2016) Species composition and abundance of freshwater fishes in selected rivers of Johor, Malaysia. Journal of Research in Chemical, Metallurgical and Civil Engineering 2: 214-218. <u>https://doi.org/10.15242/ IJRCMCE.IAE0716411</u>
- Colwell RK, Chao A, Gotelli NJ, Lin SY, Mao CX, Chazdon RL, Longino JT (2012) Models and estimators linking individual-based and sample-based rarefaction, extrapolation and comparison of assemblages. Journal of Plant Ecology 5 (1): 3-21. <u>https://doi.org/10.1093/jpe/rtr044</u>
- Convention Biological Diversity (2019) 6th National Report to Convention on Biological Diversity. Ministry of Natural Resources and Environment, Selangor, Malaysia.
- Cortés-Gomez AM, Ruiz-Agudelo CA, Valencia-Aguilar A, Ladle RJ (2015) Ecological functions of neotropical amphibians and reptiles: A review. Universitas Scientiarum 20 (2): 229-245. <u>https://doi.org/10.11144/Javeriana.SC20-2.efna</u>
- Das I (2015) A field guide to the reptiles of South-East Asia. New Holland Publishers, London, United Kingdom, 376 pp.
- Davis HR, Grimser LL, Cobos AJ, Murdoch ML, Sumarli AX, Anuar S, Muin MA, Wood P, Quah ES (2018) Checklist of the Herpetofauna of Hutan Lipur Gunung Senyum, Pahang, Peninsular Malaysia. Russian Journal of Herpetology 25 (3): 207-220. <u>https:// doi.org/10.30906/1026-2296-2018-25-3-207-220</u>
- Dijk PP, Iskandar D, Inger R (2004) *Odorrana hosii*. <u>https://www.iucnredlist.org/species/</u>
 <u>58618/11812302</u>. Accessed on: 2019-4-06.
- Diong CH, Kiew BH, Lim BL (1995) An annotated checklist of the lizard fauna in the Temengor Forest Reserve, Hulu Perak, Malaysia. Malayan Nature Journal 48: 353-356.
- Doan TM (2003) Which methods are most effective for surveying rain forest herpetofauna? Journal of Herpetology 37 (1): 72-81. <u>https://doi.org/</u> 10.1670/0022-1511(2003)037[0072:WMAMEF]2.0.CO;2
- Dring JC (1979) Amphibians and reptiles from Northern Trengganu, Malaysia, with description of two new geckos, *Cnemaspis* and *Cyrtodactylus*. Bulletin of the British Museum (Natural History) Zoology 34 (5): 181-240.
- Egan J, Sharman RJ, Scott-Brown KC, Lovell PG (2016) Edge enhancement improves disruptive camouflage by emphasising false edges and creating pictorial relief. Scientific Reports 6 (38274). <u>https://doi.org/10.1038/srep38274</u>
- Eh-Rak A, Ismid-Said M, Maketab-Mohamed, Ahmad-Abas (2010) Macrobenthic Community Structure and Distribution in the Gunung Berlumut Recreational Forest, Kluang, Johor, Malaysia. Australian Journal of Basic and Applied Sciences 4 (8): 3904-390.
- Enge. MK (2001) The pitfalls of pitfall traps. Journal of Herpetology 35 (3): 467-478.
 <u>https://doi.org/10.2307/1565965</u>

- Fisher R, Stokes D, Rochester C, Brehme C, Hathaway S, Case T (2008) Herpetological monitoring using a pitfall trapping design in southern California: U.S. Geological Survey Techniques and Methods 2-A5: 44.
- Frost D (2023) Amphibian Species of the World: an Online Reference. Version 6.2. https://amphibiansoftheworld.amnh.org/index.php.. Accessed on: 2023-9-21.
- Gardner T (2001) Declining Amphibian Populations: A Global phenomenon in Conservation Biology. Animal Biodiversity and Conservation 24 (2): 25-44.
- Gardner TA, Ribeiro-Júnior MA, Barlow J, Ávila-Pires TC, Hoogmoed MS, Peres CA (2007) The value of primary, secondary, and plantation forests for a Neotropical herpetofauna. Conservation Biology 21: 775-787. <u>https://doi.org/10.1111/j. 1523-1739.2007.00659.x</u>
- Greene HW (1988) Antipredator mechanisms in reptiles. In: Gans C, Huey RB (Eds) Biology of the Reptilia. 16: Defense and Life History. Branta Books, Ann Arbor, Michigan, 1–152 pp. <u>https://doi.org/10.2307/1445750</u>
- Greene HW (1997) Snakes: The Evolution of Mystery in Nature. University of California Press, Berkeley, California. <u>https://doi.org/10.1525/9780520935433</u>
- Grismer LL, Sukumaran J, Grismer JL, Youmans TM, Wood PL, Johnson R (2004) Report on the Herpetofauna from the Temenggor Forest Reserve, Perak, West Malaysia. Hamadryad 29 (1): 15-32.
- Grismer LL (2008) A revised and updated checklist of the lizards of peninsular Malaysia.
 Zootaxa 1860 (1). <u>https://doi.org/10.11646/zootaxa.1860.1.2</u>
- Grismer LL (2011a) Amphibians and reptiles of the Seribuat Archipelago. Edition Chimaira, United Kingdom.
- Grismer LL (2011b) Field Guide to the Amphibians and Reptiles of the Seribuat Archipelago, Peninsular Malaysia. Edition Chimaira, Frankfurt am Main Germany: 258.
- Grismer LL, Pinto L, Quah ES, Anuar S, Cota M, McGuire JA, Iskandar DT, Wood PL, Grismer JL (2022) Phylogenetic and multivariate analyses of Gekko smithiigray, 1842 recover a new species from peninsular Malaysia and support the resurrection of G. albomaculatus (Giebel, 1861) from Sumatra. Vertebrate Zoology 72: 47-80. <u>https:// doi.org/10.3897/vz.72.e77702</u>
- Hammond SA, Nelson CJ, Helbing CC (2016) Environmental influences on the epigenomes of herpetofauna and fish. Biochemistry and Cell Biology 94 (2): 95-100. <u>https://doi.org/10.1139/bcb-2015-0111</u>
- Hoffman AA, Sgro CM (2011) Climate change and evolutionary adaptation. Nature 470: 479-485. <u>https://doi.org/10.1038/nature09670</u>
- Hsieh TC, Ma KH, Chao A (2016) iNEXT: an R package for rarefaction and extrapolation ofspecies diversity (Hill numbers). Methods in Ecology and Evolution (7)1451-1456. <u>https://doi.org/10.1111/2041-210X.12613</u>
- Hurzaid A, Bakar MA, Sharma D, Nasir N, Sharma R, Aznan AR, Jaafar I (2013) An updated checklist of the herpetofauna of the Belum-Temengor forest reserves, Hulu Perak, Peninsular Malaysia. Proceedings of The Annual International Conference, Syiah Kuala University. Life Sciences & Engineering Chapter, 3(1)
- Ibrahim J, Jupin-Wong LH, Abdullah-Sani NZ, Mohd-Abdul-Muin MA, Ibrahim II, Mohd-Azrul-Aziz S (2008) Amphibian Diversity in Bukit Bauk Forest, Terengganu. Proceedings of the 6th Regional IMT-GT UNINET Conference 2008. 375-378 pp.

- Ibrahim J, Awang Z, Shahriza S, Anuar SSM, Ibrahim NH (2012) Checklist of the herpetofauna of Bukit Perangin Forest Reserve, Kedah, Malaysia. Sains Malaysiana 41 (6): 691-696.
- Ibrahim J, Hurzaid A, Shahrudin S, Ibrahim N, Awang Z, Yap CH, Majid NA, Zaaba NH (2013) Additions to the herpetofauna of Jerejak Island, Penang, Peninsular Malaysia. Malayan Nature Journal 64 (4): 213-232.
- Inger RF (2005) The frog fauna of the Indo-Malayan region as it applies to Wallace's Line. In: Tuen AA, Das I (Eds) Wallace in Sarawak—150 years later. An international conference on biogeography and biodiversity. Institute of Biodiversity and Environmental Conservation, Universiti Malaysia Sarawak. Kota Samarahan, Malaysia
- IUCN (2015) The IUCN Red List of Threatened Species. <u>https://www.iucnredlist.org</u>. Accessed on: 2023-5-17.
- Izam NAM, Nazron NS, Nazir NAM, Shukor AM, Ilias R, Ahmad A, Grismer LL, Ahmad N (2019) Sustainable Dam Development: A Study of Dam Environmental Impact on the Herpetofauna in Hulu Terengganu, Peninsular Malaysia. International Conference on Dam Safety Management and Engineering. Springer, Singapore https://doi.org/10.1007/978-981-15-1971-0_46
- Kiew BH, Diong CH, Lim BL (1995) An Annotated Checklist of the Amphibian Fauna in the Temengor Forest Reserve, Hulu Perak, Malaysia. Malayan Nature Journal 48: 347-351.
- Kiew BH, Lim BL, Lambert MR (1996) To determine the effects of logging and timber extraction, and conservation of primary forest to tree crop plantations, on herpetofaunal diversity in Peninsular Malaysia. British Herpetological Society Bulletin 57: 2-20.
- Leong TM (2004) Larval descriptions of some poorly known tadpoles from Peninsular Malaysia (Amphibia: Anura). Raffles Bulletin of Zoology 52 (2): 609-620.
- Lim BL, Ratnam L, NorAzman H (1995a) Snakes examined from the Sungai Singgor area of Temengor, Hulu Perak, Malaysia. Malayan Nature Journal 48: 57-364.
- Lim BL, Ratnam L, NorAzman H (1995b) Turtles from the Sungai Singgor area of Temengor, Hulu Perak, Malaysia. Malayan Nature Journal 48: 366-369.
- Lim BL, Das I (1999) Turtles of Borneo and Peninsular Malaysia. Natural History Publications (Borneo), Kota Kinabalu-151.
- Lim BL, Norsham Y (2003) Herpetofauna diversity survey in Pasoh Forest Reserve, Negeri Sembilan, Peninsular Malaysia. In: Okuda T, Niiyama K, Thomas SC, Ashton PS (Eds) Pasoh: Ecology of a Rainforest in South East Asia. Springer-Verlag, Tokyo, 15-34 pp. <u>https://doi.org/10.1007/978-4-431-67008-7_28</u>
- Matsui M (2019) A new species of Pelophryne from Malay Peninsula (Anura, Bufonidae. Current Herpetology 38 (2): 128-139. <u>https://doi.org/10.5358/hsj.38.128</u>
- Ministry of Natural Resources, Environment, and Climate Change (2022) Malaysia's Fourth Biennial Update Report. Ministry of Natural Resources, Environment, and Climate Change, Selangor, Malaysia.
- Mohd-Izam NA, Ahmad N, Nazron NS, Muhammad-Nazir NA, Magintan D, FA. F, Darbis ND, Zainul-Abidin MK (2021) Herpetofauna diversity in Sg Deka, Hulu Terengganu, Peninsular Malaysia. Gading Journal of Science and Technology 4 (1): 86-93.
- Munian K, Mahyudin NA, Azman SM (2023) Understorey bird assemblages in selected environmentally sensitive areas (ESA) of Selangor, Peninsular Malaysia. Biodiversity Data Journal 11: 95670. <u>https://doi.org/10.3897/BDJ.11.e95670</u>

- Nazir-Khan NK, Mohd YZ (2007) Status of Biological Diversity in Malaysia and Threat Assessment of Plant Species in Malaysia. In: Chua LS, Kirton LG, Saw LG (Eds) Sustainable Forest Management in Peninsular Malaysia. Forest Research Institute Malaysia, Kepong
- Norhayati A, Farah AD, Chan KO, Daicus B, Muin MA (2011) An update of herpetofaunal records from Bukit Fraser, Pahang, Peninsular Malaysia. Malaysian Applied Biology 40: 9-17.
- Norsham Y, Bernard H, Chew KL, Yong HS, Yap MN, Lim BL (2000) An Annotated Checklist of Herpetofauna in the Northern Part of Belum Forest Reserve, Perak Peninsular, Malaysia. Malayan Nature Journal 54: 245-251.
- Norsham Y, Sukumaran J (2006) An inventory of the amphibians of Pasoh Forest Reserve, Negeri Sembilan, Peninsular Malaysia. Hamadryad 30: 102-107. <u>https:// doi.org/10.1007/978-4-431-67008-7_28</u>
- Nur-Hafizah BC (2011) Kepelbagaian Herpetofauna di suatu hutan dipterokarp tanah pamah terpencil di Malaysia. School of Biological Sciences, Universiti Sains Malaysia, Georgetown, Penang.
- Oksanen J, Blanchet FG, Friendly M, Kindt R, Legendre P, McGlinn D, et al. (2021) Vegan: Community Ecology Package. R package version 2.5-7. <u>https://cran.r-project.org/package=vegan</u>. Accessed on: 2023-6-05.
- Omran A, Schwarz-Herion O (2020) Deforestation in Malaysia: The Current Practice and the Way Forward. In: Omran A, Schwarz-Herion O (Eds) Sustaining our Environment for Better Future. Springer <u>https://doi.org/10.1007/978-981-13-7158-5_11</u>
- Quah ES, Sah SAM, Muin MA, Rahman N, Mustafa FS, Grismer L (2013) Species diversity of Herpetofauna of Bukit Panchor State Park, Penang, Peninsular Malaysia. Malayan Nature Journal 64 (4): 193-211.
- Quah ESH, Perry LWJ, Anuar S, Muin MA (2020) A new species of Cnemaspis Strauch 1887 (Squamata: Gekkonidae) from the Langkawi Archipelago, Kedah, Peninsular Malaysia with an updated checklist of the Herpetofauna of Tuba Island. Zootaxa 4767 (1): 138-160. <u>https://doi.org/10.11646/zootaxa.4767.1.6</u>
- Rahman AA, Mohamed M (2020) A Note on The Butterflies of Gunung Belumut, Kluang Forest Reserve, Malaysia. Journal of Sustainable Natural Resources 1 (1): 21-28. <u>https://doi.org/10.30880/jsunr.2020.01.01.003</u>
- Rahman MM, Nneji LM, Hossain MM, Nishikawa K, Habib KA (2022) Diversity and distribution of amphibians in central and northwest Bangladesh, with and updated checklist for the country. Journal of Asia-Pacific Biodiversity 15 (2): 147-156. <u>https:// doi.org/10.1016/j.japb.2021.12.002</u>
- Ribeiro-Júnior MA, Gardner TA, Ávila-Pires TC (2008) Evaluating the effectiveness of herpetofaunal sampling techniques across a gradient of habitat change in a tropical forest landscape. Journal of Herpetology 42 (4): 733-749. <u>https://doi.org/</u> <u>10.1670/07-097R3.1</u>
- RStudio Team (2021) RStudio: Integrated Development Environment for R [Software].
 <u>https://www.rstudio.com/</u>. Accessed on: 2023-6-05.
- Ryan TJ, Philippi T, Leiden YA, Dorcas ME, Wigley TB, Gibbons JW (2002) Monitoring herpetofauna in a managed forest landscape: effects of habitat types and census techniques. Forest Ecology and Management 167 (1-3): 83-90. <u>https://doi.org/10.1016/</u> <u>S0378-1127(01)00692-2</u>

- Shahfiz MA, Munian K, Ruzman NH, Zakaria NA, Fauzi NF (2021) IOP Conference Series. Earth and Environmental Science, 736 pp. <u>https://doi.org/</u> <u>10.1088/1755-1315/736/1/012066</u>
- Shahriza S, Ibrahim J (2014a) A preliminary checklist of amphibians of Ulu Paip Recreational Forest, Kedah, Malaysia. Check List 10 (2): 253-259. <u>https://doi.org/</u> <u>10.15560/10.2.253</u>
- Shahriza S, Ibrahim J (2014b) Reptiles of Lata Bukit Hijau, Kedah, Malaysia. Songklanakarin Journal of Science & Technology 36 (1): 37-44.
- Shahrudin S, Jaafar I, Sah SA, Ibrahim NH, Ismail A, Hurzaid A, Awang Z (2013) An addition of reptiles of Gunung Inas, Kedah, Malaysia. Russian Journal of Herpetology 20 (3): 171-180.
- Sukumaran J (2002) The amphibian fauna of a forested area in Temengor, Perak, Malaysia, with the first record of *Philautus parvulus* (Boulenger, 1893) in the Malay Peninsula. Hamadryad 27: 1-10.
- Sumarli AX, Grismer LL, Anuar S, Muin MA, Quah ES (2015) First report on the amphibians and reptiles of a remote mountain, Gunung Tebu in northeastern Peninsular Malaysia. Check List 11 (4): 1679. <u>https://doi.org/10.15560/11.4.1679</u>
- Tweedie MW (1983) The snakes of Malaya. Singapore National Printers, Singapore
- Valencia A, Cortes AM, Ruiz CA (2013) Ecosystem services provided by amphibians and reptiles in Neotropical ecosystems. International Journal of Biodiversity Science Ecosystem Services & Management 9 (3): 2-1. <u>https://doi.org/</u> <u>10.1080/21513732.2013.821168</u>
- Yong DL (2006) Preliminary list of larger vertebrates of Panti Forest Reserve, South Johore (2002–2006). Singapore Avifauna 20 (1): 26-35.
- Zakaria M (2019) Diversity of Aquatic Insects at Several Water Bodies in Johor. Universiti Tun Hussein Onn Malaysia
- Zakaria N, Allahudin MI, Ma'ad SNS, Sulaiman AA, Abdullah NA, Mohd-Zamri MI, Mamat MA, Deraman MY (2022) Diversity amphibians and reptiles at Sungai Kerteh Mangrove Forest, Terengganu Malaysia. Biodiversitas Journal of Biological Diversity 23 (11): 5574-5584. https://doi.org/10.13057/biodiv/d231105
- Zijia H, Anuar S, Grismer LL, Quah ES (2021) Preliminary report on the herpetofaunal diversity of Batu Hampar Recreational Forest, Kedah, Malaysia. Check List 17 (3): 791-814. <u>https://doi.org/10.15560/17.3.791</u>
- Zijia H, Anuar S, Zou B, Grismer LL, Quah ES (2023) Updated distribution of the Indo-Pacific Slender Gecko, Hemiphyllodactylus typus Bleeker, 1860 (Squamata, Gekkonidae) Peninsular Malaysia and a discussion of its range expansion. Check List 19 (2): 147-153. <u>https://doi.org/10.15560/19.2.147</u>

Supplementary material

Suppl. material 1: Comparison of herpetofauna diversity doi

Authors: Farah Farhana Ramli

Data type: Checklist of herpetofauna assemblage

Brief description: The assemblage of herpetofauna recorded in GBAF, BPFR, BPSP, BHRF, BTFR, SDTFR, GSFR, PFR and GPFR. Comparison of herpetofauna diversity in Gunung Belumut Amenity Forest (GBAF), Bukit Perangin Forest Reserve (BPFR), Bukit Panchor State Park (BPSP), Batu Hampar Recreational Forest (BHRF), Belum-Temenggor Forest Reserve (BTFR), Sg, Deka Tembat Forest Reserve (SDTFR), Gunung Senyum Forest Reserve (GSFR), Pasoh Forest Reserve (PFR) and Gunung Panti Forest Reserve (GPFR).

Download file (19.64 kb)