

#### Research Article

# Effects of a short-term temperature increase on arthropod communities associated with pastures

Sophie Wallon<sup>‡</sup>, Noelline Tsafack<sup>‡,§</sup>, Gabor Pozsgai<sup>‡</sup>, Catarina Melo<sup>‡,I</sup>, Paulo A. V. Borges<sup>‡,¶</sup>, Rui Elias<sup>‡</sup>

- ‡ cE3c- Centre for Ecology, Evolution and Environmental Changes/Azorean Biodiversity Group, CHANGE Global Change and Sustainability Institute, School of Agricultural and Environmental Sciences, University of the Azores, Rua Capitão João d'Ávila, Pico da Urze, 9700-042, Angra do Heroísmo, Azores, Portugal
- § Regional Secretariat of Environment and Climate Change, Project LIFE BEETLES (LIFE 18NAT/PT/000864), Rua do Galo n118, 9700-040, Angra do Heroísmo, Azores, Portugal
- | CFE Centre for Functional Ecology, 3001-401 Coimbra, Portugal
- ¶ IUCN SSC Mid-Atlantic Islands Invertebrate Specialist Group, Angra do Heroísmo, Azores, Portugal

Corresponding author: Sophie Wallon (sophie.wallon@gmail.com)

Academic editor: Pedro Cardoso

Received: 01 Jun 2023 | Accepted: 21 Sep 2023 | Published: 05 Oct 2023

Citation: Wallon S, Tsafack N, Pozsgai G, Melo C, Borges PAV, Elias R (2023) Effects of a short-term temperature increase on arthropod communities associated with pastures. Biodiversity Data Journal 11:

e107385. https://doi.org/10.3897/BDJ.11.e107385

#### **Abstract**

The impact of climate change on islands is expected to cause dramatic consequences on native biodiversity. However, limited data are available for arthropod communities in island agroecosystems. In this study, we simulate a small-scale climatic change (average of +1.2°C), using Open Top Chambers (OTCs) in forage crops in the Azores Archipelago (Portugal) and test the responses of arthropod communities associated with intensively-managed pastures. At three sites, twenty 1 x 1 m plots were established: 10 treatment plots with OTCs and 10 control plots. Arthropods were sampled with pitfall traps on two sampling events (winter and summer of 2020). When considering all species collected, arthropods' abundance was lower in OTCs. Specific taxa, namely spiders and beetles, showed a fast response to the OTCs' presence. The assemblage of non-indigenous spiders well adapted to pastures showed a significant difference in diversity with a slightly greater richness, but lower abundance inside the warmer plots. However, the presence of OTCs resulted in a decrease in beetle richness and abundance. This decline may be

attributed to the multiple effects of warming. Therefore, it is imperative to conduct further investigations to elucidate the ecological processes that underlie the observed patterns.

# **Keywords**

invertebrates, Azores, climate change, grasses, islands, species diversity

### Introduction

Climate change is happening at a fast pace and the results are the increase in temperature (Arnell et al. 2019, Portner et al. 2022), change in precipitation patterns (Ohba and Sugimoto 2018, Papalexiou and Montanari 2019) and the increase in the frequency and severity of extreme natural events (Banerjee et al. 2018, Hettiarachchi et al. 2018, Yin et al. 2018, Myhre et al. 2019, Papalexiou and Montanari 2019). Those changes are altering ecosystems and affecting biodiversity (Sharma and Dhillon 2018, Habibullah et al. 2021). Agroecosystems which support food production are no exceptions and they also can be impacted in several ways: climate change can cause heat stress on crops and reduce yields, altered precipitation regimes jeopardise available water in the critical growth periods and natural disasters can cause direct damage (Schoene and Bernier 2012, Cook et al. 2018, Craig et al. 2019, Elahi et al. 2022).

In particular, island environments are especially sensitive to climate change and have been identified amongst the most vulnerable ecosystems to climate shifts and extremes (Nurse et al. 2014). On islands, the vulnerability is defined by the system's capacity to respond to modifications in the abiotic environment and their adaptation to climate change can be challenging (Santos et al. 2004, Harter et al. 2015, Taylor and Kumar 2016, Vogiatzakis et al. 2016). For instance, in the Azorean Islands (nine islands located in the North Atlantic), the main consequence of climate change is the increase in temperature and the decrease in rain (Brito de Azevedo and Pereira 1998, Brito de Azevedo et al. 1999). The two respective scenarios, RCP 4.5 and RCP 8.5 (PRAC 2017), predict for the Azores an increase in temperature between 0.78°C and 0.90°C until 2039 and a further increase by between 1.5°C and 2.8°C until the end of the century. Those changes in climate may also result in shifts in cloud layer altitudes, which, in turn, may alter altitudinal zonation of the vegetation and different species assemblages, mostly promoting species losses (Harter et al. 2015). According to projection models, the distribution of the unique biota of the Azores will be affected (Ferreira et al. 2016, Patiño et al. 2016) by the loss of suitable climatic space due to climate change and should be taken into account for the design of protected areas (Ferreira et al. 2019). Following the "Programa Regional para as Alterações Climáticas" (Regional Programme for Climate Change) (PRAC 2017), the most important impacts associated with climatic factors in the Azores are the stress induced on ecosystems and natural resources which causes the reduction of agriculture production in situations of drought, the reduction of quality of the pasture and fodder and the expansion of some insect pests.

In the Azores Archipelago, around 56% of the land is dedicated to agroecosystems, of which 46% are permanent pastures (Massot 2015), representing 88% of usable agricultural area (Government of the Azores 2023). The grasslands and pastures cover about 41.5% of Terceira (Cruz et al. 2007, Reis and Ponce Dentinho 2015), the third largest island in the Archipelago. They support semi-extensive dairy and beef cattle farming, both by fodder production and direct grazing (Massot 2015). Although the impacts of global change on grasses in pastures are already widely studied and relationships between nutritive parameters and environmental factors that can alter grass quality and its digestibility for cattle are confirmed (Berauer et al. 2020, Hart et al. 2022, Melo et al. 2022), there are still limited data available related to the impact of climate change on Azorean agroecosystems. However, it is likely that these, like native ecosystems, will also become increasingly threatened by climate change. Since arthropods provide a wide range of ecosystem services (e.g. pollination, biological control) and also cause ecosystem disservices (e.g. crop damage, pest outbreaks), how their diversity is changing with the changing climate should be of utmost importance in agroecosystems (Zhang et al. 2007, Allan et al. 2015, Borges et al. 2021, Ferrante et al. 2023).

In the last years, a plethora of studies have shown the impact of global change on arthropods in grasslands, pinpointing how climate change can affect arthropod communities and alter their diversity and/or composition (Gobbi et al. 2006, Buchholz et al. 2012, Barnett and Facey 2016, Pitta et al. 2019). Fully controlled, short-term experiments (less than two years) already indicate the impact of increased temperature on arthropod abundances and richness (Molina-Montenegro et al. 2008, Hågvar and Klanderud 2009, Buchholz et al. 2012, Sohlström et al. 2022). Despite the fact that experiments have already highlighted changes occurring in arthropod communities in different grassland and pasture in the world under climate change and that the arthropod communities of Azorean pastures have been investigated in detail (Borges and Brown 1999, Borges and Brown 2004, Borges 2008, Cardoso et al. 2009, Rigal et al. 2017), no study has yet scrutinised the impact of climate change (e.g. increase in temperature) on those communities in the Azores. In this short-term in situ experiment, we aim to test the impacts of increasing temperature on arthropod communities in pastures on Terceira, the third largest island of the Azores Archipelago, using Open Top Chambers (OTCs).

We hypothesise that warming will affect arthropod communities and we aim to identify which groups or species of arthropods are more likely to respond positively or negatively to an increase in temperature. We address the following research questions:

- i) Does the increase in temperature within OTCs change the species composition? Due to the small-scale and the short-term of the experiment, we predict little or no changes in the species composition and, consequently, that communities will remain highly similar between the two treatments.
- ii) Does the increase in temperature in OTCs change the total abundance of arthropods? Based on previous studies, we expect higher total arthropod abundance in OTCs than in the control plots with ambient temperature.

iii) Does the increase in temperature impact the relative abundances of species? We expect shifts in the ratio of common, rare and dominant species, especially an increasing dominance of a few, thermophilus, species.

#### Material and methods

#### Study area

The study was conducted in three intensively-managed experimental pasture fields on Terceira Island (area 402 km² and maximum elevation of 1023 m), located in the Azores Archipelago in Portugal (38°37' N–38°48' N, 27°02' W–27°23' W). The three fields (marked as A, B and C) were located at three different altitudes: 186 m a.s.l. (latitude: 38.703596°N; longitude: -27.353805°W), 301 m a.s.l. (latitude: 38.701639°N; longitude: -27.325783°W) and 386 m a.s.l. (latitude: 38.697770°N; longitude: -27.170075°W), respectively (Fig. 1). All fields are considered as intensive pasture, dominated by the Italian ryegrass, *Lolium multiflorum* Lam. (Poaceae) in fields A and B and dominated by the common velvet grass, *Holcus lanatus* L. (Poaceae) in field C.

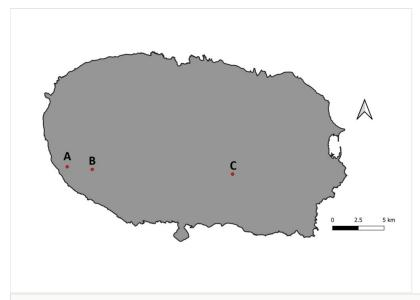


Figure 1. doi

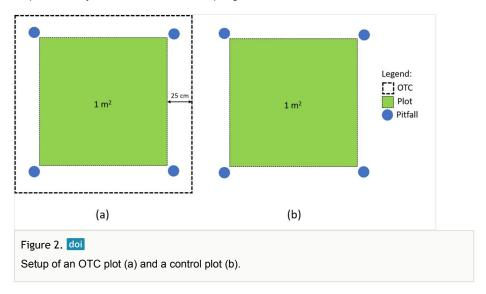
Locations of each field on the Island of Terceira. Fields A, B and C are located respectively at 186 m, 301 m and 386 m a.s.l.

# Experimental design

An in situ experiment was set up using Open Top Chambers (OTCs). OTCs are widely used on climate change investigation in order to modify abiotic conditions in situ and simulate an increase in temperature (Aronson and McNulty 2009). The OTC panels act as

a wind shield, minimising the amount of heat lost through convection and the open top allows rainfall as well as air circulation, creating small eddies (Hollister et al. 2022).

In each field, twenty (1 x 1 m) plots were set up on a grid pattern with 1.5 m space between each plot (Fig. 2). Of the twenty plots, ten were randomly chosen as control and the other ten were surrounded by OTCs. Data loggers (Easy Log: EL-USB-2) were set up to collect the temperature data inside the OTCs, as well as in the control plots. The temperature inside the OTCs was on average 1.2°C higher than in the control plots. OTCs were set up in order to include the 1 x 1 m plot as well as a margin of 25 cm all around the plot. This allowed collectors to access the plot without damaging it, as well as to set up the pitfall traps on each outside corner of the plot, but still inside the OTCs. The OTCs were also slightly raised from the ground (around 5 cm) in order to allow crawling arthropods to disperse freely around the whole sampling area.



The sampling was carried out during two seasons (winter and summer of 2020), before the grass had been mown. No cattle were allowed inside the sampling area. It is important to note that the experimental set-up (control and OTCs) was mounted the whole year round. Thus, the OTCs and control plots were not moved between the two sampling seasons.

## Arthropod sampling and identification

For this study, we focused on arthropod communities associated with intensive pasture management. As OTCs represent a physical barrier for flying insects and can induce bias into the results, the present study focuses on crawling arthropods. As pitfall traps target crawling arthropods, they were used for sampling. Four pitfall traps were set on each outside corner of each plot giving a total of 80 pitfall traps per field. Pitfall traps set up inside the OTCs were located on the 25 cm margin around the plot (see also in Experimental design). Pitfall traps consisted in a 330 ml plastic cup, about 12 cm deep and 8 cm in diameter at the top, filled with cars' cooling liquid at 20% ethylene glycol to which

we added few drops of soap to break water tension. Pitfall traps were covered, using small iron sticks, with a plastic dish raised from the opening of the trap and letting it free of access. The dish protects the trap from eventual rain and avoids its overflow. Specimens collected were stored in ethanol (96%). For the analyses, the data from the four pitfalls of each plot were merged into one single sample giving a total of 10 replicates per treatment: 10 controls and 10 OTCs per field. Arthropod sampling was performed during the winter and summer 2020 using pitfall traps set for 14 days, with a single exception of Field B in summer for which traps were available 13 days. In this case, the 14<sup>th</sup> day arthropod abundance was extrapolated from the other days. Species richness was not extrapolated.

All arthropods sampled were sorted and identified to species level, when possible, for the following target groups: Arachnida (Araneae, Opiliones, Pseudoscorpiones), Diplopoda, Chilopoda and Insecta (excluding Diptera, Hymenoptera - but including Formicidae - and Lepidoptera). Unidentified specimens were assigned to a morphospecies code. Initial sorting and identification were performed by the first author (SW) and students acting as parataxonomists (see list in Acknowledgements) and then by an expert taxonomist (PAVB). The nomenclature and colonisation status of the species follows the recent checklist of the Azorean arthropods (Borges et al. 2022). The analyses were conducted using the abundance of adult individuals identified to morpho(species) level. Despite the fact that, in previous studies on Azorean arthropods, juvenile spiders were commonly used (e.g. Cardoso et al. (2009)), in our study, the dominance of Erigoninae linyphiid spiders made this approach more difficult. All specimens are stored in Dalberto Teixeira Pombo (DTP) Collection in University of Azores (Terceira Island). Data are available in Wallon et al. (2023) (direct data access at: http://ipt.gbif.pt/ipt/resource?r=pasturclim otc).

In intensive pastures of Terceira, exotic arthropods are usually predominant and the abundance of native and/or endemic species are reduced due to the high level of disturbance of the land (Cardoso et al. 2009, Rigal et al. 2017). Thus, as most of the species involved in our study are considered introduced for the Azores, no importance was given to the biogeographical origin of species in the analysis.

## Data analysis

We combined the catch data from the four traps present in each plot. In cases where a trap was damaged (not more than one per sampling event) and data were lost, theoretical abundances were estimated by extrapolating from the data from the other three traps. In addition, when traps were only operational for 13 days, we extended the sampling period to 14 days by extrapolating arthropod abundances.

In both cases, if a trap were damaged or the sampling period were shortened by one day, the species richness was considered to be the same. Only arthropod abundances were extrapolated.

Given the relatively low distances between experimental plots, we could not rule out the possibility of spatial autocorrelation amongst samples. As the precise coordinates of the experimental units were unknown, we established an artificial grid system at each site,

using the measured distances between plots and the site coordinates (see above) serving as the reference point for the centre of the initial plot located in the top left corner of the grid. These calculated coordinates for the centre of each plot were then utilised to calculate the Moran's I values as a means of testing for spatial autocorrelation. Since our samples were, indeed, found to be spatially autocorrelated and they were also obtained through a repeated sampling protocol of the same sites, we incorporated both temporal and spatial autocorrelation into our model-building process and employed generalised linear mixed models (GLMMs) with multivariate normal random effects with Penalised Quasi-Likelihood, using the glmmPQL() function from the MASS package (Venables and Ripley 2002).

As response variables, we calculated the total activity-densities for each sampling event (i.e. the pooled number of arthropods from the four traps in summer or winter), as well as the first four Hill numbers (q = 0-3). Hill numbers (Legendre and Anderson 1999, Oksanen 2022) are diversity measures that summarise the number and relative abundance of different species in a community into a single value. The degree of importance given to the more or less dominant species increases with the q parameter. Hill number 0 represents the number of species in the community, whilst Hill numbers 1, 2 and 3 are equal to the exponential of the Shannon entropy index, the inverse Simpson index and the inverse Berger-Parker index, respectively.

We included treatment as a fixed variable, sampling season as a random variable and generated a correlation structure from the coordinates of the sampling plots to account for spatial autocorrelation. Count data were analysed using a Quasi-Poisson distribution, whilst for the Hill numbers, a Gaussian distribution (with a log link) was used. The same modelling approach was used for all captured arthropods and spiders and beetles separately.

Partial distance-based redundancy analysis (db-RDA, Legendre and Anderson (1999)) was used to investigate the effect of the treatment on arthropod community structure. Similarly to the GLMM approach, the sampling season and the exact location of the plots (as x and y coordinates) were considered as random effects and were partialled out using the "Condition" term in the capscale function from the vegan (version 2.6-4, Oksanen (2022)) package. Jaccard distances were used to compare communities and the significance of the model and the treatment effects were tested using a permutational ANOVA, with 999 iterations. Similarity percentage (SIMPER) analysis was used to identify the arthropod taxa that contributed the most to the observed difference between the treatments (Clarke 1993).

We also calculated beta diversity using the Jaccard Index to test the homogeneity in species composition between plots and seasons.

#### Data resources

Data are available in Wallon et al. (2023) (direct data access at: <a href="http://ipt.gbif.pt/ipt/">http://ipt.gbif.pt/ipt/</a> resource?r=pasturclim\_otc).

#### Results

## General patterns on species abundance

Overall, we collected 41,351 specimens belonging to four classes, 15 orders, 60 families and 171 morphospecies. Of these, 34 taxa were only identified at order, family or genus level, resulting in 137 taxa with scientific species names associated (n = 38,918) (from now on "species"). Abundances were generally lower in winter than in summer, while no clear differences were present in terms of species richness (Fig. 3).

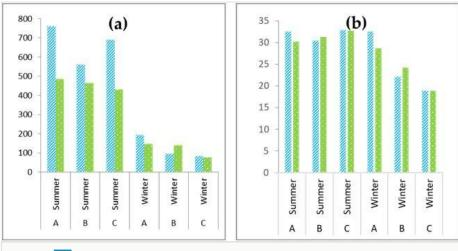


Figure 3. doi

Mean abundance (a) and mean number of species (b) of arthropods collected in the two treatments (OTC in green dots, Control in blue stripes) for the three fields (A, B and C) during the summer and the winter.

Introduced species (including those with indeterminate colonisation status, but still likely being exotic species (n = 7622) represented 71% (n = 29664 specimens) of the total abundance and 75% (129 species) of the total richness; native non-endemic species represented 28% (n = 11608 specimens) of the total abundance and 19% (33 species) of the total richness; endemic species represented 0.2% (n = 79 specimens) of the total abundance and 1% (one species) of the total richness.

The two most diverse and abundant groups were spiders (Arachnida, Araneae) and beetles (Insecta, Coleoptera).

Overall, the omnivorous ground beetle *Pseudoophonus rufipes* (De Geer, 1774) (Coleoptera, Carabidae) dominated the samples and accounted for 17% of the total arthropod abundance. Besides the overall dominance, this species also dominated the summer samples, but the *Ocypus olens* (Müller, 1764) (Coleoptera, Staphylinidae) predatory rove beetle became dominant in the winter samples.

Oedothorax fuscus (Blackwall, 1834) (Araneae, Linyphiidae) was the dominant spider, representing 5% of the overall arthropod abundance. It was also the most abundant spider species in summer samples, whilst the winter samples were dominated by *Erigone dentipalpis* (Wider, 1834) (Araneae, Linyphiidae).

Of the 20 most common species, four are considered native (*Leiobunum blackwalli*, *Tetramorium caespitum*, *Hypoponera eduardi*, *Homalenotus coriaceus*), one of undetermined origin (*Lithobius* sp.) and the other fifteen as introduced in the Azores.

Although not significantly, the structure of the most dominant species varied slightly with elevation and, therefore, with the type of field. In the low altitude field (field A), the ground-beetle *Notiophilus quadripunctatus* Dejean, 1826 (Coleoptera, Carabidae) dominated the winter samples (n = 464, 14%) and the European earwig *Forficula auricularia* Linnaeus, 1758 (Dermaptera) the summer samples (n = 3177, 24%); at the intermediate altitude field (field B), the rove beetle *Ocypus olens* (Müller, 1764) (n = 579, 25%) dominated the winter samples and the ground beetle *Pseudoophonus rufipes* (De Geer, 1774) (n = 5822, 61%) the summer samples; and in the upper altitude field (field C), the rove beetle *Amischa analis* (Gravenhorst, 1802) (Coleoptera, Staphylinidae) was the most abundant species during winter (n = 211, 14%), while the harvestman *Leiobunum blackwalli* (Arachnida, Opiliones) (n = 3882, 33%) was dominant in summer.

# Effects of OTC treatment on species composition and abundances patterns

According to the fitted GLMMs, the effect of OTCs treatment on arthropods abundance was significant (t = -4.88, p < 0.001), with a decrease in abundance in the OTC treatment compared to the control plots. The variance of the random intercepts was 0.62 (SD = 0.78) for the season and 43.90 (SD = 6.63) for the residual. However, the effect of OTCs treatment on arthropod richness (which also correspond to the Hill number, q = 0) was not significant (t = 0.34, p = 0.73). The variance of the random intercepts was 0.02 (SD = 0.15) for the season and 44.79 (SD = 6.69) for the residual. Fig. 4 visualises the abundance differences of the twenty most abundant species between sampling sites and seasons. Bluish colours indicate lower abundances inside the OTCs, while reddish colours indicate higher abundances inside the OTCs.

Dissimilarities between plots (Fig. 5) showed a seasonal variation, with greater dissimilarities (high  $\beta$ -diversity values) between winter plots than between summer ones.

Those differences between control and OTCs were confirmed by the db-RDA (Fig. 6) that showed a significant difference in species composition between the arthropod communities sampled in OTCs versus those sampled in control plots (F = 3.2096, p < 0.001). The SIMPER analysis identified the harvestman, *Homalenotus coriaceus* (Simon, 1879) (MF33) and the beetles *Paranchus albipes* (Fabricius, 1796) (MF51), *Cordalia obscura* (Gravenhorst, 1802) (MF52), *Amischa analis* (Gravenhorst, 1802) (MF66), *Rugilus orbiculatus* (Paykull, 1789) (MF262) and *Anotylus nitidifrons* (Wollaston, 1871) (MF264) which contributed the most to the observed difference between the two treatments.

Determining the most influential species in separating the treatments was based on the Similarity Percentage analysis developed by Clarke (Clarke 1993). Essentially, this method estimates the mean contribution of a species in separating two groups based on (dis)similarity changes in the cluster analysis when the species is removed from the samples. In our case, since we used abundance-based Bray-Curtis distances, the presence or absence of a species either in the treatment or the control could have been only influential if the difference in the abundance had been large as well. Since, in most cases, rare species showed presence-absence differences, the method highlighted other species, those which were present in both treatments, but showed the largest abundance differences between treatments. It is clear that these species are mostly in the overlapping area in the hull, but outside of the ellipses where 75% of the points are.

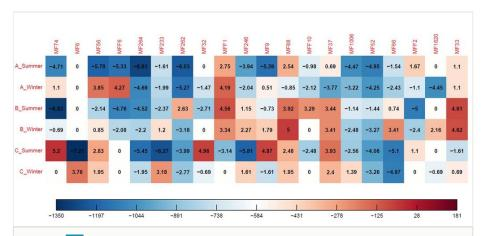


Figure 4. doi

Heatmap showing the correlation between abundances and samples of the twenty most common species in all sites for different seasons. The colours and the corresponding values of the heatmap are logarithmic numbers of the relative species abundance. The coloured bar in the legend has been converted back to species abundance counts. The species abundance counts indicate the abundance differences between the control plots and the OTCs. Blue colours tend to indicate a lower abundance inside the OTCs, while reddish colours indicate higher abundances inside the OTCs. A, B and C correspond to the three pastures followed by the sampling season. On the heatmap, species appear as morphospecies (MF). From left to right, they correspond to the following: MF74 Pseudoophonus rufipes (Coleoptera); MF6 Leiobunum blackwalli (Opiliones); MF56 Forficula auricularia (Dermaptera); MF F6 Tetramorium caespitum (Hymenoptera); MF 264 Anotylus nitidifrons (Coleoptera); MF 233 Oedothorax fuscus (Araneae); MF 262 Rugilus orbiculatus (Coleoptera); MF 32 Pterostichus vernalis (Coleoptera); MF F11 Solenopsis sp. (Hymenoptera); MF 246 Erigone dentipalpis (Araneae); MF 9 Ommatoiulus moreleti (Julida); MF 88 Ocypus olens (Coleoptera); MF F10 Hypoponera sp. (Hymenoptera); MF 37 Polydesmus coriaceus (Polydesmida); MF 1006 Lithobius sp. (Lithobiomorpha); MF 52 Cordalia obscura (Coleoptera); MF 66 Amischa analis (Coleoptera); MF F2 Hypoponera eduardi (Hymenoptera); MF 1620 Notiophilus quadripunctatus (Coleoptera); MF 33 Homalenotus coriaceus (Opiliones).

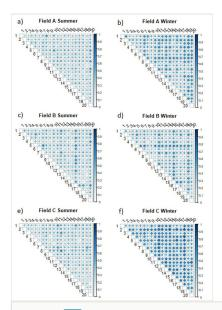


Figure 5. doi

Heatmaps of the dissimilarities from the pairwise beta diversity analyses with using a Jaccard index a) Field A in summer, b) Field A in winter, c) Field B in summer, d) Field B in winter, e), Field C in summer, f) Field C in winter. Numbers 1 to 10 correspond to the 10 Control plots and 11 to 20 correspond to the 10 OTCs. Colour scale ranging from light to dark blue indicates increasing levels of dissimilarity. On the right side of the heatmap, the legend colour shows the dissimilarity values and the corresponding colours.

When GLMMs were applied to a subset of the data containing beetles only, the results indicated a significant negative effect of OTC treatment on both the beetles' abundance (estimate = -0.36, SE = 0.07, t = -5.39, p < 0.001) and species richness (estimate = -0.102, SE = 0.039, t = -2.619, p = 0.01). The variance components showed that the effect of the season accounted for a small, but significant proportion of the variance of beetle abundance (0.35, SE = 0.12), while the variance components of the beetle species richness GLMM highlighted a significant seasonal variation in beetle species richness (variance < 0.001, SD < 0.001). This indicates that there was a significant seasonal variability both in beetles' richness and abundance.

For spiders, the abundance was significantly lower in OTC treatments (estimate = -0.23, SE = 0.11, t = -2.10, p < 0.001). On the other hand, OTCs had a significantly positive effect on spider richness (estimate = 0.11, SE = 0.04, t = 3.03, p < 0.001).

# Effects of OTC treatment on species relative abundance patterns

The analysis of the Hill number series (Table 1) found no significant difference in the exponential of the Shannon entropy (q = 1) between the control and OTC plots either for all arthropods or for beetles. This value, however, showed a highly significant difference for spiders (p = 0.002). Diversity curves (Gotelli and Chao 2013) (Suppl. material 1, Suppl.

material 2, Suppl. material 3) highlighted a trend for a higher evenness of spider communities inside OTCs.

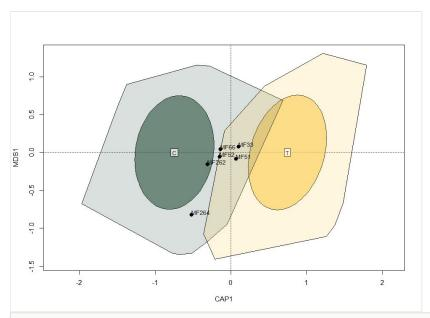


Figure 6. doi

Partial distance-based redundancy analysis. Coloured hulls represent the ordination space in which all samples are included and ellipses represent areas in which 75% of the samples are included. Green colour (C) corresponds to control and yellow colour (T) corresponds to the OTC treatment. Species most responsible for differences between treatments are marked: MF33 Homalenotus coriaceus (Simon, 1879); MF51 Paranchus albipes (Fabricius, 1796); MF52 Cordalia obscura (Gravenhorst, 1802); MF66 Amischa analis (Gravenhorst, 1802); MF262 Rugilus orbiculatus (Paykull, 1789); MF264 Anotylus nitidifrons (Wollaston, 1871).

For q = 2, which represents the inverse of the Simpson index, there was a significant difference between the control and OTC plots for spiders (p = 0.021). However, there was no significant difference between the control and OTC plots for beetles and when considering all arthropods.

For q = 3, which represents the inverse of the Berger-Parker index, there was no significant difference between the control and OTC plots for all arthropods, beetles or spiders.

#### Discussion

Disentangling the impact of temperature increase on biodiversity patterns in agroecosystems constitutes a fundamental research challenge. During this short-term experiment, we simulated an increase in temperature using OTCs and tested the impacts on arthropods occurring on intensively-grazed Azorean pastures.

Table 1.

Results of the t-value extracted from the glmmPQL in order to compare Hill Number values considering all arthropods, beetles and spiders. Hill number q1 represents the exponential of the Shannon entropy index, whilst q2 and q3 correspond to the inverse Simpson index and the inverse Berger-Parker index, respectively. t-values indicate the trends (negative or positive) inside the OTCs.

	All arthropods		Beetles		Spiders	
	t-value	p-value	t-value	p-value	t-value	p-value
q1	-0.069	0.945	-1.893	0.061	3.226	0.002
q2	-0.345	0.731	-1.818	0.072	2.33	0.021
q3	0.096	0.923	-1.801	0.074	1.862	0.065

Most of the species we caught were introduced, commonly distributed in agroecosystems. Indeed, since highly-disturbed habitats, such as Azorean intensive pastures, mainly select for species with high dispersal capacities which can rapidly colonise ecosystems and respond to disturbances, less flexible indigenous species often have a competitive disadvantage and the presence of one or few dominant exotic species is common (Cardoso et al. 2009, Meijer et al. 2011, Rigal et al. 2017).

The OTCs had a significant negative effect on both the abundance and diversity of arthropods, suggesting that increased-temperature environments are less favourable for most arthropods in these pastures. Additionally, the study found that treatment effect was not uniform for all arthropods, but differed between taxa, with beetles and spiders showing different trends under the OTC treatment. Consequently, some taxa may be more vulnerable to global warming than others, which, in turn may influence the ecosystem services they deliver or the disservices they cause. Indeed, Thakur et al. (2017) found that warming can increase predation effects and reduce the co-existence of prey, while Moss and Evans (2022) demonstrate how it can negatively impact arable farming systems, potentially harming wildflowers and insects that rely on them. In addition, Skendžić et al. (2021) suggest that warming can also lead to an increase in pest abundance and promote the spread of invasive species.

# Effects of OTCs on species composition on arthropods and abundances patterns

Our results indicate that the composition of the entire arthropods community was impacted by the OTC treatment. Although the richness of the overall community was not affected, in the case of particular taxa, we noticed signs of changes that should be confirmed over much needed long-term experiments.

Indeed, some common agroecosystems species, such as Paranchus albipes, Cordalia obscura, Amischa analis, Rugilus orbiculatus, Anotylus nitidifrons and Homalenotus

coriaceus, contributed disproportionately more to the observed differences than other species.

Beetles' richness (mostly composed of carabids and rove beetles) was lower inside the OTCs and they were found to be more diverse in control plots. Although Thiele (1977) identified temperature and humidity amongst the most influential abiotic factors for carabid populations, a direct avoidance of warmer sites was not reported. Several carabid species, however, have been reported to decline with warming (Müller-Kroehling et al. 2014) and, since most ground beetle species inhabiting agricultural fields are mostly eurytopic and present a considerable dispersal ability (Holland 2002), they likely can avoid unsuitably hot areas. Rove beetles, similarly to carabids, have good dispersal abilities (Halder 2013) and the capacity to avoid unsuitable areas. They, on the other hand, are often thermophilous and tend to develop faster in higher temperatures than in colder conditions (Irmler et al. 2018).

In contrast to beetles, spiders' richness (which belong mostly to the linyphiids) was higher inside the OTCs. This could be explained by a higher plant biomass and vegetation structural complexity inside the OTCs in our experiment (Melo et al. 2022) which favours a greater diversity of predators and, therefore, of spiders. Indeed, Borges and Brown (2001) and Borges and Brown (2004) found that, in Azorean pastures, linyphiids, that build their web close to the ground, tend to occur more in dense and structurally diverse grass that provide more structure for shelters and web attachments. In our experiment, the main linyphiid species sampled were Oedothorax fuscus (Blackwall, 1834), Erigone dentipalpis (Wider, 1834), Erigone atra Blackwall, 1833, Erigone autumnalis Emerton, 1882 and Tenuiphantes tenuis (Blackwall, 1852) which are agrobiont species very common in cultivated areas, agroecosystems and disturbed areas (Downie et al. 2000, Thorbek et al. 2003, Blandenier 2009, Harper 2020). On the other hand, no effect of the vegetation was observed in other taxa in our experiment. This might be due to the fact that pitfalls traps catch ground-dwelling taxa and species that live in higher strata of the vegetation were not the target of our experiment. If sampling had been conducted in the upper layers of vegetation, with greater plant biomass, higher arthropod abundances could also have been expected (Prather and Kaspari 2019, Prather et al. 2020).

The overall abundance, as well as that of beetles and spiders, were negatively impacted by the OTCs. Yet, the responses of different arthropod groups cannot be easily generalised. Indeed, in our study, the diversity of spider increased inside the OTCs, whilst that of beetles decreased. Thus, in Azorean pastures, spiders and beetles appear to respond differently to an increase in temperature.

Our study agrees with Kwon et al. (2015) who showed that more beetle species will decrease rather than increase as the climate warms. Although, in their paper, Kwon et al. (2015) report a decrease of the rove beetle species *Ocypus coreanus* with warming climate, this contradicts our results where *O. olens*, a species from the same genus, was found in higher abundances in treated plots. Therefore, the two species seemingly react differently to abiotic changes.

Besides taxa responding differently to the heating treatment, the community composition also showed seasonal differences: we observed higher beta diversity values in winter when all species were considered in the community. This pattern might be explained by the fact that most arthropods in the Azores have a reduced abundance during the winter and tend to peak during the summer (Borges 1995, Borges et al. 2017) and the fewer individuals in samples allow a greater influence of stochastic processes in community assembly, which, in turn, might create more disparities between plots.

# Effects of OTCs on species' relative abundances patterns

Species diversity is influenced not only by the number of species present in a community and their overall abundances, but also how individuals are distributed amongst those species. Although other studies, in which similar taxa were monitored as our experiment, found that certain species of ground beetles, spiders and Hemiptera became superabundant and the evenness declined with the rise in temperature (Buchholz et al. 2012, Høye et al. 2021, Skendžić et al. 2021), our results did not show this pattern. In our study, the Berger-Parker indexes did not reveal a clear dominance pattern and our results agree with those of Tsafack et al. (2019), who observed a negative effect of temperature on dominant arthropods in northern Chinese grasslands. Furthermore, OTCs had a significantly positive impact on spider evenness, suggesting that the treatment is promoting the survival and persistence of a wide range of spider species, rather than just a few dominant species. This may be caused by either the changes in microclimatic conditions or vegetation structure caused by the OTC (e.g. higher plant biomass, Borges and Brown (2001), Borges and Brown (2004)) which could provide more favourable conditions for some species.

Yet, this reduction in dominance and the increase in evenness, was statistically significant for spiders only. Indeed, even though a decrease in beetle abundance was observed with the GLMMs, Hill number analysis surprisingly did not reveal statistical differences and neither it did when all arthropods were considered. Other taxa not analysed here separately or differences between species' ecology could also play a role in masking the trends.

Indeed, as our results showed, responses to increased temperature can be variable from one taxonomic group to the other and from one species to the other. Undoubtedly, species balance between their responses to higher temperature in the altered environment, their optimum thermal conditions and resource (e.g. food or habitat) availability and this balance highly depends on species' traits. Paler et al. (2021) found variations in beetle diversity with OTCs treatment when looking at their feeding behaviour, body size and colour. Moreover, as arthropods are ectotherms, changes in their physiology and metabolism under heat stress can depend on their developmental stages or locomotion capacities (Garcia and Clusella-Trullas 2019). Diel activity may also have an impact on the arthropod responses to increased temperature and nocturnal species can be less prone to daylight heat effects than diurnal ones because they remain hidden from the direct solar exposition and extreme temperatures (Thiele 1977). Altogether, considering species' ecology (i.e.

traits) is key for a mechanistic understanding of the processes driving community-wise adaptations to warming. Thus, to disentangle the impacts of OTCs on the arthropod community, future investigation focusing on functional traits are necessary.

This can be particularly important with species of great economic importance (e.g. pests or natural enemies). For example, in the context of increased temperature, Hannigan et al. (2022) observed that the pest *Sitona gressorius* (Fabricius, 1792) has its activity (dispersal and feeding rate) increased. With climate change, this represents a risk of pest spreading in agroecosystems (Tubiello et al. 2008). A similar species in our study, *Sitona discoideus* Gyllenhal, 1834, that is also considered a plant pest in different parts of the world (Kean and Barlow 2002, Goldson et al. 2009), however, did not show a positively correlating abundance trend with the increasing temperature.

Additionally, since significant changes in species composition over a prolonged period can increase the probability of altered ecosystem functions (Cardinale et al. 2012), to monitor these changes and to clarify effects of temperature on arthropod communities on a larger temporal scale, longer-term experiments are increasingly needed.

Although our experiment was successful to predict some impacts of climate change on Azorean arthropods communities, some limitations may apply. The OTCs seems to have an indirect effect on the arthropod communities: they had an effect on the vegetation structure, particularly by increasing plant biomass (unpublished data), which may affect our results. These effects, however, need to be confirmed with further investigations. Moreover, Nash et al. (2013) warn that OTCs can reach extreme temperatures during the day that do not reflect the average increased temperature commonly used in climate change research. The two climate scenarios on which we based our experimental set-up (e.g. RCP 4.5 and RCP 8.5, PRAC 2017) are the intermediate and worst-case scenarios. Although these are widely used in climate change research, Pielke and Ritchie (2021) highlighted that overly emphasising the worst-case scenarios may potentially overestimate the impacts; thus, their assessment requires careful consideration and critical evaluation.

### Conclusions

Our results suggest that the simulated warming had a significant impact on arthropod communities in the study area, by affecting their species richness, evenness and dominance structure. However, the impact varies depending on the arthropod group or even from species to species.

Although our study provides some important insights into the impact of increased temperature on Azorean pasture arthropods, more research is needed to allow a deeper insight. For instance, the comparison of this result with a simulated increase in temperature along an altitudinal gradient, as well as a long-term study, could help to untangle the impacts of increased temperatures in varying environments and on species with different cold adaptations. In addition, more studies on the ecology and functional traits of selected

key species in Azorean pastures could help to predict general arthropod population trends for the future.

# **Acknowledgements**

We would like to thank Virginia Pires for allowing us to use pastures A and B. We would also like to thank Mauro Matos, a bachelor student on an intership, for his help in the field and for his efforts in organising the samples prior to species identification by the expert taxonomist (P.A.V.B.).

# Funding program

This investigation was funded by the project PASTURCLIM (ACORES-01-0145-FEDER-000082), financed by FEDER in 85% and by Azorean Public funds by 15% through Operational Programme Azores 2020. All authors were also funded by FCT-UIDB/00329/2020-2024 (Thematic Line 1 – integrated ecological assessment of environmental change on biodiversity) and Azores DRCT Pluriannual Funding (M1.1.A/FUNC.UI&D/010/2021-2024). SW is currently being funded by the Ph.D. Grant DRCT - M3.1.a/F/018/2020.

# Ethics and security

Ethical review and approval by University of Azores were waived for this study since it did not involve vertebrates.

#### **Author contributions**

Conceptualisation, S.W., P.A.V.B. and R.B.E.; investigation, S.W., C.D.M., N.T., G.P., P.A.V.B. and R.B.E.; species identification and nomenclature revision, P.A.V.B. and S.W.; formal analysis, S.W., N.T., G.P. and P.A.V.B.; writing—original draft preparation, S.W.; writing—review and editing, S.W., C.D.M., N.T., G.P., P.A.V.B. and R.B.E.; funding acquisition, R.B.E.; methodology, S.W., N.T., P.A.V.B. and R.B.E; resources, R.B.E. and P.A.V.B.; data curation, S.W. and P.A.V.B.; and project administration and supervision R.B.E. All authors interpreted the results and contributed to the final manuscript and S.W. led the writing of the manuscript. All authors have read and agreed to the published version of the manuscript.

#### Conflicts of interest

The authors have declared that no competing interests exist.

**Disclaimer:** This article is (co-)authored by any of the Editors-in-Chief, Managing Editors or their deputies in this journal.

#### References

- Allan E, Manning P, Alt F, Binkenstein J, Blaser S, Blüthgen N, Böhm S, Grassein F,
  Hölzel N, Klaus V, Kleinebecker T, Morris EK, Oelmann Y, Prati D, Renner S, Rillig M,
  Schaefer M, Schloter M, Schmitt B, Schöning I, Schrumpf M, Solly E, Sorkau E, Steckel
  J, Steffen-Dewenter I, Stempfhuber B, Tschapka M, Weiner C, Weisser W, Werner M,
  Westphal C, Wilcke W, Fischer M (2015) Land use intensification alters ecosystem
  multifunctionality via loss of biodiversity and changes to functional composition. Ecology
  Letters 18 (8): 834-843. <a href="https://doi.org/10.1111/ele.12469">https://doi.org/10.1111/ele.12469</a>
- Arnell NW, Lowe JA, Challinor AJ, Osborn TJ (2019) Global and regional impacts of climate change at different levels of global temperature increase. Climatic Change 155 (3): 377-391. <a href="https://doi.org/10.1007/s10584-019-02464-z">https://doi.org/10.1007/s10584-019-02464-z</a>
- Aronson E, McNulty S (2009) Appropriate experimental ecosystem warming methods by ecosystem, objective, and practicality. Agricultural and Forest Meteorology 149 (11): 1791-1799. https://doi.org/10.1016/j.agrformet.2009.06.007
- Banerjee S, Samanta S, Chakraborti PK (2018) Impact of climate change on coastal agro-ecosystems. In: Lichtfouse E (Ed.) Sustainable Agriculture Reviews. Vol. 33.
   Springer, Cham, 115–133 pp. https://doi.org/10.1007/978-3-319-99076-7\_4
- Barnett K, Facey S (2016) Grasslands, invertebrates, and precipitation: A review of the effects of climate change. Frontiers in Plant Science 7 <a href="https://doi.org/10.3389/fpls.2016.01196">https://doi.org/10.3389/fpls.2016.01196</a>
- Berauer BJ, Wilfahrt P, Reu B, Schuchardt M, Garcia-Franco N, Zistl-Schlingmann M, Dannenmann M, Kiese R, Kühnel A, Jentsch A (2020) Predicting forage quality of species-rich pasture grasslands using vis-NIRS to reveal effects of management intensity and climate change. Agriculture, Ecosystems & Environment 296 <a href="https://doi.org/10.1016/j.agee.2020.106929">https://doi.org/10.1016/j.agee.2020.106929</a>
- Blandenier G (2009) Ballooning of spiders (Araneae) in Switzerland: General results from an eleven-year survey. Arachnology 14 (7): 308-316. <a href="https://doi.org/10.13156/arac.2009.14.7.308">https://doi.org/10.13156/arac.2009.14.7.308</a>
- Borges P, Nunes R, Lamelas-López L, Pereira E, Costa R, Monjardino P, Lopes D, Soares A, Gil A, Rigal F, Ferrante M, Lövei G (2021) Monitoring arthropods in Azorean agroecosystems: the project AGRO-ECOSERVICES. Biodiversity Data Journal 9 https://doi.org/10.3897/bdj.9.e77548
- Borges P, Lamelas-Lopez L, Andrade R, Lhoumeau S, Vieira V, Soares A, Borges I, Boieiro M, Cardoso P, Crespo LC, Karsholt O, Schülke M, Serrano A, Quartau JA, Assing V (2022) An updated checklist of Azorean arthropods (Arthropoda). Biodiversity Data Journal 10 https://doi.org/10.3897/bdj.10.e97682
- Borges PA (1995) Seasonal activity of a ground-beetle (Coleoptera: Carabidae)
   assemblage in a remnant of a salty-lake from Terceira (Azores). Elytron 9: 65-75. URL:
   <a href="https://repositorio.uac.pt/bitstream/10400.3/1856/1/4">https://repositorio.uac.pt/bitstream/10400.3/1856/1/4</a> Borges Elytron 1995.pdf
- Borges PA, Brown VK (1999) Effect of island geological age on the arthropod species richness of Azorean pastures. Biological Journal of the Linnean Society 66 (3): 373-410. https://doi.org/10.1111/j.1095-8312.1999.tb01897.x
- Borges PA (2008) Distribution and abundance of arthropod species in pasture communities of three Azorean islands (Santa Maria, Terceira and Pico). Arquipelago –

- Life and Marine Sciences 25: 31-41. URL: https://www.okeanos.uac.pt/storage/2008/10/pp\_31\_41\_Borges\_25.pdf
- Borges PA, Pimentel R, Carvalho R, Nunes R, Wallon S, Borges RP, Ros-Prieto A
   (2017) Seasonal dynamics of arthropods in the humid native forests of Terceira Island
   (Azores). Arquipelago Life and Marine Sciences 34: 105-122.
- Borges PAV, Brown VK (2004) Arthropod community structure in pastures of an island archipelago (Azores): looking for local-regional species richness patterns at fine-scales.
   Bulletin of Entomological Research 94 (2): 111-21. https://doi.org/10.1079/ber2004289
- Borges PV, Brown V (2001) Phytophagous insects and web-building spiders in relation to pasture vegetation complexity. Ecography 24 (1): 68-82. <a href="https://doi.org/10.1034/j.1600-0587.2001.240109.x">https://doi.org/10.1034/j.1600-0587.2001.240109.x</a>
- Brito de Azevedo E, Santos Pereira L, Itier B (1999) Modelling the local climate in island environments: water balance applications. Agricultural Water Management 40: 393-403. https://doi.org/10.1016/s0378-3774(99)00012-8
- Brito de Azevedo EB, Pereira LS (1998) Modeling the local climate in islands environments: Orographic clouds cover PhD interdisciplinar landscape management (Ana Rodrigues). In: Schmenauer R, Bridman S (Eds) In Proceedings of the Modeling the local climate in islands environments. Orographic clouds cover. Ottawa, 433-436 pp.
- Buchholz S, Rolfsmeyer D, Schirmel J (2012) Simulating small-scale climate change effects-lessons from a short-term field manipulation experiment on grassland arthropods. Insect Science 20 (5): 662-670. <a href="https://doi.org/10.1111/j.1744-7917.2012.01556.x">https://doi.org/10.1111/j. 1744-7917.2012.01556.x</a>
- Cardinale B, Duffy JE, Gonzalez A, Hooper D, Perrings C, Venail P, Narwani A, Mace G, Tilman D, Wardle D, Kinzig A, Daily G, Loreau M, Grace J, Larigauderie A, Srivastava D, Naeem S (2012) Biodiversity loss and its impact on humanity. Nature 486 (7401): 59-67. https://doi.org/10.1038/nature11148
- Cardoso P, Aranda S, Lobo J, Dinis F, Gaspar C, Borges PV (2009) A spatial scale assessment of habitat effects on arthropod communities of an oceanic island. Acta Oecologica 35 (5): 590-597. https://doi.org/10.1016/j.actao.2009.05.005
- Clarke KR (1993) Non-parametric multivariate analyses of changes in community structure. Austral Ecology 18 (1): 117-143. <a href="https://doi.org/10.1111/j.1442-9993.1993.tb00438.x">https://doi.org/10.1111/j.1442-9993.1993.tb00438.x</a>
- Cook B, Mankin J, Anchukaitis K (2018) Climate change and drought: From past to future. Current Climate Change Reports 4 (2): 164-179. <a href="https://doi.org/10.1007/s40641-018-0093-2">https://doi.org/10.1007/s40641-018-0093-2</a>
- Craig CA, Feng S, Gilbertz S (2019) Water crisis, drought, and climate change in the southeast United States. Land Use Policy 88 <a href="https://doi.org/10.1016/j.landusepol.2019.104110">https://doi.org/10.1016/j.landusepol.2019.104110</a>
- Cruz JV, Monteiro da Câmara Pereira R, Moreira A (2007) Carta de Ocupação Do Solo Da Região Autónoma Dos Açores (Land use map of the autonomous region of the Azores). URL: <a href="http://ot.azores.gov.pt/Store/Inc/Cosa2007/COS.A\_RAA\_Relatorio.Pdf">http://ot.azores.gov.pt/Store/Inc/Cosa2007/COS.A\_RAA\_Relatorio.Pdf</a>
- Downie IS, Ribera I, McCracken DI, Wilson WL, Foster GN, Waterhouse A, Abernethy VJ, Murphy KJ (2000) Modelling populations of *Erigone atra* and *E. dentipalpis* (Araneae: Linyphiidae) across an agricultural gradient in Scotland. Agriculture, Ecosystems & Environment 80: 15-28. https://doi.org/10.1016/s0167-8809(00)00130-4
- Elahi E, Khalid Z, Tauni MZ, Zhang H, Lirong X (2022) Extreme weather events risk to crop-production and the adaptation of innovative management strategies to mitigate the

- risk: A retrospective survey of rural Punjab, Pakistan. Technovation 117 <a href="https://doi.org/10.1016/j.technovation.2021.102255">https://doi.org/10.1016/j.technovation.2021.102255</a>
- Ferrante M, Lövei G, Nunes R, Monjardino P, Lamelas-López L, Möller D, Soares AO, Borges PV (2023) Gains and losses in ecosystem services and disservices after converting native forest to agricultural land on an oceanic island. Basic and Applied Ecology 68: 1-12. <a href="https://doi.org/10.1016/j.baae.2022.11.010">https://doi.org/10.1016/j.baae.2022.11.010</a>
- Ferreira MT, Cardoso P, Borges PV, Gabriel R, de Azevedo EB, Reis F, Araújo M, Elias RB (2016) Effects of climate change on the distribution of indigenous species in oceanic islands (Azores). Climatic Change 138: 603-615. <a href="https://doi.org/10.1007/s10584-016-1754-6">https://doi.org/10.1007/s10584-016-1754-6</a>
- Ferreira MT, Cardoso P, Borges PV, Gabriel R, de Azevedo EB, Elias RB (2019)
   Correction: Implications of climate change to the design of protected areas: The case study of small islands (Azores). PLOS One 14 (7). <a href="https://doi.org/10.1371/journal.pone.0219583">https://doi.org/10.1371/journal.pone.0219583</a>
- Garcia R, Clusella-Trullas S (2019) Thermal landscape change as a driver of ectotherm responses to plant invasions. Proceedings of the Royal Society B: Biological Sciences 286 (1905). <a href="https://doi.org/10.1098/rspb.2019.1020">https://doi.org/10.1098/rspb.2019.1020</a>
- Gobbi M, Fontaneto D, De Bernardi F (2006) Influence of climate changes on animal communities in space and time: the case of spider assemblages along an alpine glacier foreland. Global Change Biology 12 (10): 1985-1992. <a href="https://doi.org/10.1111/j.1365-2486.2006.01236.x">https://doi.org/10.1111/j.1365-2486.2006.01236.x</a>
- Goldson SL, Frampton ER, Barratt BIP, Ferguson CM (2009) The seasonal biology of Sitona discoideus Gyllenhal (Coleoptera: Curculionidae), an introduced pest of New Zealand lucerne. Bulletin of Entomological Research 74 (2): 249-259. <a href="https://doi.org/10.1017/s000748530001138x">https://doi.org/10.1017/s000748530001138x</a>
- Gotelli NJ, Chao A (2013) Measuring and estimating species richness, species diversity, and biotic similarity from sampling data. In: S.A. L (Ed.) Encyclopedia of Biodiversity.
   Vol. 5. Elsevier Inc., Waltham, MA, 195-211 pp. <a href="https://doi.org/10.1016/">https://doi.org/10.1016/</a>
   B978-0-12-384719-5.00424-X
- Government of the Azores (2023) Relatório Do Estado Do Ambiente Dos Açores (Report on the state of the environment of the Azores). <a href="http://rea.azores.gov.pt/reaa/36/agricultura-e-recursos-florestais/717/sintese">http://rea.azores.gov.pt/reaa/36/agricultura-e-recursos-florestais/717/sintese</a>. Accessed on: 2023-5-30.
- Habibullah MS, Din BH, Tan S, Zahid H (2021) Impact of climate change on biodiversity loss: global evidence. Environmental Science and Pollution Research 29 (1): 1073-1086. <a href="https://doi.org/10.1007/s11356-021-15702-8">https://doi.org/10.1007/s11356-021-15702-8</a>
- Hågvar S, Klanderud K (2009) Effect of simulated environmental change on alpine soil arthropods. Global Change Biology 15 (12): 2972-2980. <a href="https://doi.org/10.1111/j.1365-2486.2009.01926.x">https://doi.org/10.1111/j. 1365-2486.2009.01926.x</a>
- Halder A (2013) Distribution of natural enemies in herbivores of oilseed rape fields in Sweden. International Journal of Agricultural Research, Innovation and Technology 1: 29-36. <a href="https://doi.org/10.3329/ijarit.v1i1-2.13927">https://doi.org/10.3329/ijarit.v1i1-2.13927</a>
- Hannigan S, Nendel C, Krull M (2022) Effects of temperature on the movement and feeding behaviour of the large lupine beetle, Sitona gressorius. Journal of Pest Science 96 (1): 389-402. https://doi.org/10.1007/s10340-022-01510-7
- Harper AE (2020) The influence of soil tillage intensity on extended phenotypes and predator dynamics of *Tenuiphantes tenuis* and Linyphiidae spp. University of Central Lancashire URL: https://clok.uclan.ac.uk/

- 38691/1/38691%20Anna%20Elizabeth%20Harper\_Combined%20Final%20Thesis\_17th%20September%202020.pdf
- Hart E, Christofides S, Davies T, Stevens PR, Creevey C, Müller C, Rogers H,
  Kingston-Smith A (2022) Author Correction: Forage grass growth under future climate
  change scenarios affects fermentation and ruminant efficiency. Scientific Reports 12 (1).
  <a href="https://doi.org/10.1038/s41598-022-21958-y">https://doi.org/10.1038/s41598-022-21958-y</a>
- Harter DV, Irl SH, Seo B, Steinbauer M, Gillespie R, Triantis K, Fernández-Palacios J, Beierkuhnlein C (2015) Impacts of global climate change on the floras of oceanic islands – Projections, implications and current knowledge. Perspectives in Plant Ecology, Evolution and Systematics 17 (2): 160-183. <a href="https://doi.org/10.1016/j.ppees.2015.01.003">https://doi.org/10.1016/j.ppees.2015.01.003</a>
- Hettiarachchi S, Wasko C, Sharma A (2018) Increase in flood risk resulting from climate change in a developed urban watershed the role of storm temporal patterns.
   Hydrology and Earth System Sciences 22 (3): 2041-2056. <a href="https://doi.org/10.5194/">https://doi.org/10.5194/</a>
   hess-22-2041-2018
- Holland J (2002) Carabid beetles: Their ecology, survival and use in agroecosystems.
   In: Holland JM (Ed.) The agroecology of carabid beetles. Intercept Limited [ISBN 1898298769].
- Hollister R, Elphinstone C, Henry GR, Bjorkman A, Klanderud K, Björk R, Björkman M, Bokhorst S, Carbognani M, Cooper E, Dorrepaal E, Elmendorf S, Fetcher N, Gallois E, Guðmundsson J, Healey N, Jónsdóttir IS, Klarenberg I, Oberbauer S, Macek P, May J, Mereghetti A, Molau U, Petraglia A, Rinnan R, Rixen C, Wookey P (2022) A review of open top chamber (OTC) performance across the ITEX Network. Arctic Science <a href="https://doi.org/10.1139/as-2022-0030">https://doi.org/10.1139/as-2022-0030</a>
- Høye T, Loboda S, Koltz A, Gillespie MK, Bowden J, Schmidt N (2021) Nonlinear trends in abundance and diversity and complex responses to climate change in Arctic arthropods. Proceedings of the National Academy of Sciences 118 (2). <a href="https://doi.org/10.1073/pnas.2002557117">https://doi.org/10.1073/pnas.2002557117</a>
- Irmler U, Klimaszewski J, Betz O (2018) Biology of rove beetles (Staphylinidae): Life history, evolution, ecology and distribution. Springer International Publishing [ISBN 9783319702575] https://doi.org/10.1007/978-3-319-70257-5
- Kean J, Barlow N (2002) A spatial model for the successful biological control of Sitona discoideus by Microctonus aethiopoides. Journal of Applied Ecology 38 (1): 162-169. https://doi.org/10.1046/j.1365-2664.2001.00579.x
- Kwon T, Lee CM, Kim S (2015) Prediction of abundance of beetles according to climate warming in South Korea. Journal of Asia-Pacific Biodiversity 8 (1): 7-30. <a href="https://doi.org/10.1016/j.japb.2015.01.001">https://doi.org/10.1016/j.japb.2015.01.001</a>
- Legendre P, Anderson M (1999) Distance-based redundancy analysis: testing
  multispecies responses in multifactorial ecological experiments. Ecological Monographs
  69 (1): 1-24. https://doi.org/10.1890/0012-9615(1999)069[0001:dbratm]2.0.co;2
- Massot A, et al. (2015) Directorate-General for Internal Policies Policy Department B: Structural and cohesion policies agriculture and rural development. The agriculture of the Azores Islands (COMAGRI Delegation) study. https://doi.org/10.2861/697489
- Meijer SS, Whittaker RJ, Borges PA (2011) The effects of land-use change on arthropod richness and abundance on Santa Maria Island (Azores): Unmanaged plantations favour endemic beetles. Journal of Insect Conservation 15: 505-522. <a href="https://doi.org/10.1007/s10841-010-9330-2">https://doi.org/10.1007/s10841-010-9330-2</a>

- Melo C, Maduro Dias CAM, Wallon S, Borba AS, Madruga J, Borges PV, Ferreira M, Elias R (2022) Influence of climate variability and soil fertility on the forage quality and productivity in Azorean pastures. Agriculture 12 (3). <a href="https://doi.org/10.3390/agriculture12030358">https://doi.org/10.3390/agriculture12030358</a>
- Molina-Montenegro M, Briones R, Cavieres L (2008) Does global warming induce segregation among alien and native beetle species in a mountain-top? Ecological Research 24 (1): 31-36. https://doi.org/10.1007/s11284-008-0477-1
- Moss E, Evans D (2022) Experimental climate warming reduces floral resources and alters insect visitation and wildflower seed set in a cereal agro-ecosystem. Frontiers in Plant Science 13 https://doi.org/10.3389/fpls.2022.826205
- Müller-Kroehling S, Jantsch M, Fischer H, Fischer A (2014) Modelling the effects of global warming on the ground beetle (Coleoptera: Carabidae) fauna of beech forests in Bavaria, Germany. European Journal of Entomology 111 (1): 35-49. <a href="https://doi.org/10.14411/eje.2014.005">https://doi.org/10.14411/eje.2014.005</a>
- Myhre G, Alterskjær K, Stjern CW, Hodnebrog Ø, Marelle L, Samset BH, Sillmann J, Schaller N, Fischer E, Schulz M, Stohl A (2019) Frequency of extreme precipitation increases extensively with event rareness under global warming. Scientific Reports 9 (1). https://doi.org/10.1038/s41598-019-52277-4
- Nash M, Griffin P, Hoffmann A (2013) Inconsistent responses of alpine arthropod communities to experimental warming and thermal gradients. Climate Research 55 (3): 227-237. <a href="https://doi.org/10.3354/cr01136">https://doi.org/10.3354/cr01136</a>
- Nurse LA, McLean RF, Agard Trinidad J, Pascal Briguglio L, et al. (2014) Small Islands.
   In: Spencer T, Yasuhara K (Eds) Climate Change 2014: Impacts, Adaptation, and Vulnerability. Part B: Regional Aspects. Contribution of Working Group II to the Fifth Assessment Report of the Intergovernmental Panel on Climate Change. Cambridge University Press, United Kingdom and New York, 1613-1654 pp. URL: <a href="https://www.researchgate.net/publication/">https://www.researchgate.net/publication/</a>
  - 272791502 Chapter 29 Small islands In Climate Change 2014 Impacts Adaptation and Vulnera Ohba M, Sugimoto S (2018) Differences in climate change impacts between weather
- Onba M, Sugimoto S (2018) Differences in climate change impacts between weather patterns: possible effects on spatial heterogeneous changes in future extreme rainfall.
   Climate Dynamics 52: 4177-4191. <a href="https://doi.org/10.1007/s00382-018-4374-1">https://doi.org/10.1007/s00382-018-4374-1</a>
- Oksanen J, et al. (2022) Vegan community ecology package. URL: <a href="https://cran.r-project.org/web/packages/vegan/vegan.pdf">https://cran.r-project.org/web/packages/vegan/vegan.pdf</a>
- Paler K, Monks A, Leschen RB, Ward D (2021) Determining species diversity and functional traits of beetles for monitoring the effects of environmental change in the New Zealand alpine zone. Ecological Indicators 121 <a href="https://doi.org/10.1016/j.ecolind.2020.107100">https://doi.org/10.1016/j.ecolind.2020.107100</a>
- Papalexiou SM, Montanari A (2019) Global and regional increase of precipitation extremes under global warming. Water Resources Research 55 (6): 4901-4914. <a href="https://doi.org/10.1029/2018wr024067">https://doi.org/10.1029/2018wr024067</a>
- Patiño J, Mateo R, Zanatta F, Marquet A, Aranda S, Borges PV, Dirkse G, Gabriel R, Gonzalez-Mancebo J, Guisan A, Muñoz J, Sim-Sim M, Vanderpoorten A (2016) Climate threat on the Macaronesian endemic bryophyte flora. Scientific Reports 6 (1). <a href="https://doi.org/10.1038/srep29156">https://doi.org/10.1038/srep29156</a>
- Pielke R, Ritchie J (2021) Distorting the view of our climate future: The misuse and abuse of climate pathways and scenarios. Energy Research & Social Science 72 https://doi.org/10.1016/j.erss.2020.101890

- Pitta E, Zografou K, Poursanidis D, Chatzaki M (2019) Effects of climate on spider beta diversity across different Mediterranean habitat types. Biodiversity and Conservation 28 (14): 3971-3988. https://doi.org/10.1007/s10531-019-01860-2
- Portner H-, Roberts DC, Adams H, Adelekan I, Alder C, et al. (2022) Climate change
   2022: Impacts, adaptation and vulnerability. <a href="https://doi.org/10.1017/9781009325844.002">https://doi.org/10.1017/9781009325844.002</a>
- PRAC (2017) Programa Regional para as Alterações Climáticas dos Açores Impactes, Vulnerabilidades e Medidas de Adaptação para o Setor do Ordenamento do Território e Zonas Costeiras. URL: <a href="https://docs-agric.azores.gov.pt/portal/file">https://docs-agric.azores.gov.pt/portal/file</a>
   03-12-2019 16-42-03.9752264.pdf
- Prather R, Kaspari M (2019) Plants regulate grassland arthropod communities through biomass, quality, and habitat heterogeneity. Ecosphere 10 (10). <a href="https://doi.org/10.1002/ecs2.2909">https://doi.org/10.1002/ecs2.2909</a>
- Prather R, Castillioni K, Welti ER, Kaspari M, Souza L (2020) Abiotic factors and plant biomass, not plant diversity, strongly shape grassland arthropods under drought conditions. Ecology 101 (6). https://doi.org/10.1002/ecy.3033
- Reis J, Ponce Dentinho T (2015) Analysis of agricultural land uses through land suitability classes in Terceira Island, Azores, Portugal. International Journal of Agricultural Policy and Research 3 (4). <a href="https://doi.org/10.15739/ijapr.038">https://doi.org/10.15739/ijapr.038</a>
- Rigal F, Cardoso P, Lobo J, Triantis K, Whittaker R, Amorim I, Borges PV (2017)
   Functional traits of indigenous and exotic ground-dwelling arthropods show contrasting responses to land-use change in an oceanic island, Terceira, Azores. Diversity and Distributions 24 (1): 36-47. https://doi.org/10.1111/ddi.12655
- Santos FD, Valente MA, Miranda PM, Aguiar A, et al. (2004) Climate change scenarios in the Azores and Madeira Islands. World Resource Review 16 (4).
- Schoene DF, Bernier P (2012) Adapting forestry and forests to climate change: A
  challenge to change the paradigm. Forest Policy and Economics 24: 12-19. <a href="https://doi.org/10.1016/j.forpol.2011.04.007">https://doi.org/10.1016/j.forpol.2011.04.007</a>
- Sharma HC, Dhillon MK (2018) Climate change effects on arthropod diversity and its implications for pest management and sustainable crop production. In: Hatfield J, Sivakumar MK, Prueger J (Eds) Agroclimatology: Linking agriculture to climate. 2018, 60. 595–619 pp. [ISBN 9780891183587]. https://doi.org/10.1017/9781009325844.002
- Skendžić S, Zovko M, Živković IP, Lešić V, Lemić D (2021) The impact of climate change on agricultural insect pests. Insects 12 (5). <a href="https://doi.org/10.3390/insects12050440">https://doi.org/10.3390/insects12050440</a>
- Sohlström E, Brose U, van Klink R, Rall B, Rosenbaum B, Schädler M, Barnes A (2022)
   Future climate and land-use intensification modify arthropod community structure.

   Agriculture, Ecosystems & Environment 327 <a href="https://doi.org/10.1016/j.agee.2021.107830">https://doi.org/10.1016/j.agee.2021.107830</a>
- Taylor S, Kumar L (2016) Global climate change impacts on Pacific islands terrestrial biodiversity: A review. Tropical Conservation Science 9 (1): 203-223. <a href="https://doi.org/10.1177/194008291600900111">https://doi.org/10.1177/194008291600900111</a>
- Thakur M, Künne T, Griffin J, Eisenhauer N (2017) Warming magnifies predation and reduces prey coexistence in a model litter arthropod system. Proceedings of the Royal Society B: Biological Sciences 284 (1851). https://doi.org/10.1098/rspb.2016.2570
- Thiele HU (1977) Carabid beetles in their environments. A study on habitat selection by adaptations in physiology and behaviour. Zoophysiology and Ecology 10.
- Thorbek P, Sunderland KD, Topping CJ (2003) Eggsac development rates and phenology of agrobiont linyphiid spiders in relation to temperature. Entomologia

Experimentalis et Applicata 109 (2): 89-100. <a href="https://doi.org/10.1046/j.1570-7458.2003.00092.x">https://doi.org/10.1046/j.1570-7458.2003.00092.x</a>

- Tsafack N, Xie Y, Wang X, Fattorini S (2019) Influence of climate and local habitat characteristics on carabid beetle abundance and diversity in Northern Chinese steppes. Insects 11 (1). https://doi.org/10.3390/insects11010019
- Tubiello FN, Soussana JF, Mark Howden S (2008) Crop and pasture response to climate change. Proceedings of the National Academy of Sciences 104 (50): 19686-90. https://doi.org/10.1073/pnas.0701728104
- Venables WN, Ripley BD (2002) Modern applied statistics with S. Springer, New York.
   [ISBN 978-1-4419-3008-8] https://doi.org/10.1007/978-0-387-21706-2
- Vogiatzakis IN, Mannion AM, Sarris D (2016) Mediterranean island biodiversity and climate change: the last 10,000 years and the future. Biodiversity and Conservation 25 (13): 2597-2627. https://doi.org/10.1007/s10531-016-1204-9
- Wallon S, Elias RB, Borges PA (2023) Monitoring grassland's arthropods in a in situ climate change experimentation. 1.4. Universidade dos Açores. URL: <a href="https://doi.org/10.15468/u2xh5g">https://doi.org/10.15468/u2xh5g</a>
- Yin J, Gentine P, Zhou S, Sullivan S, Wang R, Zhang Y, Guo S (2018) Large increase in global storm runoff extremes driven by climate and anthropogenic changes. Nature Communications 9 (1). https://doi.org/10.1038/s41467-018-06765-2
- Zhang W, Ricketts T, Kremen C, Carney K, Swinton S (2007) Ecosystem services and dis-services to agriculture. Ecological Economics 64 (2): 253-260. <a href="https://doi.org/10.1016/j.ecolecon.2007.02.024">https://doi.org/10.1016/j.ecolecon.2007.02.024</a>

# Supplementary materials

Suppl. material 1: Diversity curves using Hill numbers for arthropod assemblages in the Fields A, B and C for both seasons, winter and summer doi

Authors: Sophie Wallon, Noelline Tsafack, Gabor Pozsgai, Catarina D. Melo, Paulo A. V. Borges

and Rui B. Elias

Data type: image

**Brief description:** Diversity curves using Hill numbers for arthropod assemblages in the Fields A, B and C for both seasons, winter and summer. a) FAW: Field A Winter; b) FAS: Field A Summer; c) FBW: Field B Winter; d) FBS: Field B Summer; e) FCW: Field C Winter; f) FCS: Field C Summer. q orders are shown on the x axis, q0 = species richness; q1 = exponential Shannon diversity index; q2 = inverse Simpson diversity; q3 = inverse Berger-Parker diversity and their corresponding value on the y axis. Blue curves correspond to the control plots and green dotted curves to the OTCs plots.

Download file (204.25 kb)

# Suppl. material 2: Diversity curves using Hill numbers for beetle assemblages in the Field A, B and C for both seasons, winter and summer doi

Authors: Sophie Wallon, Noelline Tsafack, Gabor Pozsgai, Catarina D. Melo, Paulo A. V. Borges

and Rui B. Elias

Data type: image

**Brief description:** Diversity curves using Hill numbers for beetle assemblages in the Fields A, B and C for both seasons, winter and summer. a) FAW: Field A Winter; b) FAS: Field A Summer; c) FBW: Field B Winter; d) FBS: Field B Summer; e) FCW: Field C Winter; f) FCS: Field C Summer. q orders are shown on the x axis, q0 = species richness; q1 = exponential Shannon diversity index; q2 = inverse Simpson diversity; q3 = inverse Berger-Parker diversity and their corresponding value on the y axis. Blue curves correspond to the control plots and green dotted curves to the OTCs plots.

Download file (221.53 kb)

# Suppl. material 3: Diversity curves using Hill numbers for spider assemblages in the Fields A, B and C for both seasons, winter and summer doi

Authors: Sophie Wallon, Noelline Tsafack, Gabor Pozsgai, Catarina D. Melo, Paulo A. V. Borges

and Rui B. Elias

Data type: image

**Brief description:** Diversity curves using Hill numbers for spider assemblages in the Fields A, B and C for both seasons, winter and summer. a) FAW: Field A Winter; b) FAS: Field A Summer; c) FBW: Field B Winter; d) FBS: Field B Summer; e) FCW: Field C Winter; f) FCS: Field C Summer. q orders are shown on the x axis, q0 = species richness; q1 = exponential Shannon diversity index; <math>q2 = inverse Simpson diversity; q3 = inverse Berger-Parker diversity and their corresponding value on the y axis. Blue curves correspond to the control plots and green dotted curves to the OTCs plots.

Download file (218.09 kb)