

Taxonomic Paper

First record of the genus *Olepa* Watson, 1980 from China (Lepidoptera, Erebidae, Arctiinae, Arctiini)

Yulong Zhang[‡], Siyao Huang[‡], Min Wang[‡]

‡ South China Agricultural University, Guangzhou, China

Corresponding author: Min Wang (minwang@scau.edu.cn)

Academic editor: Shinichi Nakahara

Received: 18 Nov 2021 | Accepted: 06 Feb 2022 | Published: 14 Feb 2022

Citation: Zhang Y, Huang S, Wang M (2022) First record of the genus Olepa Watson, 1980 from China

(Lepidoptera, Erebidae, Arctiinae, Arctiini). Biodiversity Data Journal 10: e78167.

https://doi.org/10.3897/BDJ.10.e78167

Abstract

Background

The tribe Arctiini is a species-rich tribe of the subfamily Arctiinae of the family Erebidae. The genus *Olepa* Watson, 1980 is distributed in the Oriental and Palearctic Regions and the diversity reaches its peak in south Asia.

New information

We herein describe the first record of the genus *Olepa* from China and re-describe *Olepa ricini* (Fabricius, 1775), together with illustrations of its adult and male genitalia. Furthermore, based on an analysis of 658-bp COI barcoding sequences, together with morphological studies, we consider that *Olepa schleini* Witt et al., 2005 **syn. n.** is a new synonym of *O. ricini*.

[©] Zhang Y et al. This is an open access article distributed under the terms of the Creative Commons Attribution License (CC BY 4.0), which permits unrestricted use, distribution, and reproduction in any medium, provided the original author and source are credited.

Keywords

Guangdong, Hainan, molecular analysis, venation, genitalia, synonym

Introduction

The genus Olepa was originally established by Watson (1980) as a replacement name for the genus Alope Walker, 1855 [preoccupied by Alope White, 1847 (Crustacea)] with Alope ocellifera Walker, 1855 as the type species. Orhant (1986) carried out a taxonomic review of the Olepa ricini Fabricius, 1775 species group, restored the specific status of O. ocellifera Walker and O. clavatus Swinhoe and described four new species from southern India and Sri Lanka. Subsequently, Orhant (2000) added a new species from north-eastern India and divided the genus Olepa into two species groups, based on differences in male genitalia. Subsequent studies revealed three additional species from western Asia, India and Indochina (Witt et al. 2005, Dubatolov 2011, Orhant 2012) and, later, Singh and Singh (2013) revised the internal structure of the genus and described four subgenera (*Ricinia*, Pseudoolepa, Orhanta and Cornutia). Two species, namely O. neumuthi and O. toulgoeti, were treated as the synonyms of O. ricini and O. clavatus, respectively. Recently, Kalawate et al. (Kalawate et al. 2020a, Kalawate et al. 2020b) described further five new taxa from India and restored O. toulgoeti as a valid species. Therefore, currently the genus Olepa is comprised of four subgenera, 14 species and two subspecies, which are widely distributed from western Asia to Indochina, while without any record from China. However, during a study of the Lepidoptera collection in the South China Agricultural University, we discovered four specimens of this genus that represent the first records of Olepa from China and they belong to the same species, O. ricini. Moreover, based on our molecular and morphology studies, we concluded that O. schleini, which was described from Israel, should be a synonym of O. ricini. Thus, the current paper is dedicated to the report of the first record of the genus Olepa from China with synonymising of O. schleini with O. ricini.

Materials and methods

Morphological study. We photographed the adults using a Sony DSC-RX100 v1.00 camera. To study the wing venation, the wings were removed from the thorax and cleaned with a 1:1 mixture of bleaching liquid. A Nikon D750 camera was used to photograph the venation. Abdomens were removed and macerated in hot 10% sodium hydroxide (NaOH) solution for examination of male genitalia, photographs of which were taken under a Keyence VHX-5000 digital microscope. Terminology of adult and genitalia follows Fang (2000).

Molecular phylogenetic analysis. We selected 19 samples representing the species of *Olepa* as the ingroup and, for the outgroup, we used *Trischalis aureoplagiata* and *Cyclosiella spiralis* (two species of the tribe Lithosiini of the subfamily Arctiinae). We sequenced four specimens from China and the remaining sequences were obtained from GenBank and Bold Systems. DNA was extracted from two or three legs of dried adult

specimens using a TIANamp Genomic DNA Kit (Tiangen, Guangzhou, China) following the manufacturer's instructions. We amplified a single mitochondrial gene (a 658-bp fragment of COI) using the general primers 1490-2198 (Folmer et al. 1994). The amplification protocol follows Hou et al. (2021). Sequences were aligned using Clustal W (Thompson 1997) and edited manually using MEGA 7.0 (Kumar et al. 2016). Maximum Likelihood analyses, shown in Fig. 4, were performed using IQ-tree v. 1.6.12 (Trifinopoulos et al. 2016) with the branch support values evaluated by 1000 ultrafast bootstrap (UFBS) replicates (Trifinopoulos et al. 2016) on the web server (http://iqtree.cibiv.univie.ac.at/), the best-fit model used being automatically selected by IQ-TREE (TIM2+F+I chosen according to Bayesian Information Criterion). New sequences have been deposited in GenBank (Table 1).

Table 1. Voucher information and accession numbers for the specimens in this study.						
Taxon	Locality	Date	Voucher Number	Accession Number		
Olepa ricini	China	24-IX-2020	SCAU Ole01	OK576935		
Olepa ricini	China	14-IX-2021	SCAU Ole02	OK576936		
Olepa ricini	China	1-X-2021	SCAU Ole03	OK576937		
Olepa ricini	China	13-VII-2020	SCAU Ole04	OK576938		
Olepa schleini	Israel	19-VII-2005	DNATAX02723	AM050270*		
Olepa schleini	Israel	19-VII-2005	DNATAX02724	AM050271*		
Olepa schleini	Israel	19-VII-2005	DNATAX02725	AM050272*		
Olepa schleini	India	07-X-2017	ZSI_WRC_L_2029	DBFWG011-21 ⁺		
Olepa schleini	India	24-II-2019	MOGSJ 03	DBEM003-20 ⁺		
Olepa schleini	India	04-VII-2019	ZSI_WRC_L_2028	DBFWG004-20 ⁺		
Olepa suryamal	India	07-X-2017	ZSI_WRC_L_2148	DBFWG006-21 ⁺		
Olepa suryamal	India	07-X-2017	ZSI_WRC_L_2149	DBFWG007-21 ⁺		
Olepa suryamal	India	07-X-2017	ZSI_WRC_L_2150	DBFWG012-21 ⁺		
Olepa zedesi	India	23-VIII-2017	ZSI_WRC_L_2154	DBFWG009-21 ⁺		
Olepa zedesi	India	17-VIII-2017	ZSI_WRC_L_2155	DBFWG010-21 ⁺		
Olepa ricini	India	N/A	N/A	KY559102*		
Olepa ricini	India	05-XII-2012	RO_Olepric-1	KX371816*		
Olepa toulgoeti	India	4-IV-1997	DNATAX02741	AM050285*		
Olepa toulgoeti	India	4-IV-1997	DNATAX02742	AM050286*		
Trischalis aureoplagiata	Australia	15-III-1992	10ANIC-00599	HQ921017*		

Taxon	Locality	Date	Voucher Number	Accession Number
Cyclosiella spiralis	Malaysia	18-V-2014	BIOUG14394-C09	LEPMY1189 ⁺

^{*} Indicates that the gene sequence was downloaded from NCBI, * Indicates that the gene sequence was downloaded from Bold Systems.



Figure 1. doi
Adult of Olepa ricini (Fabricius, 1775) (♂).




Figure 2. doi
Wing venation of Olepa ricini.

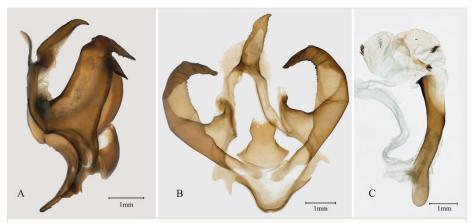


Figure 3. doi
Male genitalia of *Olepa ricini*. **A.** lateral view of genitalia capsule; **B.** genitalia capsule flattened; **C.** phallus.

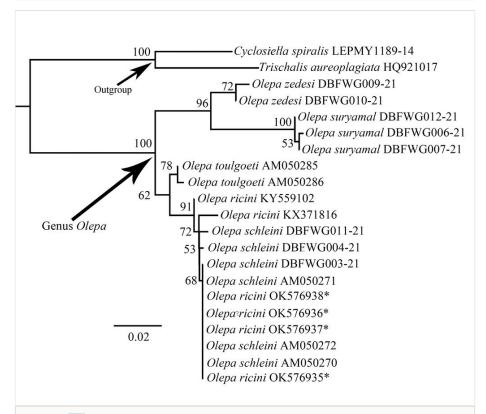


Figure 4. doi

Maximum Likelihood (ML) tree for the species of *Olepa*, based on the COI gene. *<u>OK576935</u> - OK576938 were collected in China.

Taxon treatment

Olepa ricini (Fabricius, 1775)

Nomenclature

Bombyx ricini Fabricius 1775: 583 (Type locality: India)

Alope ricini Moore, 1882: 70

Pericallia ricini Hampson, 1901, 350

Olepa ricini Watson, 1980:133

Olepa (Ricinia) ricini; Singh & Singh, 2013:276

Olepa neumuthi Orhant, 2012:61, synonymised by Singh & Singh, 2013

Olepa schleini Witt et al., 2005:102 (Type locality: Israel, Tel Aviv North), syn. nov.

Materials

- a. scientificName: Olepa ricini (Fabricius, 1775); taxonomicStatus: accepted; order: Lepidoptera; family: Erebidae; taxonRank: species; genus: Olepa; country: China; stateProvince: Guangdong; county: Guangzhou; locality: campus of South China Agricultural University; eventDate: 14-Sep-2021; sex: 1 male; lifeStage: adult; recordedBy: S.Y. Huang; occurrenceID: SCAU:Ole02
- scientificName: Olepa ricini (Fabricius, 1775); taxonomicStatus: accepted; order: Lepidoptera; family: Erebidae; taxonRank: species; genus: Olepa; country: China; stateProvince: Guangdong; county: Guangzhou; locality: campus of South China Agricultural University; eventDate: 24-Sep-2020; sex: 1 male; lifeStage: adult; recordedBy: S.Y. Huang; occurrenceID: SCAU:Ole01
- scientificName: Olepa ricini (Fabricius, 1775); taxonomicStatus: accepted; order:
 Lepidoptera; family: Erebidae; taxonRank: species; genus: Olepa; country: China;
 stateProvince: Guangdong; county: Guangzhou; locality: campus of South China
 Agricultural University; eventDate: 1-Oct-2021; sex: 1 males; lifeStage: adult; recordedBy:
 Y.X Hou; occurrenceID: SCAU:Ole03
- d. scientificName: Olepa ricini (Fabricius, 1775); taxonomicStatus: accepted; order:
 Lepidoptera; family: Erebidae; taxonRank: species; genus: Olepa; country: China;
 stateProvince: Hainan; locality: Yinggeling Natural Reserve; eventDate: 13-Jul-2020; sex:
 1 males; lifeStage: adult; recordedBy: L.P. Zhou; occurrenceID: SCAU:Ole04
- e. scientificName: Olepa ricini (Fabricius, 1775); taxonomicStatus: accepted; order:
 Lepidoptera; family: Erebidae; taxonRank: species; genus: Olepa; country: China;
 stateProvince: Guangdong; county: Guangzhou; locality: campus of South China
 Agricultural University; eventDate: 14-Oct-2021; sex: 1 male; lifeStage: adult; recordedBy:
 P. Qin; occurrenceID: SCAU:Ole05

Description

Male (Fig. 1): Length of forewing 20 mm. Antenna, head and thorax brownish-grey; tegula yellow; patagium covered with brownish-grey hair; abdomen scarlet with elongated black spots of various length on the dorsal side. Forewing ground colour dark brown, with six transverse bands comprised of irregular blackish-brown spots. Cilia chequered. Hind-wing ground colour red with black patterns; antemedian band extending from costal zone to dorsum, gradually narrowing; median band obsolete, extending from costa to upper angle of cell; postmedian band thick, running from costa to tornus and interrupted in cell M2: marginal line serrate, extending from apex to vein CuA₁. Venation (Fig. 2): Forewing: Sc free, extending to 2/3 of costa, R₁ extending from near the upper corner of the median cell, R2, R3, R4 and R5 stalked, R3 and R4 stalked; M₁ extending from the upper corner of the median cell, M₂, M₃ and CuA₁ originating from the lower corner of the median cell; CuA2 originating from almost the mid-point of the cubitus; 1A originating from wing base. Hind-wing: Sc+R₁ originating from nearly the mid-point of the upper edge of the median cell; Rs arising beyond the upper angle of the cell, M₁ arising just at the upper angle of the cell; M₂, M₃ and CuA₁ all arising near or at the lower angle of the cell; CuA2 arising from nearly the midpoint of cubitus; 2A and 1A free.

Male genitalia (Fig. 3): uncus relatively long and broad and gradually narrowed towards the distal end; tegumen narrow with a semi-oval dorsal plate; juxta shield-like; saccus nearly U-shaped and short; valva moderately broad with its tip curved inwardly; phallus long and slightly S-like curved, carinal plate with a horn-shaped protrusion, vesica broad, with several clusters of small cornuti.

Female: unknown.

Distribution

China (new record), Thailand, India, Israel.

Discussion

The Chinese population of *Olepa* is morphologically similar to *O. schleini* and *O. ricini*. These two species were supposed to be distinguished from each other mainly by the differences in the tip of the valva, i.e. tip rounded in the former and more acute in the latter, together with a great genetic difference in COI sequences (Witt et al. 2005). In addition, another difference was also mentioned in the original description, that is the dark spots on forewing upper side are not surrounded by pale rings in the former, while the pale rings are usually present in the latter. However, based on our examined specimens, we found that the tip of the valva can be quite variable when viewed from different aspects and even flattened, hence we concluded this character cannot be regarded as a stable difference. Moreover, after conducting the BLAST procedure of the COI sequences of *O. ricini* (GenBank accession numbers AM050280-AM050284) used by Witt et al. (2005) in

GenBank, we found that these sequences are actually closer to those of certain species in the family Geometridae rather than other members of Arctiinae of the family Erebidae. It is very likely that these COI sequences of O. ricini are wrong and are not the true ones of this species. This result can also explain why the genetic difference between O. ricini and O. toulgoeti was also as large as 18.2% to 18.5%, but the difference between O. schleini and O. toulgoeti was only 1.6% to 1.8%, despite the fact that O. schleini and O. ricini are morphologically closer. Based on our analysis, the genetic difference between Chinese Olepa sp. and Israeli O. schleini is 0%, the difference between two true Indian O. ricini (GenBank accession numbers KX371816 and KY559102) and Israeli O. schleini varies from 0.3% to 0.9% and the difference between Chinese Olepa sp. and Indian O. ricini also varies from 0.3% to 0.9%. Considering the fact that the genetic difference between the morphologically dissimilar O. ricini and O. toulgoeti is only 1.6% to 1.8% and the difference found between Indian O. ricini and Israeli O. schleini is smaller than 1%, we believe that all the three populations of O. ricini and O. schleini mentioned above should be regarded as conspecific. As for the difference in wing pattern, according to Orhant (1986), the lectotype of O. ricini housed in the Natural History Museum of Denmark is a female without abdomen (plate 1, figs. 4 and 5 in Orhant 1986) and the holotype of O. schleini is a male deposited in Museum Witt Munich, but the adult of this specimen was not specified in the plates in Witt et al. (2005). By comparing the female lectotype of O. ricini and illustrations of males of this species from various publications with males and females of O. schleini figured in Witt et al. (2005), we found no significant difference between these individuals and, interestingly, the pale rings are mostly reduced in the lectotype of O. ricini, similar to the situation in O. schleini. Hence, we concluded that this character is most probably due to individual variation. Thus, we herein present the following synonym: Olepa schleini Witt et al., 2005 syn. n. = Olepa ricini (Fabricius, 1775) and the Chinese Olepa sp. should be also identified as O. ricini.

Acknowledgements

We are grateful to Dr. XL Fan for guiding the experiment and helping to revise the manuscript, Mr. Hou, Mr. Qin and Mr. Zhou for providing specimens and the Cave Biology Laboratory of South China Agricultural University for taking male genitalia photographs.

References

- Dubatolov VV (2011) A new Olepa Watson, 1980 species from South India (Lepidoptera, Arctiidae). Atalanta 42 (1-4): 136-138.
- Fabricius JC (1775) Systema entomologiae: sistens insectorvm classes, ordines, genera, species, adiectis synonymis, locis, descriptionibvs, observationibvs. In Officina Libraria Kortii
- Fang CL (2000) Fauna Sinica Insecta (Lepidoptera Arctiidae). Vol. 19. Science Press, Beijing, 589 pp.

- Folmer O, Black M, Hoeh W, Lutzet R, Vrijenhoek R (1994) DNA primers for amplification of mitochondrial cytochrome c oxidase subunit I from diverse metazoan invertebrates. Molecular Marine Biology and Biotechnology. 3 (5): 294-299.
- Hou Y, Chiba H, Zhu L, Chang Z, Ma L, Huang S, Wang M, Fan X (2021) Molecular and morphological evidence reveals a new genus of the subfamily Heteropterinae (Lepidoptera, Hesperiidae) from China. ZooKeys 1055: 55-67. https://doi.org/10.3897/zookeys.1055.68640
- Kalawate A, Dinesh KP, Shabnam A (2020a) DNA barcoding unravels three new species and a subspecies of *Olepa* Watson, 1980 (Lepidoptera, Erebidae, Arctiinae) from India, with morphotypes. Journal of Insect Biodiversity 19 (2): 44-60. https://doi.org/10.12976/jib/2020.19.2.2
- Kalawate A, Shital P, Shabnam A, Dinesh KP (2020b) DNA barcode reveals the occurrence of Palearctic *Olepa schleini* Witt et al., 2005 (Lepidoptera: Erebidae: Arctiinae) from peninsular India with morphological variations and a new subspecies. Journal of Threatened Taxa 12 (9): 16143-16152. https://doi.org/10.11609/jott.5596.12.9.16143-16152
- Kumar S, Stecher G, Tamura K (2016) MEGA7: Molecular evolutionary genetics analysis version 7.0 for bigger datasets. Molecular Biology and Evolution 33 (7): 1870-1874. https://doi.org/10.1093/molbev/msw054
- Orhant G (1986) Deuxième contribution à l'étude des lépidoptères Hétérocères du sudest asiatique. Le complexe d'espèces "ricini Fabricius" (Arctiidae: Arctiinae). Bulletin de la Société Sciences Nat9-22.
- Orhant G (2000) Un nouvel Olepa de l'Inde (Lepidoptera, Arctiidae, Arctiinae).
 Lambillionea 100 (2): 269-270.
- Orhant G (2012) Olepa neumuthi new species from Thailand (Lepidoptera: Arctiidae).
 Bulletin Society Entomology Mulhouse 68 (4): 61-64.
- Singh N, Singh J (2013) Review of the genus Olepa Watson (Lepidoptera: Erebidae: Arctiinae). Tinea 22 (4): 272-277.
- Thompson J (1997) The Clustal_X windows interface: flexible strategies for multiple sequence alignment aided by quality analysis tools. Nucleic Acids Research 25 (24): 4876-4882. https://doi.org/10.1093/nar/25.24.4876
- Trifinopoulos J, Nguyen L, von Haeseler A, Minh BQ (2016) W-IQ-TREE: a fast online phylogenetic tool for maximum likelihood analysis. Nucleic Acids Research 44 https://doi.org/10.1093/nar/gkw256
- Watson A (1980) In: Fletcher DS, Nye IWB (Eds) The generic names of moths of the world. 2. Trustees of the British Museum (Natural history), London, 1-228 pp.
- Witt T, Müller G, Kravchenko V, Miller M, Hausmann A, Speidel W (2005) A new Olepa species from Israel. Nachrichtenblatt der Bayerischen Entomologen 53: 101-115.