open access

Taxonomy & Inventories

A new species of *Sweltsa* Ricker, 1943 (Plecoptera, Chloroperlidae) and a supplementary description of *Sweltsa hamula* Chen & Du, 2017 from China

Abdur Rehman[‡], Qing-Bo Huo[‡], Yu-Zhou Du^{‡,§}

\$ School of Horticulture and Plant Protection & Institute of Applied Entomology, Yangzhou University, Yangzhou 225009, China

§ Joint International Research Laboratory of Agriculture and Agri-Product Safety, the Ministry of Education, Yangzhou University, Yangzhou 225009, China

Corresponding author: Yu-Zhou Du (yzdu@yzu.edu.cn)

Academic editor: Jean-Luc Gattolliat

Received: 09 May 2022 | Accepted: 22 Jun 2022 | Published: 07 Jul 2022

Citation: Rehman A, Huo Q-B, Du Y-Z (2022) A new species of Sweltsa Ricker, 1943 (Plecoptera,

Chloroperlidae) and a supplementary description of *Sweltsa hamula* Chen & Du, 2017 from China. Biodiversity Data Journal 10: e86347. <u>https://doi.org/10.3897/BDJ.10.e86347</u>

ZooBank: urn:lsid:zoobank.org:pub:CA1ABE13-3260-4E34-8C00-40560598190B

Abstract

Background

The genus *Sweltsa* is a small to medium-sized stonefly with distinct coloured wings, giving the species the common name of green stoneflies. It belongs to the family Chloroperlidae. This genus includes more than 55 species world wide, 14 of which have been reported from China.

New information

A new species of the genus *Sweltsa* Ricker, 1943, *Sweltsa liupanshana* Rehman, Du & Huo sp. nov. from Ningxia Hui Autonomous Region, Liupan Mountain, China is described;

© Rehman A et al. This is an open access article distributed under the terms of the Creative Commons Attribution License (CC BY 4.0), which permits unrestricted use, distribution, and reproduction in any medium, provided the original author and source are credited.

this is the second record of *Sweltsa* from Ningxia Hui Autonomous Region. In addition, the first female description and male supplementary description of *Sweltsa hamula* Chen & Du, 2017 from Sichuan Province are provided. Diagnosis, description and colour illustration of the new species and of *Sweltsa hamula* are provided and the morphological characteristics are compared with closely-related species.

Keywords

Stoneflies, Sweltsa liupanshana sp. nov., Sweltsa hamula, Ningxia, new species, China

Introduction

The chloroperlid genus Sweltsa Ricker, 1943 belongs to the subfamily Chloroperlinae Okamoto, 1912. The genus Sweltsa was proposed by Ricker (1943) as a subgenus of Alloperla and was given generic status by Illies (1966). This genus is currently distributed in western and eastern Nearctic and eastern Palearctic/Oriental Regions (Stark and Baumann 2007, Kondratieff and Baumann 2009, Stark and Baumann 2021, DeWalt et al. 2022). Presently, 14 species of this genus are known from China (Wu 1938, Du 1999, Figueroa and Fochetti 2002, Stark and Sivec 2009, Li et al. 2014, Li et al. 2017, Chen and Du 2017, Yang and Li 2018, Dong et al. 2018, Mo et al. 2020, Li et al. 2021, Rehman et al. 2022a, Rehman et al. 2022b). Most of these recorded species bear a prominent transverse ridge on tergum 9 and this was previously considered as an obvious characteristic of the genus Sweltsa. Recently, Rehman et al. (2022b) proposed the Sweltsa recurvata group for those species that lack transverse ridge on tergum 9 and placed six Palearctic and two Nearctic species in that group. Amongst Chinese species, S. recurvata Wu, 1938, S. wui Stark & Sivec 2009, S. ligula Rehman, Huo & Du, 2022 and S. lateoblonga Rehman, Du & Huo, 2022 are added to the Sweltsa recurvata group. Previously, only Sweltsa longistyla Wu, 1938 was reported from Ningxia Hui Autonomous Region and Henan Province, possessing a prominent transverse ridge on tergum 9. Ningxia Hui is an autonomous region in northwest China, bordered by Shaanxi to the east, Gansu to the south and west and Inner Mongolia Autonomous Region to the north. In this study, we propose a new species of Sweltsa from Ningxia Hui Autonomous Region and Henan Province. The new species belongs to the S. recurvata group as defined by Rehman et al. (2022b), the male lacking the transverse ridge of tergum 9. Additionally, we provide the first female description and male supplementary re-description of Sweltsa hamula Chen & Du, 2017 from Sichuan Province, which bears an obvious transverse ridge on tergum 9. Detail descriptions, illustrations and colour images of the new species and Sweltsa hamula are provided and discussed.

Materials and methods

The specimens were collected by aerial net or hand-picked and preserved in 75% ethanol. Terminalia were examined and illustrated by KEYENCE VHX-5000 and the final images

were prepared using Adobe Photoshop CS6. The specimens were deposited in the Insect collection of Yangzhou University (ICYZU), Jiangsu Province, China. The morphological terminology of Surdick (1985), Stark and Sivec (2009), Li et al. (2021) and Rehman et al. (2022a) were followed.

Taxon treatments

Sweltsa liupanshana Rehman, Du & Huo, sp. n.

ZooBank <u>36C56C32-D1F6-48EA-A571-36000CDA1C81</u>

Nomenclature

Sweltsa Ricker, 1943

Type species: Sweltsa oregonensis Frison, 1935

Materials

Holotype:

 kingdom: Animalia; phylum: Arthropoda; class: Insecta; order: Plecoptera; family: Chloroperlidae; taxonRank: species; genus: Sweltsa; specificEpithet: liupanshana; continent: Asia; country: China; countryCode: CN; stateProvince: Ningxia; locality: Ningxia Hui Autonomous Region, Liupanshan (Liupan Mountain); minimumElevationInMeters: 2250; year: 2008; month: 8; day: 18; individualCount: 1; sex: male; lifeStage: adult; recordedBy: Wang Zhi-Jie & Xue Hia Yang; occurrenceStatus: present; identifiedBy: Abdur Rehman, Du Yu-Zhou, Huo Qing-Bo; dateIdentified: 24-04-2022; language: en; institutionCode: ICYZU; basisOfRecord: PreservedSpecimen.

Paratypes:

- kingdom: Animalia; phylum: Arthropoda; class: Insecta; order: Plecoptera; family: Chloroperlidae; taxonRank: species; genus: Sweltsa; specificEpithet: liupanshana; continent: Asia; country: China; countryCode: CN; stateProvince: Ningxia; locality: Ningxia Hui Autonomous Region, Liupanshan (Liupan mountain); minimumElevationInMeters: 2250; year: 2008; month: 8; day: 18; individualCount: 2; sex: female; lifeStage: adult; recordedBy: Wang Zhi-Jie & Xue Hia Yang; occurrenceStatus: present; identifiedBy: Abdur Rehman, Du Yu-Zhou, Huo Qing-Bo; dateIdentified: 24-04-2022; language: en; institutionCode: ICYZU; basisOfRecord: PreservedSpecimen.
- kingdom: Animalia; phylum: Arthropoda; class: Insecta; order: Plecoptera; family: Chloroperlidae; taxonRank: species; genus: Sweltsa; specificEpithet: liupanshana; continent: Asia; country: China; countryCode: CN; stateProvince: Henan; locality: Baiyunnshan; minimumElevationInMeters: 1445; year: 1999; month: 7; day: 20; individualCount: 2; sex: 1 male, 1 female; lifeStage: Adult; recordedBy: Du Yu-Zhou; occurrenceStatus: present; identifiedBy: Abdur Rehman, Du Yu-Zhou, Huo Qing-Bo; dateIdentified: 24-04-2022; language: en; institutionCode: ICYZU; basisOfRecord: PreservedSpecimen.

Description

Adult habitus: Triocellate. General body colour pale, yellow to brown in alcohol. Head with large, quadrate, median dark brown marking covering frons and ocellar areas; compound eyes black, ocelli brownish with black rings, median ocellus paler; antennae and palpi light brown (Fig. 1A). Pronotum disc with brown median portion narrowly surrounded by elongate paler rugosities; sides paler (Fig. 1A). Mesonotum and metanotum have dark brown U-shaped markings (Fig. 3A). Wings membrane transparent, legs pale. The anterior margin of abdominal tergum 1 brown, terga 2–7 have wide rectangular brown median stripe, tergum 8 has a small elliptical stripe anteromedially, lateral dark patches also being present on segments 1–4. Cerci pale brown, generally paler and covered with long setae (Fig. 3A).

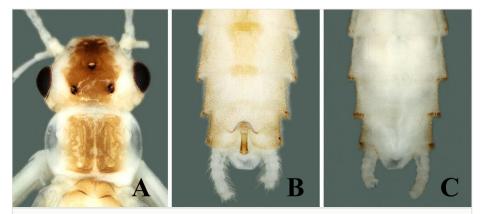
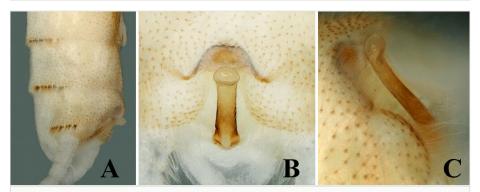


Figure 1. doi

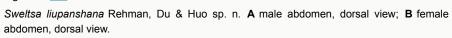
Sweltsa liupanshana Rehman, Du & Huo sp. n. Male **A** head and pronotum; **B** terminalia dorsal view; **C** terminalia ventral view.





Sweltsa liupanshana Rehman, Du & Huo sp. n. Male **A** terminalia lateral view; **B** epiproct dorsal view; **C** epiproct lateral view.





Male: Body length 6.5–7.0 mm, forewing length 6.0–6.5 mm, hind-wing length 5.0–5.5 mm (n = 2). Tergum 9 paler, without any transverse process or modification (Fig. 1B). Tergum 10 with sclerotised dark brown shield in middle (Fig. 1B and Fig. 2B). Sternum 9 ventrally with large trapezoidal subgenital plate, posterior margin truncate and extended over sternum 10 (Fig. 1C). Epiproct short and parallel from base to apex dorsally; apex swollen, shiny and rounded dorsally; lateral margins of epiproct from base to middle portion darker, medially brown (Figs 1, 2); laterally, epiproct dark brown, broad at base then slightly tapered apically, apex swollen and slightly bent upwards (Fig. 2A–C).

Female: Body length 7.0–7.5 mm, forewing length 6.5–7.0 mm, hind-wing length 5.5– 6.0 mm (n = 3). Habitus generally similar to male (Fig. 4A). Abdominal terga 1–6 dorsally with rectangular stripes, tergum 7 with oval shape and tergum 8 with small rounded stripe anteromedially (Fig. 3B). Posterior margins of sternum 8 bear large trapezoidal subgenital plate, covered with small hairs, reaching near posterior margins of sternum 9 and possess small rounded posteromedial notch. The sides of posterior notch covered with long fine hairs (Fig. 4B–C).

Diagnosis

The shape of the epiproct is characteristic of this new species. Epiproct short and almost parallel from base to apex dorsally, lateromedially sclerotised; apex swollen and

rounded in dorsal view (Fig. 2B); in lateral view, epiproct parallel for its most part, except for swollen apex which is bent upwards (Fig. 2C).

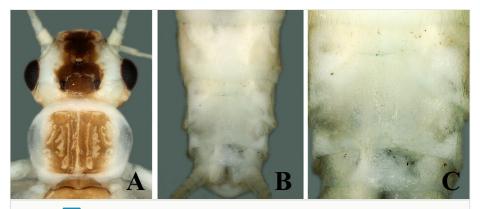


Figure 4. doi

Sweltsa liupanshana Rehman, Du & Huo sp. n. Female **A** head and pronotum; **B** terminalia ventral view; **C** subgenital plate.

Etymology

The species is named after the type locality, Liupan Mountain, also known by the Chinese name Liupanshan.

Distribution

China (Ningxia Hui Autonomous Region and Henan Province).

Taxon discussion

The new species pigmentation is mostly similar to Sweltsa bicurvata (Li et al. 2021) and Sweltsa brevihamula (Dong et al. 2018), but these species possess a distinct sclerotised transverse ridge on tergum 9, while the new species lack that prominent morphological character. Sweltsa wui Stark & Sivec, 2009, S. recurvata Wu, 1938 and S. ligula Rehman, Huo & Du, 2022 lack the tergum 9 transverse ridge similar to the new species and share some similar morphological characteristics with the new species. The head of S. wui bears a distinct triangular spot and the pronotum presents a dark median band (fig. 1 in Stark and Sivec 2009). In contrast, the head of the new species has a large rectangular median dark brown marking covering frons and ocellar areas (Fig. 1). The epiproct apex of S. wui bears a sclerotised cap, laterally muchexpanded apically (figs. 6 and 7 in Stark and Sivec 2009), while the new species epiproct apex is swollen and lacks the cap and the lateral apex is slightly swollen upwards (Fig. 2A-C). Epiproct of S. recurvata is elongate, dorsally and laterally almost parallel from base to apex, apex pointed and, dorsolaterally, the tip is pencil-shaped (figs. 187-188 in Wu 1938), whereas the epiproct of the new species is much shorter, the apex is swollen like a bottle-cap and bent upwards in lateral view, easily

differentiating the new species. The new species also show similar characteristics to *S. ligula* Rehman, Huo & Du, 2022. The epiproct of *S. ligula* is much larger and bears a spoon-shaped apex (figs. 1 and 3 in Rehman et al. 2022a), while the new species epiproct is short with a swollen apex. The female subgenital plate of the new species is similar to the *S. ligula* female, but can be easily distinguished by the body structure and pigmentation. The new species posterior notch of the subgenital plate is broader and sides of the notch possess fine hairs (Fig. 4C), while the *S. ligula* plate is sclerotised and the posterior notch lacks hairs which easily distinguish these two females.

Sweltsa hamula Chen & Du, 2017

Materials

- a. scientificName: Sweltsa hamula Chen & Du, 2017; namePublishedInID: https://doi.org/ 10.11646/zootaxa.4337.2.8; acceptedNameUsage: Sweltsa hamula; taxonomicStatus: accepted; kingdom: Animalia; phylum: Arthropoda; class: Insecta; order: Plecoptera; family: Chloroperlidae; taxonRank: species; genus: Sweltsa; continent: Asia; country: China; countryCode: CN; stateProvince: Sichuan; locality: Mianyang City, Pingwu County, Wanglang National Nature Reserve, Baixionggou River; minimumElevationInMeters: 2886; verbatimLatitude: 33.0068; verbatimLongitude: 104.027; year: 2017; month: 6; day: 25; individualCount: 4; sex: 1 male, 3 female; lifeStage: adult; recordedBy: Zhi-Teng Chen, Yue Shen; occurrenceStatus: present; identifiedBy: Abdur Rehman & Du Yu-Zhou; dateIdentified: 24-04-2022; language: en; institutionCode: ICYZU; basisOfRecord: PreservedSpecimen.
- b. scientificName: Sweltsa hamula Chen & Du, 2017; namePublishedInID: https://doi.org/ 10.11646/zootaxa.4337.2.8; acceptedNameUsage: Sweltsa hamula; taxonomicStatus: accepted; kingdom: Animalia; phylum: Arthropoda; class: Insecta; order: Plecoptera; family: Chloroperlidae; taxonRank: species; genus: Sweltsa; continent: Asia; country: China; countryCode: CN; stateProvince: Sichuan; locality: Mianyang City, Pingwu County, Wanglang National Nature Reserve, Muyangchang; minimumElevationInMeters: 2589; verbatimLatitude: 32.9699; verbatimLongitude: 104.1029; year: 2017; month: 6; day: 22; individualCount: 3; sex: 2 male, 1 female; lifeStage: adult; recordedBy: Zhi-Teng Chen, Yue Shen; occurrenceStatus: present; identifiedBy: Abdur Rehman & Du Yu-Zhou; dateIdentified: 24-04-2022; language: en; institutionCode: ICYZU; basisOfRecord: PreservedSpecimen.

Supplementary description: Male head with median dark brown marking covering frons and ocellar areas. Pronotum disc with median brown band, medially pale with light rugosities, margins dark brown (Fig. 5A). Mesonotum and metanotum with dark U-shaped marking. Tergum 9 anteriorly with prominent transverse ridge (Fig. 5B). Tergum 10 divided medially, forming sclerotised shield-like structure. Epiproct wide and elliptical, medially slightly upraised, sides with upward dark margins from base to basal half dorsally; then gradually tapering to sharp apex, apically narrow and thread-like, bending backwards forming hook-shaped structure (Fig. 5B and Fig. 6A). Laterally sclerotised, constricted from base to basal half, then curved outwards, apically back-curved and forming hook-shaped apex (Fig. 5C and Fig. 6B).

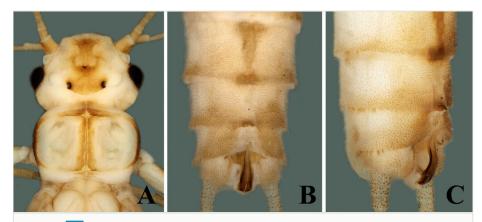


Figure 5. doi

Sweltsa hamula Chen & Du, 2017. Male **A** head and pronotum; **B** terminalia dorsal view; **C** terminalia dorsolateral view.

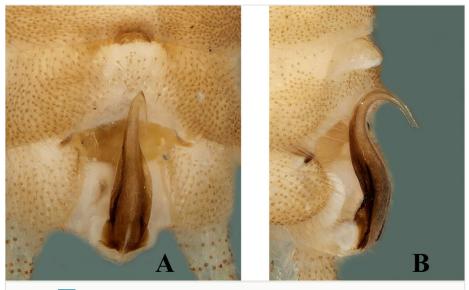


Figure 6. doi Sweltsa hamula Chen & Du, 2017. Male A epiproct dorsal view; B epiproct lateral view.

Female: Body length 9.0–9.5 mm, forewing length 8.0–8.5 mm, hind-wing length 7.0–8.0 mm (n = 4). Habitus generally similar to male (Fig. 7). Abdominal tergum stripes same as male, except for tergum 8 with median brown elliptical mark; lateral dark patches present anteriorly on segments 2–4. Posterior margin of sternum 8 bears large rounded subgenital plate ventrally, reaching near to half of sternum 9. Subgenital plate posteromedially bears lobe-like structure, seems like U-shaped narrow patch and covered with many hairs (Fig. 7B).

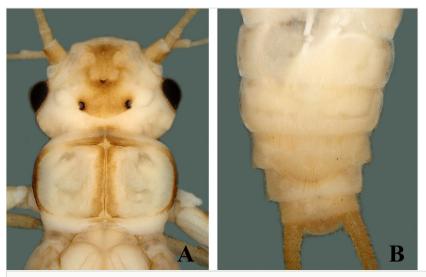


Figure 7. doi *Sweltsa hamula* Chen & Du, 2017. Female **A** head and pronotum; **B** terminalia ventral view.

Distribution

China, Sichuan Province, Wanglang National Nature Reserve.

Taxon discussion

This species was established by Chen and Du (2017). They did not provide any closely-related species maybe because this species is easily distinguishable from all *Sweltsa* by the epiproct backward hook. However, here we can add that this species epiproct structure is partially similar to *Sweltsa illiesi* Zhiltzova & Levanidova, 1978 (Teslenko and Zhiltzova 2009) in general appearance and can be easily distinguished from this species by the epiproct backward hook. Besides this, we also describe the female of this species, which is not reported in the original description. The female subgenital plate of the *S. hamula* species is wide, rounded and posteromedially bears a small U-shaped patch and is covered with hairs (Fig. 7B). In contrast, the subgenital plate of *S. illiesi* is subtriangular and medially with a round patch and margin of the plate is covered with hairs (fig. 520 in Teslenko & Zhiltzova 2009). These features easily distinguish female of this species.

Acknowledgements

This study is supported by the National Natural Science Foundation of China (No. 31872266, 31071958, 32170459). Moreover, we express our heartfelt thanks to reviewers for providing comments that significantly improved the manuscript.

Author contributions

Abdur Rehman identified the specimens, wrote the manuscript and prepared the manuscript figures. Qing-Bo Huo helped in the identification and reviewed the manuscript draft. Yu-Zhou Du confirmed the identification, reviewed the manuscript and collected the specimens.

References

- Chen ZT, Du YZ (2017) A new species of *Sweltsa* (Plecoptera: Chloroperlidae) from China, with a key to the *Sweltsa* males of China. Zootaxa 4337 (2): 291-293. <u>https:// doi.org/10.11646/zootaxa.4337.2.8</u>
- DeWalt RE, Maehr MD, Hopkins H, Neu-Becker U, Stueber G, et al. (2022) Plecoptera species file. Version 5 (0/5.0) URL: <u>http://Plecoptera.SpeciesFile.org</u>
- Dong WB, Cui JX, Li WH (2018) A new species of *Sweltsa* (Plecoptera: Chloroperlidae) from Sichuan Province of southwestern China. Zootaxa 4418 (4): 388-392. <u>https:// doi.org/10.11646/zootaxa.4418.4.5</u>
- Du YZ (1999) A taxonomic study on Plecoptera from China. Zhejiang University, Hangzhou, 324 pp.
- Figueroa JM, Fochetti R (2002) Sweltsa yunnan, sp. nov., a new stonefly from China (Plecoptera: Chloroperlidae. Oriental Insects 36: 93-95. <u>https://doi.org/</u> <u>10.1080/00305316.2002.10417327</u>
- Illies J (1966) Katalog der rezenten Plecoptera. 82. Das Tierreich, 632 pp.
- Kondratieff BC, Baumann RW (2009) A contribution to the knowledge of *Sweltsa* exquisite (Frison) and *S. occidens* (Frison) and description of a new species of *Sweltsa* from the northern Rocky Mountains, U.S.A. (Plecoptera: Chloroperlidae. Illiesia, International Journal of Stonefly Research 5: 20-29.
- Li WH, Yang J, Yao G (2014) Review of the genus *Sweltsa* (Plecoptera: Chloroperlidae) in China. Journal of Insect Science 14 (1): 286. <u>https://doi.org/10.1093/jisesa/ieu148</u>
- Li WH, Pan ZH, Liu RJ (2017) Description of *Sweltsa tibetensis* sp. n. (Plecoptera: Chloroperlidae) from Tibet Autonomous Region of China. Zootaxa 4365 (3): 378-384. <u>https://doi.org/10.11646/zootaxa.4365.3.6</u>
- Li WL, Wang YY, Li WH, Li MY (2021) Two new species of Sweltsa (Plecoptera: Chloroperlidae) from China. Zootaxa 5057 (1): 145-150. <u>https://doi.org/10.11646/</u> zootaxa.5057.1.10
- Mo R, YE JP, Wang GQ, Li WH (2020) The first record of the family Chloroperlidae (Plecoptera) from the Guangxi Zhuang Autonomous Region of southern China, with description of a new species of *Sweltsa* Ricker, 1943. Zootaxa 4853 (2): 275-282. https://doi.org/10.11646/zootaxa.4853.2.8
- Rehman A, Huo QB, Du YZ (2022a) A new species of the genus *Sweltsa* Ricker, 1943 (Plecoptera, Chloroperlidae) from Guizhou Province, China. Biodiversity Data Journal 10: e80433. <u>https://doi.org/10.3897/bdj.10.e80433</u>
- Rehman A, Huo QB, Du YZ (2022b) A new species and new species group of *Sweltsa* Ricker, 1943 (Plecoptera: Chloroperlidae). Zootaxa 5154 (1): 60-70. <u>https://doi.org/</u> <u>10.11646/zootaxa.5154.1.3</u>

- Ricker WE (1943) Stoneflies of southwest British Columbia. Indiana University Publications, 12, 1-145 pp.
- Stark B, Baumann R (2007) *Sweltsa yurok* (Plecoptera: Chloroperlidae), a new stonefly from California, USA. *Illiesia*, 3 (10): 95-101.
- Stark B, Baumann R (2021) *Gaufinia*, a new stonefly genus (Plecoptera: Chloroperlidae), with the description of six new species from Western North America. Monographs of the Western North American Naturalist 13 (1): 1-31. <u>https://doi.org/10.3398/042.013.0101</u>
- Stark BP, Sivec I (2009) *Sweltsa wui* and *Haploperla valentinae* (Plecoptera: Chloroperlidae), two new stoneflies from Sichuan Province, China. Illiesia 5: 156-163.
- Surdick RF (1985) Nearctic genera of Chloroperlinae (Plecoptera: Chloroperlidae). Illinois Biological Monographs 54. University of Illinois Press Urbana and Chicago, 146 pp.
- Teslenko VA, Zhiltzova LA (2009) Key to the stoneflies (Insecta, Plecoptera) of Russia and adjacent countries. Imagines and nymphs. Dalnauka, Vladivostok,382 pp.
- Wu CF (1938) *Plecopterorum sinensium*: A monograph of the stoneflies of China (Order Plecoptera). Yenching University, Beijing, 225 pp.
- Yang D, Li WH (2018) Insecta (III), Plecoptera. In: Chen Y (Ed.) Species catalogue of China Animals. 2. Science Press, 71 pp.