

Research Article

A survey on pupae parasitoid species of Dendrolimus houi (Lajonquiere) (Lepidoptera, Lasiocampidae) in China

Hao yu Lin^{‡,§}, Ci ding Lu[‡], Zheng hao Chen[‡], You jun Zhou[‡], Yun Liang[‡], Hui Chen[§], Guang hong Liang[‡]

‡ Fujian Agriculture and Forestry University, Fuzhou, China § South China Agricultural University, Guangzhou, China

Corresponding author: Hui Chen (chenhuiyl@163.com), Guang hong Liang (filhg@126.com)

Academic editor: Ankita Gupta

Received: 22 Nov 2022 | Accepted: 19 Mar 2023 | Published: 27 Mar 2023

Citation: Lin H, Lu C, Chen Z, Zhou Y, Liang Y, Chen H, Liang G (2023) A survey on pupae parasitoid species of *Dendrolimus houi* (Lajonquiere) (Lepidoptera, Lasiocampidae) in China. Biodiversity Data Journal 11: e97878.

https://doi.org/10.3897/BDJ.11.e97878

Abstract

Cryptomeria japonica var. sinensis Miquel in south China is currently overwhelmingly infested by a native caterpillar species, *Dendrolimus houi* (Lepidoptera), which is causing severe economic losses and ecological disasters in both planted and natural forests. Our results include report of five parasitoid species and eight parasitoid flies within *D. houi* and a dominant endoparasitoid species *Kriechbaumerella dendrolimi*, which attacks pupae of *D. houi* with a high parasitism rate. This result might be helpful to improve better identification and application in the future for potential biological control of *D. houi* in the forests of east Asia.

Keywords

Cryptomeria japonica, Dendrolimus houi, parasitoid, natural enemy, defoliator

Introduction

Dendrolimus houi (Lajonquiere) (Lepidoptera, Lasiocampidae) is a species of caterpillar that feeds on the leaves and branch tips of coniferous species, such as *Cryptomeria japonica* var. *sinensis* Miquel, *Pinus yunnanensis* Faranch. and *Pinus kesiya* Royle ex Gordon (Kong et al. 2007), causing large losses of branches and leaves, preventing the normal growth and development of hosts and eventually resulting in dying forests across South Asian regions including India, Burma, Sri Lanka, Indonesia and the south of China. Caterpillars have reportedly destroyed 50,000 hectares of *C. japonica* in Zhejiang Province, China, in 2013 (Zhang 2013); thousands of hectares of *Cupressus funebris* Endl. in Sichuan Province (He et al. 2018); and 8800 hectares of *P. kesiya* west of Yunnan Province (Yang 2015), which has significantly reduced the local forest quality and negatively affected the scenic landscape, especially in some national parks and natural reserve zones. Additionally, these caterpillars often cause painful allergies amongst tourists when contacting the venomous seta densely adhering on the larval skin (Luo et al. 1998).

The commercial insecticide Sendebao (0.18% abamectin plus *Bacillus thuringiensis* at 108 spores/g) has been broadly used to control *D. houi* in large areas, which has effectively reduced the population of caterpillars and protected local forests (Zhang 2013). Unfortunately, this chemical control has also been proven to have a negative impact on populations of natural enemy species of this caterpillar and overuse of this pesticide might lead to negative effects, including chemical resistance and resurgence of the pest species in the environment (Caniço et al. 2020). Biological control has gradually attracted the attention of entomologists due to its environmentally friendly nature. These successful examples suggest that biological control using parasitoid species can be a sustainable and effective tool for the suppression of pest populations without repeated biocontrol agent release (Vargas et al. 2007, Vargas et al. 2013). In the past three decades, 22 species of parasitic wasps and parasitic flies within *D. houi* have been discovered and identified (Lin et al. 2017, Liang et al. 2018). However, to date, little is known about the biology of any parasitoid species or about the morphology of adult and immature stages.

Here, we conducted a survey of the various parasitoid species that attack *D. houi* and further collected and identified all natural enemies of *D. houi* after laboratory rearing. The biological characteristics of parasitic species were also examined to preliminarily assess their potential for release as biological control agents (Holthouse et al. 2020, Kinyanjui et al. 2021).

Materials and Methods

Summary of sampling sites

According to the distribution of *C. japonica* forest and its infestation by *D. houi*, 15 representative sites were located and investigated in five provinces in China (Fig. 1): Fujian (26°35′33.23″ N, 117°31′17.18″ E, 882 m a.s.l., Guiyang Village, Jiangle County, Fujian Province, FJG; 26°8′28.94″ N, 117°45′31.43″ E, 901 m a.s.l., Chengqian Village, Sha

County, Fujian Province, FSC; 25°46'29.49" N, 118°59'8.37" E, 915 m a.s.l., Duishan Village, Yongtai County, Fujian Province, FYD; 27°7'41.18" N, 120°5'5.14" E, 422 m a.s.l., Youkeng Village, Fuding County, Fujian Province, FFY; 27°16'46.26" N, 120°2'13.21" E, 603 m a.s.l., Chayang Village, Fuding County, Fujian Province, FFC; 27°48′52.32" N, 117°42'36.16" E, 1108 m a.s.l., Wuyi Mountain, Wuyishan County, Fujian Province, FWW; and 26°49'47.74" N, 119°54'28.67" E, 578 m a.s.l., Yangmeiling Forest Park, Xiapu County, Fujian Province, FXY), Sichuan (30°45′1.26″ N, 103°28′30.72″ E, 662 m a.s.l., Zuling Temple, Chongzhou County, Sicuan Province, SCZ), Hubei (29°24'45.20" N, 109°18'5.50" E, 895 m a.s.l., Guimao Mountain, Laifeng County, Hubei Province, HLG), Guizhou (27°34'56.05" N, 108°1'49.70" E, 787 m a.s.l., Sanxing Village, Sinan County, Guizhou Province, GSS; 27°56′55.15" N, 107°11′56.94" E, 1022 m a.s.l., Longli County, Qiangnan County, Guizhou Province, GQL), Yunnan (22°59'36.1 3" N, 101°05'31.39" E, 561 m a.s.l. Jingdong Yi Autonomous County, Pu'er City, Yunnan Province, YPJ) and Zhejiang (28°24'46.33" N, 119°22'35.09" E, 462 m a.s.l., Nandai Village, Songyang County, Zhejiang Province, ZSN; 28°21′21.1″ N, 119°8′40.91″ E, 1002 m a.s.l., Guiyang Village, Suichang County, Zhejiang Province, ZSG; 28°58′57.84" N, 120°33′4.8" E, 698 m a.s.l., Dapan Forest Farm, Pan'an County, Zhejiang Province, ZPD). Different samples of D. houi were individually collected, numbered and reared separately.

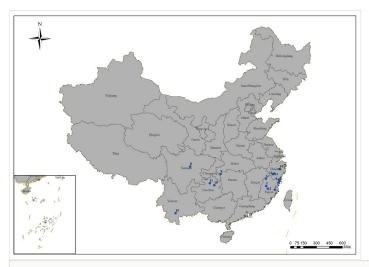


Figure 1. doi

Blue dots indicate deployment and collection sites of wild larvae and pupae masses in China, 2016-2019. *Dendrolimus houi* was discovered at Sites 1 and 15. Geographical coordinates are as follows: Site 1 (FJG): 26°35'33.23" N, 117°31'17.18" E; Site 2 (FSC): 26°8'28.94" N, 117°45'31.43" E; Site 3 (FYD): 25°46'29.49" N, 118°59'8.37" E; Site 4 (FFY): 27°7'41.18" N, 120°5'5.14" E; Site 5 (FFC): 27°16'46.26" N, 120°2'13.21" E; Site 6 (FWW): 27°48'52.32" N, 117°42'36.16" E; Site 7 (FXY): 26°49'47.74" N, 119°54'28.67" E; Site 8 (SCZ): 30°45'1.26" N, 103°28'30.72" E; Site 9 (HLG): 29°24'45.20" N, 109°18'5.50" E; Site 10 (GSS): 27°34'56.05" N, 108°1'49.70" E; Site 11 (GQL): 27°56'55.15" N, 107°11'56.94" E; Site 12 (ZSN): 28°24'46.33" N, 119°22'35.09" E; Site 13 (ZSG): 28°21'21.1" N, 119°8'40.91" E; Site 14 (ZPD): 28°58'57.84" N, 120°33'4.8" E; Site 15 (YPJ) 22°59'36.13" N, 101°05'31.39" E.

Collection, rearing and identification of parasitic wasps and parasitic flies

In the places described, branches containing pupae of D. houi were removed and observed in the lab. The hosts were maintained at $26 \pm 1^{\circ}$ C, $50 \pm 10\%$ relative humidity (R.H.) and 12/12 h light/dark (L.D.) photoperiod for 25 days during which they emerged (Fig. 2). All parasitoids were collected and fed with 100% honey in a screened plastic box $(29 \times 17 \times 9 \text{ cm})$ at 25° C and 12:12 h L.D. photoperiod after emerging from the hosts (Fig. 3). Then, all the specimens were kept in 75% ethanol. The morphological characteristics of parasitoids were observed under a microscope (SZ760B, Optec, Chongqing, China). Some specimens were sent to senior taxonomists for species identification after all specimens were preliminarily identified, based on morphological characteristics according to Huang (2003a), Huang (2003b), Yang et al. (2015) and Zhang (2016). Voucher specimens were preserved at Fujian Agriculture and Forestry University.



Figure 2. doi
Mass rearing of *Dendrolimus houi*.

Biological characteristics of parasitoids and determination of dominant parasitoids

During the rearing process ($26 \pm 1^{\circ}$ C, $50 \pm 10\%$ R.H.), after adults emerged, the number of offspring was recorded every day, distinguishing between male and female by ovipositor or body size. The important parasitoid species were selected from a list of parasitic wasps and parasitic flies, based on mean criteria including: parasitism rate, sex ratio, longevity and fecundity. The parasitism rate was calculated by dividing all the emerged parasitoids by all the host pupae.

Parasitoid emergence rate was calculated as the number of parasitoids emerging from the host divided by the total number of pupae multiplied by 100. The sex ratio was calculated as the number of females divided by the number of males. Longevity was the time period from emergence of parasitoids to death. Fecundity was the number of offspring per pupa.



Figure 3. doi
Rearing of parasitoid wasps.

Results

Some parasitoid species within D. houi pupae and other hosts

A total of 13 species from five families and two orders of parasitoids were identified: five parasitoid species from three families containing *Xanthopimpla konowi* (Krieger), *Habronyx pyretorum* (Cameron), *Theronia depressa* (Gupta), *Kriechbaumerella dendrolimi* (Sheng et Zhong) and *Dibrachys yunnanensis* (Yang). There are eight parasitoid flies from five genera and two families containing *Carcelia* (*Carcelia*) illiberisi Chao et Liang, *Carcelia* (*Carcelia*) nigrantennata Chao et Liang, *Carcelia* (*Carcelia*) flavimaculata Sun et Chao, *Drino* (*Palexorista*) inconspicuoides (Baranov), *Blepharipa zebina* (Walker), *Mikia tepens* (Walker), *Sarcophaga* (*Sarcorohdendorfia*) gracilior (Chen) and *Sarrorohdene antelope* (Bottcher), of which, *H. pyretorum*, *C. flavimaculata* and *M. tepens* were new parasitoids recorded for *D. houi* (Table 1).

Regional distribution, parasitism and host stage of parasitoids within D. houi

A total of 4537 pupae of *D. houi* were collected in the field and 417 pupae were parasitised. Five parasitoid species emerged in *D. houi* pupal stage, these being *X. konowi*, *H.*

pyretorum, T. depressa, K. dendrolimi and D. yunnanensis (Table 2) and eight parasitic flies: C. illiberisi, C. nigrantennata, C. flavimaculata, D. inconspicuoides, M. tepens, B. zebina, S. gracilior and S. antelope (Table 3). We currently found that H. pyretorum and S. antelope were newly reported in Fujian Province and K. dendrolimi was newly reported in Guizhou Province, China.

Table 1.
Parasitc species within *D. houi* pupae and other hosts.

NO.	Order	Family	Species	Hosts	References
1	Hymenoptera	Ichneumonidae	Xanthopimpla konowi	D. houi, D. punctatus, Attacus arlas, Antheraea pernyi, Philosamia cynthia, Saturnia pyretorm, Antheraea frithi, Antheraea polyphemus, Attacus dohertyi, Cricula trifenestrata, Malacosoma neustriatestacea	Huang (2003a)
2			Habronyx pyretorum	*D. houi, Dictyoploca japonica, E. pyretorum	Huang (2003a)
3			Theronia depressa	D. houi, Artona funeralis	Huang (2003a)
4		Chalcididae	Kriechbaumerella dendrolimi	D. houi, D. kikuchii, D. punctatus	Tong and Ni (1986)
5		Pteromalidae	Dibrachys yunnanensis	D. houi, Tomicus piniper	Jiao et al. (2017)
6	Diptera	Tachinidae	Carcelia illiberisi	D. houi, Illiberis pruni	Zhao and Liang (2002)
7			Carcelia nigrantennata	D. houi, Lymantria dispar, Euproctis similes	Huang (2003b)
8			Carcelia flavimaculata	*D. houi, Lymantria xylina, Diprion jingyuanensis	Zhao and Liang (2002)
9			Drino inconspicuoides	D. houi, L. xylina	Zhang (2016)
10			Blepharipa zebina	D. houi, D. punctata, D. kikuchii, Dendrolimus superans, Antheraea mylitta, Cephonodes hylas, Papilio demoleus, Andraca bipunctata, Hepialus yunnanensis, Ivela ochropoda, Dasychira axutha	Zhang (2016)
11			Mikia tepens	*D. houi	Zhang (2016)
12		Sarcophagidae	Sarrorohdene gracilior	D. houi	Fan (1992)
13			Sarrorohdene antelope	D. houi	Fan (1992)

^{*} New parasitoid wasps or parasitoid flies recorded within *Dendrolimus houi*.

Table 2.

Percent parasitism and distribution of parasitoid wasps within pupae of *D. houi* in China. (Guiyang Village, Jiangle County, Fujian Province, FJG; Chengqian Village, Sha County, Fujian Province, FSC; Duishan Village, Yongtai County, Fujian Province, FYD; Youkeng Village, Fuding County, Fujian Province, FFC; Wuyi Mountain, Wuyishan County, Fujian Province, FWW; Yangmeiling Forest Park, Xiapu County, Fujian Province, FXY; Zuling Temple, Chongzhou County, Sicuan Province, SCZ; Guimao Mountain, Laifeng County, Hubei Province, HLG; Sanxing Village, Sinan County, Guizhou Province, GSS; Nandai Village, Songyang County, Zhejiang Province, ZSN; Guiyang Village, Suichang County, Zhejiang Province, ZSG; Dapan Forest Farm, Pan'an County, Zhejiang Province, ZPD)

		Parasitism rate (%) in different localities during the pupae stage												
Species	Offspring	FJG	FSC	FYD	FFY	FFC	FXY	FWW	SCZ	HLG	GSS	ZSN	ZSG	ZPD
X. konowi	1	0.52			0.22	0.36	0.16							
H. pyretorum	1			0.48		0.36	0.79	4.35	2.44	0.62		0.98	4.17	0.47
T. depressa	1-9	0.86	0.48			0.36	0.63	4.35						
K. dendrolimi	26-58	4.30	1.39				0.32	11.59			0.79	3.92		5.14
D. yunnanensis	33-49			0.48										

Table 3.

Percent parasitism and distribution of parasitic flies within pupae of *D. houi* in China. (Guiyang Village, Jiangle County, Fujian Province, FJG; Chengqian Village, Sha County, Fujian Province, FSC; Duishan Village, Yongtai County, Fujian Province, FYD; Yangmeiling Forest Park, Xiapu County, Fujian Province, FXY; Zuling Temple, Chongzhou County, Sicuan Province, SCZ; Guimao Mountain, Laifeng County, Hubei Province, HLG; Longli County, Qiangnan County, Guizhou Province, GQL; Jingdong Yi Autonomous County, Pu'er City, Yunnan Province, YPJ; Dapan Forest Farm, Pan'an County, Zhejiang Province, ZPD)

Species	Offspring	FJG	FSC	FYD	FXY	SCZ	HLG	GQL	YPS	ZPD
C. illiberisi	1-3			0.32						
C. nigrantennata	1-5	3.79	1.39	1.29		2.44	1.85			5.78
C. flavimaculata	1-5									0.32
D. inconspicuoides	1		0.55							
B. zebina	1-11	3.79	5.54	2.89				3.33		
M. tepens	1								1.54	
S. gracilior	4-8	1.89	8.31	3.38	4.27		0.31			3.69
S. antelope	3-8	2.41								

Biology of dominant species

K. dendrolimi had parasitism rates of 3.60% during the pupal stage with various elevation distributions (462-901 m). The sex ratio (female : male) was 1 : 0.25, it had the female and male longevity within 11 d and 10 d, respectively (Table 4). Further findings showed that

multiparasitism frequently and naturally occurs between *K. dendrolimi* and *T. depressa* and between *K. dendrolimi* and *D. yunnanensis*. Consequently, *K. dendrolimi* was identified as the important pupal parasitoid species, based on its parasitism rates (0.79-11.59%) in Hymenoptera species and offspring (26–58/pupa), which might lead to a synergistic effect on the suppression of the large pupae of *D. houi* and be a promising species for mass release to suppress caterpillars in *C. japonica* forests.

Table 4. Biology of high parasitism rates parasitoid species.										
Species	Total parasitism rates (%)	Order	A.S.L. (m)	Offspring	Ratio female : male	Longevity (d)				
K. dendrolimi	3.19	Hymenoptera	462-901	26-58	1 : 0.25	8-16				
S. gracilior	3.59	Diptera	578-915	1~14	1 : 0.67	8-12				

Morphology of immature stages

Egg clavate, light yellow, length 0.8-1.0 mm, one end is round and the other is thin and transparent. Early-instar larvae length is 1.8-5.0 mm, tawny, the whole body is covered with a transparent membrane, appears like a spindle with pointed ends. Late-instar larvae length is 6.1-8.5 mm, the body is yellowish-white, blunt round head and the tail is thin. Free pupa, with 5.5-8.0 mm length. Initial pupa stages with white, later brown (Fig. 4) and black before emergence.




Figure 4. doi

K. dendrolimi. a egg; b late-instar larva; c pupa.

Morphology of adults

The length of females is 6.8-7.2 mm, the length of males is 4.2-5.7 mm. Antennae almost blackish, scapus and anelli kermesinus, tegula dark brown, forewings faintly smoky with

brown patch, hind tarsus dark brown, scapus almost reaching middle ocelli, the length is equal to the 1-4 funiculur segments. OOL: POL = 9:28. Blunt triangle occiput, pits on pronotum were narrower than on mesoscutum and scutellum, frenal length greater than width, back end sleek without concave edge, forewings submarginal vein 1.5 times as long as marginal, stigmal vein stubby, coxa-3 dorsal lateral base with tuberculate protuberances, hind femur length about 1.5 times the width, first gastral tergite about 2/5 the length of the cercus. The ovipositor 2 mm in length (Fig. 5).




Figure 5. doi

K. dendrolimi, female. **a** whole body; **b** head, **c** forewing; **d** hind leg, **e** cercus and ovipositor; **f** head and mesosoma in dorsal view.

Discussion

In previous research, 22 different native parasitoid species from 16 genera and 11 families within *D. houi* were identified, containing seven parasitoid species that emerged from eggs: *Mesopolobus tabatae* Ishii, *M. albitarsis*, *A. gastropachae*, *Ooencyrtus kuwanae* Howard, *Telenomus dendrolimi* Matsumura, *T. dendrolimusi* Chu and *M. subfumatus* (Ratzeburg); nine species of parasitoid species emerged from the pupae of *D. houi*, including *K. dendrolimi*, *K. longiscutellaris* Qian and He, *Brachymeria Secundaria* Rushika, *B. lasus*, *Monodontomerus minor* Ratz, *D. yunnanensis*, *T. depressa*, *Coccygomimus laothoe* Cameron and *X. konowi*. Here, we identified five species of parasitoid species, of which a new parasitoid species was discovered and identified compared with previous studies: *Habronyx pyretorum* (Lin et al. 2017). Seven different native parasitoid flies from four genera and two families within *D. houi* were identified, these being *C. rasella*, *C. illiberisi*, *C. nigrantennata*, *D. inconspicuoides*, *B. zebina*, *S. gracilior* and *S. antilope*. They parasitised *D. houi* larvae and emerged in its pupal stage. We identified eight species of

parasitoid flies from five genera and two families, of which *Carcelia flavimaculata* and *Mikia tepens* were new parasitoid flies recorded for *D. houi* (Liang et al. 2018).

There are four species of parasitoid natural enemies distributed only in China, Habronyx pyretorum. Kriechbaumerella dendrolimi, Dibrachys yunnanensis and Carcelia nigrantennata mainly distributed in south China. Carcelia illiberisi and Carcelia flavimaculata have a naturally broad distribution in a large latitude crossing (Tong and Ni 1986, Zhao and Liang 2002, Huang 2003a, Huang 2003b). The following seven species of parasitic wasps and parasitoid flies are found in other countries besides China. Xanthopimpla konowi is distributed in Japan, India, Myanmar, Vietnam, Thailand, Malaysia and Indonesia (Huang 2003a). Theronia depressa has been recorded in south China as well as in the Philippines (Lin et al. 2017). Drino inconspicuoides is distributed in Japan and Melanesia; Blepharipa zebina in addition to 29 provinces in China, with distribution in Russia, South Korea, India, Nepal, Myanmar, Thailand and Sri Lanka. Mikia tepens was a commonly distributed species in Russia, Japan, Kazakhstan, India, Bhutan, Nepal, Bangladesh, Vietnam and Malaysia (Zhang 2016). Sarcophaga gracilior was distributed in south China and Nepal, while Sarrorohdene antelope is distributed abroad in Russia, Korea, Japan and northern Oceania (Fan 1992).

Further findings showed that multiparasitism frequently and naturally occurs between K. dendrolimi and T. depressa, between K. dendrolimi and D. yunnanensis and between parasitoid flies Carcelia nigrantennata, Blepharipa zebina and Sarcophaga gracilior. The results showed that multiple natural enemies could attack the same large host at the same time, which might lead to a synergistic effect on the suppression of the large pupae of D. houi and be a promising species for mass release to suppress caterpillars in C. japonica forests. Obviously, multiple natural enemies co-exist in the pupae of D. houi, killing host pests through feeding, which has a combined control effect on the natural population. However, this phenomenon is contrary to the law of species competition, so it is considered as a strange and interesting phenomenon (Hackett-Jones et al. 2008). Due to the large size gap between natural enemies and hosts, a single parasitoid species cannot overcome the defence of hosts' immune systems and successfully inhibit host development and multiple natural enemies are required to participate at the same time. Therefore, polyparasitism or multiparasitism may have more potential for pest control (Yang et al. 2018). It is worthy of further study to provide reference for the protection and rational utilisation of natural enemies in the future.

Previous studies revealed that *K. dendrolimi* was originally recorded attacking large moths, such as *D. punctatus*, *D. kikuchii* and *D. houi*, while *A. pernyi*, *Philosamia cynthia* Walker and Felder, *Lebeda nobilis* Walker, *E. pyretorum* and *Trabala vishnou* Lefebure are factitious hosts (Tong and Ni 1986). Unfortunately, little was known about the interaction between these host pests and parasitoid *K. dendrolimi*, including the mass rearing procedure (Suppl. materials 1, 2). Amongst the host pupae in this paper, *A. pernyi* might be associated with being larger and heavier and having more abundant nutrients within one pupa (King 1987), which is sufficient to simultaneously support hundreds of parasitoid larvae inside them to develop into adults. Additionally, *A. pernyi* pupae are easily and extensively accessible from the north of China at low cost for mass rearing of *K.*

dendrolimi. A high ratio of female parasitic wasps may increase the outcome of offspring in the next generation, which is beneficial to the expansion of parasitoid population (Uckan and Gulel 2002).

The average annual temperature of *K. dendrolimi* collected in Guizhou Province was 15.3°C; therefore, *K. dendrolimi* was able to adapt to lower temperatures. The laboratory rearing data could predict its potential distribution and evaluate its pest control efficiency in the forest. In addition, *K. dendrolimi* were better reared under 24°C-30°C, which could be used to optimise and regulate rearing conditions and change their development process according to practical need. All results will be conducive to mass rearing and release in the future (Pereira et al. 2011, Bao et al. 2021).

As a native parasitoid species, *K. dendrolimi* has stronger adaptability to local stress factors than imported species and it has a high emergence rate from wild populations of *D. houi* with strong fertility and it specially attacks most Lasiocampidae pests. Therefore, this parasitoid species will be a potentially promising biological control agent for control of pine caterpillars in China. Using natural enemies to control *D. houi* has some advantages, such as stronger specificity, better environmental protection (Gurr et al. 2011) and *K. dendrolimi* can be industrialised to become an economic control agent by providing sufficient supply of alternative hosts. For releasing purpose, the population needs to be increased by mass rearing prior to the outbreak of *D. houi* and transported artificially before jump-like releasing or inundant releasing in the field (Rossi Stacconi et al. 2018).

Acknowledgements

All parasitoid flies confirmed by Prof. Chuntian Zhang, Shenyang Normal University, Shenyang, CN); *Kriechbaumerella dendrolimi* (Sheng et Zhong) confirmed by Prof. Changming Liu (Fujian Agriculture and Forestry University, Fuzhou, China), three species of Ichneumonidae confirmed by Dr. Tao Li (National Forestry and Grassland Administration, Shenyang, China) and *Dibrachys yunnanensis* (Yang) confirmed by Dr. Qin Li, (Xinjiang University, Urumqi, CN).

All authors thank Eric B. Jang, from USDA-ARS, Daniel K. Inouye US Pacific Basin Agricultural Research Center, (Hilo, HI, USA), who provided linguistic editing for this manuscript, we thank Yuxuan Kuang and Tian Gan for picture editing of the manuscript and Jianhui Lin for representative sites map drawings. This research was funded by the National Natural Science Fund of China (No. 31870641), Science and Technology Department of Fujian Province-China (No. 2021N0002) and the Forestry Science and Technology Programs of Fuzhou City (No. 2021FZLY012 and 2022FZLY02).

References

 Bao KX, Luo LP, Wang XY, Zhang YL, Wei K, Zhang YA, Yang ZQ (2021) Method for evaluating the comprehensive benefits of biological control of insect pests. Chinese

- Journal of Biological Control 37 (1): 38-51. [In Chinese]. https://doi.org/10.16409/j.cnki.2095-039x.2021.01.024
- Caniço A, Mexia A, Santos L (2020) First report of native parasitoids of fall armyworm Spodoptera frugiperda Smith (Lepidoptera: Noctuidae) in Mozambique. Insects 11 (9): 615. https://doi.org/10.3390/insects11090615
- Fan ZD (1992) Key to the common flies of China (second edition). Science Press, Beijing, 656-690 pp. [In Chinese].
- Gurr G, Read DY, Catindig J, Cheng J, Liu J, Lan LP, Heong KL (2011) Parasitoids of the rice leaffolder *Cnaphalocrocis medinalis* and prospects for enhancing biological control with nectar plants. Agricultural and Forest Entomology 14 (1): 1-12. https://doi.org/10.1111/j.1461-9563.2011.00550.x
- Hackett-Jones E, Cobbold C, White A (2008) Coexistence of multiple parasitoids on a single host due to differences in parasitoid phenology. Theoretical Ecology 2 (1): 19-31. https://doi.org/10.1007/s12080-008-0025-1
- He X, Zou XM, Shang HY, Yuan SB, He HG (2018) The occurrence regularity and biocontrol research of *Dendrolimus houi* Lajonquiere in cypress forest of Guang' an. Journal of China West Normal University (Natural Sciences) 39 (2): 132-136. [In Chinese]. https://doi.org/10.16246/j.issn.1673-5072.2018.02.004
- Holthouse M, Schumm Z, Talamas E, Spears L, Alston D (2020) Surveys in northern
 Utah for egg parasitoids of *Halyomorpha halys* (Stål) (Hemiptera: Pentatomidae) detect *Trissolcus japonicus* (Ashmead) (Hymenoptera: Scelionidae). Biodiversity Data Journal
 8: e53363. https://doi.org/10.3897/bdj.8.e53363
- Huang BK (2003a) Fauna of insects in Fujian province of China. 7. Fujian Science and Technology Publishing House, Fuzhou, 258-259 pp. [In Chinese].
- Huang BK (2003b) Fauna of insects in Fujian province of China. 8. Fujian Science and Technology Publishing House, Fuzhou, 464-477 pp. [In Chinese].
- Jiao T, Yao Q, Hui X (2017) Review of *Dibrachys* Förster from China (Hymenoptera, Chalcidoidea, Pteromalidae). ZooKeys 656: 123-149. https://doi.org/10.3897/zookeys.709.20780
- King BH (1987) Offspring sex ratios in parasitoid wasps. The Quarterly Review of Biology 62 (4): 367-396. https://doi.org/10.1086/415618
- Kinyanjui G, Khamis FM, Ombura FLO, Kenya EU, Ekesi S, Mohamed SA (2021)
 Distribution, abundance and natural enemies of the invasive tomato leafminer, *Tuta absoluta* (Meyrick) in Kenya. Bulletin of Entomological Research 111 (6): 658-673.

 https://doi.org/10.1017/s0007485321000304
- Kong XB, Zhang Z, Zhao CH, Wang HB (2007) Female sex pheromone of the Yunnan pine caterpillar moth *Dendrolimus Houi*: First (E,Z)-isomers in pheromone components of *Dendrolimus* spp. Journal of Chemical Ecology 33 (7): 1316-1327. https://doi.org/10.1007/s10886-007-9313-2
- Liang GH, Lin HY, Lu CD, Han XH, Hua Y, Huang XJ, Xie ZG, Zhang FP, Zhang CT (2018) Morphology and biology of seven parastic flies of *Dendrolimus houi* in China.
 Plant Protection 44 (6): 177-184. [In Chines]. https://doi.org/10.16688/j.zwbh.2018194
- Lin HY, Fu LQ, Lin JH, Hua Y, Han XH, Zheng JX, He H, Zhang FP, Liang GH (2017)
 Main species of parasitic natural enemy insects within *Dendrolimus houi* (Lajonquiere)
 in the forest of *Cryptomeria fortunei* (Hooibrenk). Chinese Journal of Biological Control
 33 (6): 842-848. [In Chinese]. https://doi.org/10.16409/j.cnki.2095-039x.2017.06.018

- Luo SG, Xu ZW, Zhao RY, Hua BS, Lin SB, et al. (1998) Biological Properties and Control of *Dendrolimus houi*. Journal OF Zhejiang Forest Science and technology 18 (1): 11-15. [In Chinese].
- Pereira F, Zanuncio J, Oliveira H, Grance E, Pastori P, Gava-Oliveira M (2011) Thermal requirements and estimate number of generations of *Palmistichus elaeisis* (Hymenoptera: Eulophidae) in different *Eucalyptus* plantations regions. Brazilian Journal of Biology 71 (2): 431-436. https://doi.org/10.1590/s1519-69842011000300012
- Rossi Stacconi MV, Grassi A, Ioriatti C, Anfora G (2018) Augmentative releases of Trichopria drosophilae for the suppression of early season Drosophila suzukii populations. BioControl 64 (1): 9-19. https://doi.org/10.1007/s10526-018-09914-0
- Tong XW, Ni LX (1986) Biological studies of *Eucepsis* sp. in Hunan province. Chinese
 Journal of Biological Control 2 (4): 165-166. [In Chine'se]. https://doi.org/10.16409/j.cnki.2095-039x.1986.04.008
- Uckan F, Gulel A (2002) Age-related fecundity and sex ratio variation in *Apanteles galleriae* (Hym., Braconidae) and host effect on fecundity and sex ratio of its hyperparasitoid *Dibrachys boarmiae* (Hym., Pteromalidae). Journal of Applied Entomology 126 (10): 534-537. https://doi.org/10.1046/j.1439-0418.2002.00706.x
- Vargas R, Stark J, Banks J, Leblanc L, Manoukis N, Peck S (2013) Spatial dynamics of two oriental fruit fly (Diptera: Tephritidae) parasitoids, *Fopius arisanus* and *Diachasmimorpha longicaudata* (Hymenoptera: Braconidae), in a Guava Orchard in Hawaii. Environmental Entomology 42 (5): 888-901. https://doi.org/10.1603/en12274
- Vargas RI, Leblanc L, Putoa R, Eitam A (2007) Impact of introduction of *Bactrocera dorsalis* (Diptera: Tephritidae) and classical biological control releases of *Fopius arisanus* (Hymenoptera: Braconidae) on economically important fruit flies in French Polynesia. Journal of Economic Entomology 100 (3): 670-679. https://doi.org/10.1603/0022-0493(2007)100[670:ioiobd]2.0.co;2
- Yang C (2015) Occurrence rule of yunnan pine moth in Changning cigui forest region and its control methods. Forest Inventory and Planning 40 (3): 48-50. [In Chinese]. https://doi.org/10.3969/j.issn.1671-3168.2015.03.010
- Yang J, Cai P, Chen J, Zhang H, Wang C, Xiang H, Wu J, Yang Y, Chen J, Ji Q, Song D (2018) Interspecific competition between *Fopius arisanus* and *Psyttalia incisi* (Hymenoptera: Braconidae), parasitoids of *Bactrocera dorsalis* (Diptera: Tephritidae).
 Biological Control 121: 183-189. https://doi.org/10.1016/j.biocontrol.2018.02.003
- Yang ZQ, Yao YX, Cao LM (2015) Chalcidoidea parasitizing forest defoliators (Hymenoptera). Science Press, Beijing. [ISBN 9787030436474]
- Zhang CT (2016) Tachinidae of Northeast China. Science Press, Beijing, 377-382 pp. [In Chinese].
- Zhang LB (2013) Control experiments of two biological pesticides on *Dendrolimus houi* in the forests. Forest Science and Technology 5 (4): 31-33. [In Chinese]. https://doi.org/10.13456/j.cnki.lykt.2013.04.005
- Zhao JM, Liang EY (2002) Review of the Chinese Carcelia Robineau-Desvoidy (Diptera: Tachinidae). Acta Zootaxonomica Sinica 27 (4): 807-848. [In Chinese]. https://doi.org/10.3969/j.issn.1000-0739.2002.04.027

Supplementary materials

Suppl. material 1: The courtship behaviour of Kriechbaumerella dendrolimi doi

Authors: ZhengHao Chen Data type: multimedia Download file (3.23 MB)

Suppl. material 2: Mating behaviour of Kriechbaumerella dendrolimi doi

Authors: Zheng-Hao Chen Data type: multimedia Download file (8.07 MB)